

Trade Sustainability Impact Assessment on the Transatlantic Trade and Investment Partnership (TTIP) between the European Union and the United States of America

Final Inception Report



Trade Sustainability Impact Assessment comprehensive trade and investment agreement between the European Union and the United States of America

Final Inception Report

Official title Trade Sustainability Impact Assessment (Trade SIA) in support of negotiations of

a comprehensive trade and investment agreement between the European Union

and the United States of America [Trade/2013/E1/E03]

Client European Commission - DG TRADE

Rotterdam, 28 April 2014

This report was commissioned and financed by the European Commission. The views expressed herein are those of the Contractor, and do not represent an official view of the Commission.

About Ecorys

At Ecorys we aim to deliver real benefit to society through the work we do. We offer research, consultancy and project management, specialising in economic, social and spatial development. Focusing on complex market, policy and management issues we provide our clients in the public, private and not-for-profit sectors worldwide with a unique perspective and high-value solutions. Ecorys' remarkable history spans more than 80 years. Our expertise covers economy and competitiveness; regions, cities and real estate; energy and water; transport and mobility; social policy, education, health and governance. We value our independence, integrity and partnerships. Our staff are dedicated experts from academia and consultancy, who share best practices both within our company and with our partners internationally.

Ecorys Netherlands has an active CSR policy and is ISO14001 certified (the international standard for environmental management systems). Our sustainability goals translate into our company policy and practical measures for people, planet and profit, such as using a 100% green electricity tariff, purchasing carbon offsets for all our flights, incentivising staff to use public transport and printing on FSC or PEFC certified paper. Our actions have reduced our carbon footprint by an estimated 80% since 2007.

ECORYS Nederland BV Watermanweg 44 3067 GG Rotterdam

P.O. Box 4175 3006 AD Rotterdam The Netherlands

T +31 (0)10 453 88 00 F +31 (0)10 453 07 68 E netherlands@ecorys.com Registration no. 24316726

W www.ecorys.nl

Table of contents

Pre	eface	7
1	Background and introduction	9
	1.1 Background1.2 Results on impact assessment studies so far	9 12
2	General approach and conceptual framework	17
3	Specific approach to the overall analyses (Phase 1)	23
	3.1 Economic analysis	23
	3.2 Social analysis	24
	3.3 Environmental analysis	32
4	Specific approach to the sector analyses (Phase 2)	43
	4.1 Overall approach to the sector analyses	43
	4.2 Sector selection	45
	4.3 Approach to the sector analyses	53
5	Consultation plan and stakeholders	67
	5.1 Consultation plan	67
	5.2 Relevant stakeholders	68
	5.3 Consultation activities conducted to date	69
	5.4 Activities and tools in development	72
	5.5 Small and medium sized enterprises (SMEs)	73
6	Planning and deliverables	77
	6.1 Planning	77
	6.2 Expected content for the future deliverables	77
Lis	st of references	79
An	nex A: List of identified stakeholders	80
An	nex B: Additional tables and figures	89
An	nex C: Input from civil society	95

Preface

The European Commission (DG Trade) awarded a contract to Ecorys, signed in December 2013, to conduct a trade sustainability impact assessment (Trade SIA) in support of the negotiations on a comprehensive trade and investment agreement between the EU and the USA. This is the final inception report for the Trade SIA of this agreement.

Ecorys is aware of the important role of this study for the negotiation process as it will provide direct inputs for the negotiators as well as recommendations for policy makers implementing the agreement. The negotiations have started in July 2013 and have concluded the fourth negotiating round on March 15th. Ecorys closely consults with the EC on the planning and scope of this study to ensure optimal input into the process.

This inception report is based on the terms of reference, the Ecorys proposal that was submitted to DG Trade, the subsequent discussions with the Steering Committee during and after the kick-off meeting, during and after the inception report meeting and on feedback received from stakeholders.

This inception report summarises the most important methodological components of our study and highlights some of the main issues that will warrant further attention and focus during the implementation of the study – both in terms of content and in terms of organisation and planning of the project.

The Ecorys Team 28 April 2014

This report was commissioned and financed by the European Commission. The views expressed herein are those of the Contractor, and do not represent an official view of the Commission.

1 Background and introduction

1.1 Background

Depth of the economic relationship and developments in trade and investment relationship between EU-US

The EU and US are the two most integrated economies in the world. This is through imports and exports of goods trade – since they are very integrated – but also through services trade, investments and strong commercial presence in each other's economies. Hamilton & Quinlan give a short summary of these main economic elements in their annual publications on the EU-US economic relationship. Clearly from the work of these authors, services stand as the sleeping giant of the Transatlantic market place (Hamilton & Quinlan, 2012). We choose not to repeat these statistics but to refer to this research done and add some more general points:

- The longstanding relationship provides opportunities but also poses challenges for EU-US trade and investment relations.
- The EU and the US are each other's main trading partners in goods and services and account for the largest bilateral trade relationship in the world.
- The transatlantic economies are among the freest in the world, but certainly not absolutely free.
- There is still significant scope for further trade and investment liberalisation through reductions in non-tariff measures since tariffs are already quite low between the countries.
- The EU and US realise the need for stronger transatlantic cooperation in light of increased competition from Asia, but that means significant alignment in non-tariff measures and regulatory convergence is needed.
- The approach chosen to look at aligning non-tariff measures needs to be chosen with care so
 as not to lower standards, and to avoid treating differences in regulatory systems as simple
 trade barriers. This matters particularly with regard to consumer interests on product safety, and
 social and environmental standards.
- Although rapidly rising economies have gained much attention, the US and EU remain the heart of the global economy.
- In terms of structure, the two economies are broadly similar. The secondary sectors account for
 most trade, constituting about a quarter of output. Both the EU and the US are service
 economies, with the service sectors accounting for roughly 70 percent of all output. Together
 the two countries together account for almost half of the world trade making the two countries
 strong competitors on the global market.
- Concerns for the environment worldwide may have an impact on the EU US trade and investment relationship.
- Social standards diverge relatively less between the EU-US when compared to third countries like Colombia, Peru, or the Eastern Neighbourhood countries and are more in line with – for example - the EU and Canada. Nonetheless, these are important to study and will be part of the analysis.
- In light of the TTIP negotiations this special position of Turkey needs to be recognised and kept in mind. Turkey has a Customs Union with the EU since 1996 which is the final step of Ankara Agreement Establishing an Association between Turkey and the EEC signed in 1963 and the Additional Protocol on tariff elimination schedule dated 1973. In 2009, the US and Turkey established the Framework for Strategic Economic and Commercial Cooperation (FSECC). On May 2013, with the ultimate objective of continuing to deepen economic relations and liberalize trade, Turkey and the US established the High Level Committee (HLC) with a special reference to the TTIP impacts on Turkey due to its Customs Union with the EU.



Major milestones in the (regulatory) relationship between EU-US

The EU and US have a long-standing history of cooperation. To do justice to this long history and show respect for the many initiatives, we here sum up the main steps in bullet form as part of the EU-US context that has led us to where we are now: after the fourth negotiating round of TTIP.

- The EU and US regularly discuss the transatlantic relation via EU-US Summits (to address
 economic cooperation and market integration at the highest political levels, to prevent disruptive
 and costly disputes and stimulate trade and investment flows by reducing both at-the-border
 and behind-the-border costs).
- In 1990, the Transatlantic Declaration came about as a result regular EU-US summits.
- In 1995, the New Transatlantic Agenda (NTA), the platform to work together to achieve the expansion of world trade and foster closer economic EU-US relations started.
- It also set up: the TABD (Transatlantic Business Dialogue), the TALD (Transatlantic Labour Dialogue which was suspended in 2000 citing the failure of the US Government to supply its share of funding), TAED (Transatlantic Environmental Dialogue) and the TACD (TransAtlantic Consumer Dialogue).
- In 1998, the Transatlantic Economic Partnership (TEP) came into force.
- In 1999 the Transatlantic Legislators' Dialogue (TLD) was established by the European Parliament and the US Congress to support and intensify the level of political discourse between American and European lawmakers.
- In 2002, agreements on Guidelines for Regulatory Cooperation and Transparency to encourage
 EU and US agencies to consult with each other on a voluntary basis were established.
- 2004 saw the design of a Roadmap for EU-US regulatory Cooperation and Transparency
- The May 2005 communication emphasised "A Stronger EU-US Partnership and a More Open Market for the 21st Century". From it, the EC identified regulatory co-operation as a prime objective of transatlantic co-operation.
- Following from the two initiatives before, in 2005, the High-Level Regulatory Co-operation
 Forum was set up to develop a joint regulatory work plan and the political leaders agreed to
 move forward in the fields of investment, public procurement, services and improvements in
 mutual recognition of professional qualifications.
- In 2005 Transatlantic Intellectual Property Rights (IPR) Working Group (previously known as the US-EU IPR Working Group) was established (It coordinates in three main areas under the US-EU IPR Action Strategy: engagement on IPR issues in third countries, customs cooperation, and public-private partnerships.
- In 2007 EU-US Summit launched the Transatlantic Economic Framework and the Transatlantic Economic Council (TEC) to help further strengthen EU-US economic integration.
- On the Annual EU-US Summit in 2009 an EU-US Energy Council was agreed to be established.
- In December 2011, the EU-US Summit announced the creation of the 'High Level Working Group for Jobs and Growth' to look into the possibility of an EU-US Free Trade Agreement.
- In December 2012 European-American Business Council and TransAtlantic Business Dialogue decided to merge to form the Transatlantic Business Council from 1 January 2013 onwards.
- February 2013 The European Union and the United States following a positive report by the HLWG on Jobs and Growth, announced their intention to conclude a free trade agreement (FTA) which would encompass both sides of the Atlantic.
- In July 2013 the first round of negotiations took place in Washington DC and in October 2013 the second round of negotiations is planned.

Differences in EU-US regulatory systems and the challenge of covering standards and regulations

It needs to be recognised that the EU and US regulatory systems are complex with many stakeholders involved, and that the regulatory systems are different from each other. In the US, US Congress has an important role to play in regulatory issues, through the committees of jurisdiction.

The regulatory agencies in the US are independent but are overseen by the executive. The complex US picture is further complicated by the fact that in various policy fields, US States have the power to introduce laws and regulations separate from the federal level. In the EU regulatory system, primary legislation is with the Council and European Parliament, while comitology and delegated acts lie with the European Commission. The EC has the negotiating mandate, given by the Council, but the EP as well as the Council can approve or reject the final deal altogether t. The EU member states and the EP are informed in detail about the negotiations and have access to negotiation documents.

The multiple layers of complexity, from standards to regulations to conformity assessments create another challenge to addressing the regulatory divergences that exist between the EU and US. Many efforts have been made in the past – either at the technical level or at the highest political level – to achieve more convergence with limited success. The dilemma lies therein that conformity assessments can be technically aligned but would still be based on different underlying goals policies aim to achieve. So any 'shock' to the regulatory system brought about by developments in national societies would create the potential for new regulatory divergences.

TTIP - a new style trade agreement

TTIP is a 'new style' trade agreement that contains an important element of 'regulatory cooperation' that goes beyond what has been included in more standard trade agreements before – with the possible exception of the EU-Canada Comprehensive Trade Agreement (CETA) where regulatory cooperation is included (Krstic, 2012). The inclusion of regulatory cooperation has several important implications. Some implications are the following:

- Because of the component of regulatory compatibility TTIP could lead to different economic
 outcomes than the traditional trade agreements. Contrary to tariff-driven trade agreements
 where those 'inside' the FTA gain and those 'outside' lose, regulatory compatibility could also
 lead to cost gains for firms in third countries who could thus benefit.
- Because of the component of regulatory compatibility, the EU and US political systems are
 engaged at a much more fundamental level than before. For example, in the US the House
 Ways & Means and Senate Finance Committee are committees of jurisdiction on trade policy –
 but TTIP goes beyond that if regulatory cooperation in for example financial services,
 energy, food safety or other areas are also discussed. This would involve many more House
 and Senate committees as well as a vast array of independent regulatory agencies.
- Because of the component of regulatory compatibility, the expected societal impact of TTIP –
 apart from its sheer size as already explained above could be much greater than the impact of
 a traditional trade agreement. This warrants an in-depth study of potential societal impacts of
 TTIP.
- Because of the component of regulatory compatibility, focus on the details of what is discussed
 is important. The regulatory effect of TTIP depends on what is actually agreed. This is different
 from tariff reductions that are transparent and uni-dimensional, where given the production
 structure of the economy effects can be investigated more easily. Non-tariff measures are
 multi-dimensional (regulations, certification, conformity assessments) and much more difficult to
 analyse.

Civil society and TTIP

Civil society organisations play a very important role in voicing concerns of their constituents in particular and EU citizens in general. And as such, civil society will be involved and informed as

Krstic, Stanko (2012), "Regulatory Cooperation to Remove Non-Tariff Barriers to Trade in Products: Key Challenges and Opp[ortunities for the Canada-EU Comprehensive Trade Agreement (CETA), Legal Issues of Economic Integration, Vol. 39, No. 1, pp. 3-28, 2012.

much as possible throughout the unfolding of the TTIP negotiations. In light of the last two issues mentioned above with regard to the regulatory cooperation element that is part of the TTIP negotiations, information dissemination, discussions based on arguments and facts and transparency are crucial elements that need to be addressed.

Over the last months, we have seen a strong increase in activity from civil society organisations regarding TTIP. This is a development that we welcome, and that we as Ecorys want to further facilitate through this Trade Sustainability Impact Assessment (Trade SIA) on TTIP. Since the start of the study, we have started to receive inputs from various stakeholders, have been invited for workshops and seminars and invite stakeholders to provide us with their inputs, concerns, and views on TTIP. A 'stakeholder' for Ecorys is any person who or any organisation that has a view on TTIP. We see debates and get views on food safety standards, GMOs, ISDS, overexploitation of natural resources, TTIP effect on CO2 emissions, etc. These are all important issues that deserve to be debated and see views of society reach the negotiators – it is that platform that Ecorys wants to provide through this Trade SIA.

1.2 Results on impact assessment studies so far

As mentioned in the previous section, the negotiations on the comprehensive trade and investment agreement currently taking place between the EU and the USA (TTIP) are a result of long and preparatory dialogues and cooperation. As the comprehensive cooperation between the EU and the US became more and more concrete over time, the need for independent studies examining the impact of such increased cooperation became more pressing. The discussions on increased cooperation between the EU and the US have often been backed with reports and statements from negotiating parties, but after the launch of the Transatlantic Economic Council (TEC) and the Transatlantic Economic Framework the European Commission started commissioning more independent studies that would simulate the potential impact of the increased cooperation. Since that time, a number of studies on the overall expected impacts from increased EU US cooperation in trade and investment have been published. These studies have mostly focused on impacts at macroeconomic level and were based on the best possible assumptions of the foreseen cooperation between the EU and the US at the time. Still, the scenarios studied and the economic modelling assumptions taken varied and, as a result, different estimations on the likely impacts of an EU US trade and investment agreement differ. Moreover, the debate on TTIP has been further fuelled by some studies that estimate the impact of an EU-US agreement on Member State level. Examples are the contributions from Francois & Pindyuk (2011) for Austria, the Kommers-Kollegium for Sweden (2012), CEsifo for Germany (2013) and Ecorys for the Netherlands (2012). Some of them also report effects for the EU as a whole and the findings will be used - where relevant - for this Trade SIA.

Firstly, before the European Commission enters into official negotiations with any trading partner, they are obliged to conduct a Commission staff Impact Assessment. For the negotiations on the TTIP, this impact assessment was conducted in 2013 (EC, 2013). The assessment is conducted based on the EC's general impact assessment guidelines and bases its main impact assessment results on the CEPR (2013) study (see next paragraph). The impact assessment specifically focused on the motor vehicles, insurance and electronic equipment industries and evaluated the expected impacts in those sectors in more detail. According to the CEPR (2013) study, the motor vehicles and insurance industries in the EU are expected to expand, whereas the electronic equipment industry was expected to decline (see also results in Section 4.2).

Table 1.1 summarises the main impacts on macroeconomic level for the most commonly included indicators, both for the EU and for the US from a selected number of studies. This table of results will be extended throughout the Trade SIA and the findings from these studies will be used in the assessment where relevant. This table is however not exhaustive and the overall economic impact assessment will be based on other existing materials as well. The results in the table are a simplified representation of the wealth of information and results included in each of the studies, but the overall impact on GDP or national income can be used to understand the differences in the models and assumptions. The numbers presented in the table represent the most ambitious scenarios taken in each study, but the results for all scenarios (even the most modest ones) are all positive for both the EU and the US. The studies differ in terms of the expected effects on third countries, where the Bertelsmann Stiftung (2013) finds relatively strong negative effects on third countries and the CEPR (2013) estimates mostly positive effects from a TTIP on third country markets. Rather than discussing which result is more likely to occur, we note - as stated above that the benefits for third country markets critically depend on whether third-country spill-overs are expected and on the stringency of potential Rules of Origin applied in the agreement and the effects of standard setting in the regulatory component of the agreement. A common EU-US standard could become a de facto world standard.

The results on the EU and the US differ between the studies mostly due to differences in assumed liberalisation scenarios, as well as differences in the economic modelling techniques. Even though all studies apply Computable General Equilibrium (CGE) models of some sort, the different specifications and data sources used trigger different outcomes. All studies also recognise that in the most ambitious scenario, most of the tariffs applied on bilateral trade could be removed and that most of the gains in economic growth from the agreement stem from aligning NTBs (roughly speaking 80 percent due to NTM alignment and 20% due to tariff reduction).

Since these and other valuable contributions have already been made and are used by policy makers and the public, it is the aim of this Trade SIA to take the results from these studies as a basis and go beyond them by expanding on the expected social, environmental and human rights effects as well as providing more detail on the expected sectoral level impacts. The main – but not only – source for our quantitative analysis will be the CEPR (2013) report, in line with the Terms of Reference. Though also this study uses a model that is an abstract of reality, having compared this work with others, this work is by far the most comprehensive and globally comparable study done on TTIP so far. We find the following elements of particular importance:

- The study uses one of the most tested and (academically and empirically) challenged CGE models for trade policy modelling (Francois, Van Meijl & Van Tongeren, 2005) – a model that has been upgraded following the use in various earlier TSIA work;
- The study uses the most comprehensive global dataset available with data for over 160
 countries and 58 sectors therein no other dataset has this reach or coverage, allowing us to
 really look at the global implications of TTIP as well as allow for intersectoral links within and
 between economies;
- The study covers third countries in its approach which is important for this analysis and also
 includes modelling the regulatory impact for third countries;
- The study allows for intermediate goods sectors and interlinkages without invoking micro-level scale economies that could lead to overestimation of the potential results;
- The study has included the element of regulatory compatibility in its scenarios.

Table 1.1. Overview of key contributions to overall economic results of TTIP

Organisation	Title	Year	Country	Scope of the study	GDP effect (%) or National income effect (%)	GDP effect (€) or National income effect (billion euro)		Import effect (%)	GDP effect (%) or National income effect (%)	GDP effect (€) or National income effect (billion euro)	Export effect (%)	Import effect (%)
Centre for Economic Policy Research	Reducing Transatlantic Barriers to Trade and Investment, An Economic Assessment	2013	EU, US, East Europe, Mediterranean, China, India, ASEAN, MERCOSUR, low income, Rest of World	Tariffs and non- tariff barriers.	0.48	119.2	5.91	5.11	0.39	94.9	4.75	8.02
Bertelsmann Stiftung	Transatlantic Trade and Investment Partnership (TTIP) Who benefits from a free deal?	2013	Germany, EU27, US, Canada, rest of the world	Tariffs and non- tariff barriers.	4.95				13.4			
ECORYS Nederland BV	Non-Tariff Measures in EU-US Trade and Investment – An Economic Analysis	2009	EU, US	Non-tariff barriers.	0.72	121.5	2.07	2.00	0.28	40.8	6.06	3.93
ECORYS Nederland BV	The impact of FTAs in the OECD. The impact of an	2009	Simulating multiple FTAs	Tariffs and non-		34.9	1.60	1.60		24.1	5.70	3.70

Organisation	Title	Year	Country	Scope of the study	GDP effect (%) or National income effect (%)	GDP effect (€) or National income effect (billion euro)	Export effect (%)	Import effect (%)	GDP effect (%) or National income effect (%)	GDP effect (€) or National income effect (billion euro)	Export effect (%)	Import effect (%)
	EU-US FTA, EU-Japan FTA and EU- Australia /			tariff barriers.								
	New Zealand FTA											
Swedish National Board of Trade	Potential Effects from an EU-US Free Trade Agreement	2012	EU27, Sweden	Tariffs and non- tariff barriers.	0.22							
CEPII	Transatlantic Trade: Whither Partnership, Which Economic Consequences?	2013	EU27 (Germany, UK, France, Enlargement), US	Tariffs and non- tariff barriers	2.3		2.3	2.2			10.1	7.5
Ifo Institut	Dimensions and Effects of a Transatlantic Free Trade Agreement Between the EU and US	2013	Germany, EU-26 (individually), USA	Tariffs and non- tariff barriers	Only individ	Only individual Member States effects reported			+13.4% (real income)			
Wiener Institut for Internationale Wirtschaftsverg	Modelling the Effects of Free Trade Agreements between the EU and Canada, USA and	2012	Austria	Tariffs and non- tariff barriers	(Only results for Austria reported)			(Only	, results for Au	stria reporte	ed)	
leiche	Moldova/Georgia/Armenia on the Austrian Economy: Model Simulations for				(City			.,	(3/11)	, , , , , , , , , , , , , , , , , , ,	- Sport	,

Organisation	Title	Year	Country	Scope of the study	GDP effect (%) or National income effect (%)	GDP effect (€) <i>or</i> National income effect (billion euro)	Export effect (%)	Import effect (%)	GDP effect (%) or National income effect (%)	GDP effect (€) or National income effect (billion euro)		Import effect (%)
Centre for Economic Policy Research	Estimating the Economic Impact on the UK of a Transatlantic Trade and Investment Partnership (TTIP) Agreement between the European Union and the United States.	2013	EU27, UK	Tariffs and non- tariff barriers	0.82	114,460 (million pounds)	2.79	2.78	0.35	63,563 (million pounds)	7.45	4.84
Ecorys	Study on "EU-US High Level Working Group"	2012	EU27, NL	Tariffs and non- tariff barriers	0.73	117,413	1.64	1.64	0.28	40,781		

2 General approach and conceptual framework

This chapter provides an introduction to the general approach of Trade Sustainability Impact Assessments (TSIAs) and details the specific overall methodological framework for this particular TSIA in support of the negotiations for a TTIP. Since this TSIA is different from a standard TSIA in some aspects, the general introduction (section 1.2) is kept short, whereas the overall approach to this specific TSIA is elaborated upon in more detail (section 2.2). The detailed approaches to the methodological elements of this TSIA are presented separately in the other chapters of this report.

2.1 General approach to TSIAs

The TSIA of a TTIP is conducted in line with the general guidelines from the EC on Trade SIAs. The overall approach to the implementation of the Trade SIA is divided into three linked phases:

- Overall analysis of the sustainability impacts arising from the implementation of a future TTIP agreement between the EU and the US;
- Sectoral Trade SIA;
- Proposals for policy recommendations and accompanying measures.

The current phase (inception) provides the basis for these three study phases. Our approach is based on the two methodological elements of a Trade SIA described in the ToR and the Trade SIA handbook²; being: 1) economic, environmental and social assessments as such; and 2) stakeholder consultations. The three phases are characterised by both quantitative and qualitative analyses and *throughout* the three phases, we will engage in continuous feedback and consultation with key stakeholders to collect input and to verify results and complement the analysis with their feedback.

Indeed, the key aspect of every TSIA is the interrelatedness of various methodologies to create a comprehensive impact assessment that is based on cutting-edge methodological techniques, as well as tested stakeholder consultation tools. The latter implies continuous interaction with key stakeholders through for example digital media and public meetings in order to: (1) elicit inputs that will facilitate the impact assessment, and (2) disseminate and raise awareness of the TTIP and the TSIA study results among key stakeholders. We thus invite all stakeholders (included in the preliminary stakeholder list provided in Annex A and stakeholders not included in this list yet) to provide feedback on the content of the study at any point in time of the study.

Next to the **inclusion of key stakeholders** in the process, every TSIA includes an analytical component. This concerns assessing the impact of trade policy changes, in this case the Transatlantic Trade and Investment Partnership, not only in **economic** terms, but also in **environmental** and **social** terms. These are the three sustainability pillars that should be included in every TSIA.

The proven Ecorys approach to these standard Trade SIA elements has been tested and improved over time through the implementation of various Trade SIAs in the past, notably for the FTAs between EU-Central America, EU-India, EU-ASEAN, EU-Ukraine, EU-Andean, EU-Georgia and



Available at: http://trade.ec.europa.eu/doclib/docs/2006/march/tradoc 127974.pdf.

Moldova and most recently of the DCFTAs between the EU and Armenia and between the EU and Morocco and Tunisia. Table 2.1 below summarises the different study phases and related deliverables.

Table 2.1 Study phases and reporting

Phase	Deliverable
Phase 0 Inception	Inception Report
Phase 1 Overall analysis	Interim Technical Report
Phase 2 Sectoral analyses	
Phase 3 Policy recommendations and flanking measures	Final report

2.2 Overall approach for the implementation of the study

This particular Trade SIA conducted for the negotiations on a TTIP follows this general Trade SIA methodology and is structured along the dimensions and study phases introduced in the section above. However, in contrast to many of the previous TSIAs commissioned by the European Commission, this Trade SIA does not include an economic modelling exercise at the overall level since the Terms of References indicates that the existing economic analysis, in particular the recent study by the CEPR in 2013 already provides the overall economic impact assessment that is typically conducted in TSIAs. The specific terms of reference to this study particularly refers to the use of the CEPR (2013) as the basis of the overall economic analysis, supplemented – where relevant - by other available economic data. This study thus bases its overall quantitative economic impact results mainly on the CEPR (2013) study (and also uses other available data sources), rather than repeating the entire modelling exercise. Subsequently, however, we will go beyond the quantitative economic results found in the CEPR study and extend the overall analysis with additional social and environmental analyses. In addition more elaborate and focused sectoral analyses will be conducted with a specific emphasis on competitiveness impacts and on SMEs.

Our adapted approach to this special Trade SIA has been schematically presented in Figure 2.1. The overall methodology depicted in the project landscape applies aspects highlighted in the ToR and translates and adapts these into a framework provided in the TSIA Handbook. This Trade SIA fundamentally adheres to the principles of Trade SIAs, with analyses on overall sustainability effects and sectoral sustainability effects, but the difference with a regular Trade SIA is the emphasis on the phases. The current study focuses relatively heavily on the sector analyses as the overall quantitative economic analysis has already been conducted. As a result, we have developed a more extensive methodology to assess the effects of a TTIP on a sectoral level. This analysis is able to map changes in the three sustainability pillars and evaluate how these affect the overall competitive position of the sector (see chapter 3).

Lastly, the emphasis in this Trade SIA also differs with respect to the country focus. In previous Trade SIAs (e.g. in support of trade negotiations with the EU's neighbourhood countries), the most significant effects of the potential trade agreements were expected in the EU's trading partner country. Due to the significant size of the trading partner in the TTIP, the USA, significant effects are also expected to occur in the EU-28. As a result, both the overall and the sectoral analyses focus mostly on predicting in more detail the EU-side effects. The details of the specific elements presented in the project landscape are summarised in the next section and explained in more detail in Chapters 3, 4 and 5.

Figure 2.1 The Project landscape

* Visa waiver analysis not unique to our offer (analysis required by the ToR), but a unique gravity approach offered The context Phase 1 Overall analysis Phase 2 Sectoral analyses Phase 3 Policy recommendations CGE results (e.g. CEPR (2013) and Impact Assessment) CGE extensions Non-CGE extensions **ESSA** 1. Screening and scoping 2. Selection of 8 sectors Environmental Economic Social Sector analysis Baseline scenario Employment effects · Impact on climate Baseline description EU sector Competitiveness Review ILO Core Labour & change Environmen -Assessment of Decent Work impacts · Impact on Economic Social Competitiveness potential effects of Quantitative poverty environmental baseline II Market access issues for the sector the agreement & inequality effects goods and (incl. effects on Effects of visa waiver services Goods Services tariffs NTMs Tariffs Turkey) and on (gravity analysis)* · Impact on NTMs third (developing) Human rights important GHG countries analysis emissions in the III GVC analysis Using CEPR ΕU (2013) and other · Greening the IV Impact assessment available work economy Competitiveness impacts Sustainability impacts Econ Soc. Env. CGE: sector res
 SME analysis
 Tariff analysis Effects on Turkey CGE: sector results Categorisation Visa waiver analysis · Working hypotheses of E3MG model (Gravity) Environmental competitiveness impacts Significant social impacts Qualitativ effects NTM analysis Significant environmental effects Stakeholder issues Stakeholder issues Sustainability impacts Impact on competitiveness Policy recommendations & V Synthesis and policy recommendations Flanking Measures Phase 2 Phase 1 Policy recommendations Trade provisions Accompanying measures Economic Social Environmental Flanking measures Consultations and communication

2.2.1 Methodological analyses for the overall sustainability impact analyses (Phase 1)

As illustrated in Figure 2.1, the overall analysis builds on the (results of the) impact assessment work by, amongst others, CEPR (2013), but extends the impact assessment on environmental and social indicators. The following analyses are part of the overall impact assessment (explained in more detail in Chapter 3):

- 1. Report the CGE effects on Turkey;
- Review the effects on third countries (in particular developing countries) based on the CEPR (2013) modelling results
- 3. Extending the social and economic analysis by using a **unique gravity approach** to analyse the effects of **visa waiver reciprocity** as a means to look at the impact on mobility of people;
- 4. Performing a quantitative social analysis of employment, wages and inequality making use of the CEPR (2013) results;
- 5. Performing an additional social analysis at the EU level to show expected changes in **welfare**, based on aggregated household data;
- Identifying additional relevant social issues with a qualitative analysis of reports and statistics. Specific case studies on the most significant issues likely to be impact by the TTIP (from the broad range of topics included in the Decent Work Agenda, ILO Core Labour Conventions etc.);
- 7. Performing a separate analysis on the effects of TTIP on Human Rights in the EU;
- 8. Analysing the environmental effects of the FTA through quantitative modelling. In combination with the CGE model, the **econometric E3ME model** will be used to calculate effects on CO₂ emissions and air pollution, energy use and other indicators;
- Enriching the environmental analysis through qualitative research. The quantitative
 environmental indicators will be complemented by additional information and a qualitative
 analysis, looking at issues such as biodiversity and harmonisation of regulation.

2.2.2 Methodological approach for the sectoral sustainability impact analyses (Phase 2)

Results of the overall analysis in Phase 1 provide a basis and starting point for the in-depth impact analyses at sector level. In order to select up to eight sectors for the in-depth sectoral sustainability impact assessments (explained in more detail in Chapter 4), we will conduct a screening and scoping exercise. This will be based on an objective framework for selection that we have developed, and which includes **five criteria regarding the importance of a sector in EU US relations** (see Chapter 4). After selection of seven to eight sectors for in-depth analysis, the specific and detailed impacts on environmental, social and economic dimensions will be studied using the **Five- Step Ecorys Sector Sustainability Approach (ESSA)**:

- 1. The first step concerns a baseline description of the selected sector in the EU (including current status, challenges and potential). This includes trade and investment issues;
- 2. Subsequently an inventory of market access issues (tariff and non-tariff barriers) in trade between the EU and the US is conducted;
- 3. In the third step an overview of the sector in **global value chains** is made in order to understand the international inter-linkages between the EU and US sectors;
- 4. In the fourth step, this information is used to provide an impact assessment along the sustainability dimensions and to provide an estimated impact on the change in competitiveness of the EU sector. This will cover both trade and investment issues;
- 5. In the fifth and final step, the trade-offs between different sustainable impacts are highlighted in the **synthesis**, resulting in balanced **policy recommendations**.



2.2.3 Methodological approach for the formulation of policy recommendations and flanking measures (Phase 3)

The aim of the final phase of the study is to provide policy recommendations that enhance the expected positive impacts of the proposed agreement and/or flanking measures that provide solutions to mitigate the expected negative effects of the proposed agreement. Ecorys' methodology for formulating policy recommendations was first applied during the Trade SIA for the FTA between the EU and Ukraine in 2007³ and has continuously updated since. The key elements of this approach are:

- Formulating measures that can be realised either through an economic or legal approach:
 - Type of measures included in the legal approach are:
 - Command and Control measures;
 - · Negligence and liability rules;
 - Enforcement of technical, sanitary or other standards.
 - Types of measures included in the economic approach are:
 - Financial measures;
 - Non-financial measures;
 - Economic incentives to adopt certain technical, sanitary and other standards.

More details on the approach to formulating policy recommendations will be provided in the final report.

2.2.4 Methodological tools for consultations

Regarding consultations, which form a crucial part of the TSIA, we note that we aim to engage with stakeholders throughout the various phases of the study. Our approach and methodology for the consultation process is based on the following key principles and methods and explained in more detail in chapter 5:

- Timely engagement of key stakeholders, ensuring that they are included from the start of the study, creating ownership and support for the study and more broadly the Transatlantic Trade and Investment Partnership;
- 2. Balanced approach, making sure that stakeholders from various sections of society, including marginalised and vulnerable groups are included and their voices heard. Also ensuring the inclusion of government representatives, the European Parliament, international and regional organisations, so as to include complementary and broad knowledge and perspectives into the study;
- Interactivity, making use of media and communication tools that are easily accessible and allow for interactive engagement of stakeholders ensuring that dialogue becomes a truly reciprocal, two-way process;
- Direct, face to face interaction with key stakeholders and experts, e.g. through interviews, workshops and public meetings;
- Optimal use of existing networks and forums to expand reach of the study and disseminate its results widely.



22

Available at: http://trade.ec.europa.eu/doclib/docs/2008/january/tradoc_137597.pdf.

3 Specific approach to the overall analyses (Phase 1)

In this Chapter, we outline the methodological approach of the Trade SIA for TTIP for the overall analyses on the three sustainability dimensions - economic, social (including human rights) and environmental. As part of the overall analysis, we will study the impacts of the possible agreement at the aggregate, i.e. the macroeconomic level and sometimes delve into more detailed issues where relevant. The details of the specific approach for each of the sustainability dimensions are outlined below.

3.1 Economic analysis

As explained no CGE modelling exercise will be included in the study as it will draw on the results of such an exercise carried out by the CEPR and others recently. Instead, the results of this work will be used in the additional social, environmental and sectoral analyses. For a description of the results of the CEPR (2013) work, we refer to the discussion included in the CEPR (2013) study itself.

The interim and final report will include a concise review of the overall economic effects based on available literature, such as the CEPR (2013) report. In this review, the effects on third countries (in particular developing countries) as estimated in the CEPR (2013) report will be included. We have also foreseen two extensions to the overall economic analysis in the context of this Trade SIA:

- We will report specific effects of the TTIP on Turkey;
- Establishing the impact of relaxing visa conditions between the EU and the US, which is a
 possible outcome of the negotiations.

3.1.1 Reporting effects of the TTIP on Turkey

As Turkey is in a customs union with the EU, there is particular interest to study the effects of TTIP for Turkey in more detail (as also detailed in the ToR). To allow comparability with the European Commission Impact Assessment Report, we will use modelling results that are based on the CEPR (2013) study to study the impact of TTIP on Turkey. We will thus report on the impact of Turkey using results based on the CEPR (2013) work and using the economic indicators that are included in that impact assessment.

3.1.2 Visa waiver analysis

Visa requirements create a barrier for migration (short and long term). Requirements can be at two levels: general requirements for settlement and requirements for short term trips (i.e. up to 90 days). We will provide a quantitative estimation of lower entrance requirements (i.e. lower barriers) in general on migration flows. We then try to identify the possible effects of lower barriers with respect to short term movement of people (e.g. visa waiver) within that total effect. An increase in the movement of people between two countries, especially if this concerns non-recreational movement, in turn is expected to increase trade flows.

In theory, trade flows, FDI, and high skilled migration (expatriate workers or 'expats') flows are all simultaneously impacted in general equilibrium by absolute factor endowments (proxied by the two

countries' GDPs), relative factor endowments, and bilateral trade, FDI and migration costs. These costs include "natural" bilateral costs (such as distance) and "unnatural" or "manmade" bilateral costs (such as NTMs for trade, bilateral investment policies, and bilateral migration policies such as visas).

Bergstrand, Egger and Larch (incomplete working paper, 2013) have a general equilibrium framework, very similar to Bergstrand and Egger (JIE, 2007) on trade and FDI, that also incorporates high skilled migration flows. That model only has two types of labour, imperfectly internationally mobile skilled workers (skilled migrants, or expats) and internationally immobile unskilled workers. Thus, it provides a general equilibrium model of trade flows and skilled migration flows. We will run gravity equations of migration flows ⁴ on GDPs, relative factor endowments and a measurement of visa barriers (or their converse, visa waivers). The gravity equations provide estimations of the relationship between home country *i*'s skilled migrant share and the supply of *i*'s high skilled migrants to *j*. It furthermore includes other proxies for bilateral migration costs. In that way, the impact of visa waivers (or conversely barriers) on migration flows can be determined. The predicted values of migration flows can consequently be used as determinants of trade flows, providing an estimation of the facilitating effect of lower visa barriers on trade.

To measure the impact of visa waivers (i.e. short term movement) we use The European Visa Database ⁵. This database includes an index of visa requirements (the higher the index, the higher the barriers) and is available for the EU Schengen States, the UK and the US.

3.2 Social analysis

The approach for the social analysis comprises three main methods. First, a quantitative analysis of impacts related to employment, wages, household income and household expenditures will be carried out. Secondly, using qualitative analysis, relevant social issues in the EU will be discussed. Thirdly, an analysis on human rights will be carried out. Lastly, in the final report, we envisage formulating policy recommendations for the overall social analysis, based on the input from the above three methodological elements.

Two of the three analyses will focus on the EU. Only in the quantitative analysis (Section 3.2.1) the estimated impact on the US side will be discussed in detail (using existing modelling results) and a comparison will be made with the impact measure of the same indicators in the EU.

We should note that the additional social analysis of section 3.2.2 and 3.2.3. are specifically designed to provide additional insights into topics of high importance in trade negotiations, but that economic models (i.e. CGE models) are not able to capture adequately. For example, the often employed full employment assumption and full mobility of labour assumptions could be interpreted as restrictive. As a result, the approach of using case studies in the qualitative analysis is specifically designed to study these topics in more detail qualitatively.

3.2.1 Quantitative social analysis

The quantitative approach for the social analysis is based on two main methods. First, we will make use of the output from the CGE model on economic impacts, and relate these to employment, wages and inequality. Second, the CGE modelling output is used as an input for the calculation of



We are currently exploring the OECD migration database to define the dependent variable, e.g. differentiation by skill level and sector.

See http://www.mogenshobolth.dk/evd/background.aspx.

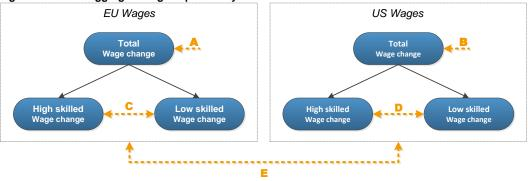
household welfare effects. Thus we will extend the CGE modelling results with additional analyses based on new data sources, mainly used for inequality estimations.

Social indicators based on the CGE modelling results

Effects of the TTIP include changes for individuals in terms of wages, employment and welfare in general. Many of these issues are included in the CGE model and can therefore be extracted from the CGE modelling results. However, the number of dimensions that are taken into account, such as the economic blocks (i.e. EU and US), a large number of sectors, higher and lower skill levels and two indicators (i.e. wages and employment), create a large number of relevant impact estimations. To ensure a structured and clear method for analysis and reporting of the CGE modelling results relevant for social impact assessment, we propose to categorise and report the results in three groups: EU-US aggregate analysis, inter-sector analysis and intra-sector analysis. All three are explained below.

EU-US aggregate analysis. For both the EU and the US, total changes in wages as a result of TTIP are estimated (A and B in Figure 3.1 below). Secondly, wage changes for different skill levels are compared (C and D); differences in wage changes between high skilled and low skilled are an indication for a change in inequality between these worker skill groups of. Lastly, a comparison between the two countries with respect to wage changes is carried out (E). The figure below provides a visual overview of the steps of this aggregate analysis.

Figure 3.1 EU-US aggregate wage impact analysis

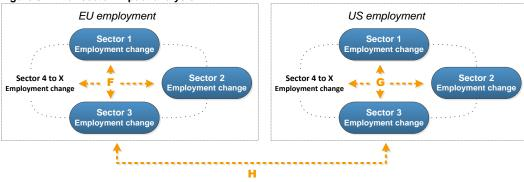


For the aggregate consumer welfare assessment, two indicators are included in the CGE modelling results and discussed separately:

- Consumer prices. A change in consumer prices affects the limits of the product basket consumers can buy. As a result, consumer utility (the satisfaction consumers derive from a set of consumer goods) is affected; lower prices tend to increase consumer welfare and vice versa (keeping all other factors constant);
- 2. Equivalent variation. This is an indicator which measures the share of income needed to reach a change in utility equal to the change in utility as a result of the TTIP implementation.

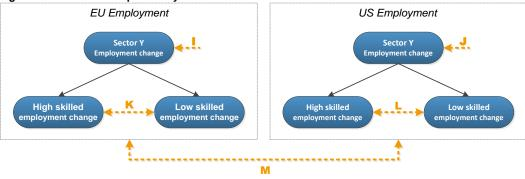
Inter-sector analysis. The CGE modelling results provide expected changes in employment (i.e. labour displacement) per sector. Differences between sectors with respect to labour displacement will be analysed and reported (F and G in Figure 3.2 below). The EU and the US results are then compared (H). It should be noted that employment change only refers to labour displacement. The CGE model is applied using the closure condition in which the economy's labour supply is exogenous (i.e. fixed) and wages can adjust. It is because of this condition of fixed labour supply that no conclusions can be drawn with respect to employment effects on a more aggregate level than the sector level. Similarly the model cannot provide conclusions with respect to changes in unemployment.

Figure 3.2 Inter-sector impact analysis



Intra-sector analysis. For each of the specific sectors chosen for the detailed analysis (see chapter 6), the changes in employment, both for the sectors as a whole (see Figure 3.3 below, I and J) as well as for the different skill levels within the sectors (K and L), will be analysed and reported. The differences between the EU and the US for each of these sectors will also be analysed (M).

Figure 3.3 Intra-sector impact analysis



Extension of the CGE modelling results

Two main aspects which directly influence household welfare and are potentially affected by TTIP will be analysed: expenditures on the one hand and wages and employment on the other. Household expenditures determine the total utility of its members and therefore have an effect on overall household welfare. An analysis of the effect of a TTIP on the level of poverty for a household and on inequality between the welfare of households will therefore take total expenditures into account. Wages and employment make up the income side of the effect on households.

Expenditure impacts. The CGE modelling results include estimations of consumer price changes. Using EUROSTAT data on mean consumption expenditure of private households ⁶, these consumer price changes can be linked to average expenditures per (detailed) product group. Under the (hypothetical) assumption that each household maintains the same consumption as before the TTIP, a new monetary value of the total consumption can be calculated, where the difference with the old monetary value of the total consumption is the expenditure impact of the TTIP. A higher monetary value implies that a household will have to spend more to be able to consume the same basket of goods as before the implementation of the TTIP. In this case, welfare will go down. A lower monetary value implies an increase in welfare. Details concerning the underlying EUROSTAT data are provided in the text box below.

EUROSTAT expenditure data

The EUROSTAT data on mean expenditures are aggregated data tables based on micro data from Household Budget Surveys (HBS) in Member States. The most recent HBS survey data available are from 2005. Because more recent data than 2005 are likely to be disseminated at a later stage of, possibly after, this analysis, the 2005 data will be used. Despite continuous improvements in creating consistency between the HBS surveys in each Member State, important differences in methodology still remain, making an analysis at EU level difficult and not possible within the scope of this project. Therefore, we will make use of the aggregates (consistent) expenditure tables available on the EUROSTAT website.

The tables contain the mean consumption expenditures by (COICOP) product group, by country and by several other indicators. The data will be in PPS (artificial currency which corrects for price differences between countries), representing the average monetary value that a population is spending on a certain product group.

The expenditure impact analysis will consist of two dimensions. The first dimension is the calculation of the total expenditure impact (i.e. a decrease or increase in welfare as a result of consumer price changes) for several groups of people:

- Total EU28: No division in sub-groups. All countries (with available data) and all citizens are taken into account;
- Income groups: The population is divided into several income groups⁷. For each income group, the expenditure effect is calculated. The differences in expenditure impact between the income groups will provide an indication of the TTIP impact on inequality (within the context of household consumption);
- Degree of urbanisation: The indicator of degree of urbanisation includes three urbanisation levels: Densely-populated area, intermediate urbanised area and thinly-populated area. Note that the use of the degree of urbanisation will depend on whether EUROSTAT will make mean expenditure data per product group per degree of urbanisation available.

The second dimension of the expenditure impact analysis will consist of a more detailed analysis of the total expenditure effects found. We will analyse which relevant product groups have had a large share in the found total effect. This is done by taking into account the expenditures for one product group as a share of the total expenditure (the larger the share of consumption of one product group, the larger the effect on welfare given a price change) and the price change as a result of the TTIP (the larger the price change, the larger the welfare effect given a certain consumption quantity of a product group).

Available data is in income quintiles. For a more detailed analysis, A larger number (e.g. 5) of income groups is preferred. The number of income groups used will depend on the number made available by EUROSTAT/National data used in E3ME upon request of Ecorys.



See http://epp.eurostat.ec.europa.eu/portal/page/portal/household_budget_surveys/Data/database.

Income impacts. Households can gain income through different channels, including wages, subsidies and income from financial investments. The CGE modelling results include changes in wages as a result of TTIP. Such data will be linked to EUROSTAT aggregated income data. Working under the (hypothetical) assumption that other types of income will remain unchanged, we can then calculate in more detail the impacts on the income side of households. This will be done by using EUROSTAT SILC data ⁸ or National Data (if available) for income, in which income can split up into wages and non-wages. This distinction enables us to calculate the (monetary) change in total income as a result of a change in wages, i.e. the income impact. Details concerning the underlying EUROSTAT data are provided in the text box below.

EUROSTAT income SILC data

The European Union Statistics on Income and Living Conditions (EU-SILC) are provided to EUROSTAT as micro-dataset, based on surveys or administrative data in all Member States, concerning (monetary and non-monetary) indicators related to income, poverty, social exclusion and living conditions. Some of these indicators are used in the Europe 2020 strategy, namely those related to poverty reduction. The most recent SILC data available are from 2013 (few countries only at this stage), while the 2012 data is complete (except Ireland). In our analysis, we will use aggregated data tables. ⁹

The income impact analysis will consist of an estimation of the changes in income as a result of the changes in wages. For this we intend to use the E3ME model, because it allows us to also look at the unemployed, inactive and manual workers. This will be done for several groups of people:

- Total EU28: No division in sub-groups. All countries (with available data) and all citizens are taken into account;
- Income groups: The population is divided into decile income groups. For each income group,
 the income effect is calculated. The differences in expenditure impact between the income
 groups will provide an indication of the TTIP impact on inequality (within the context of
 household income). We will not only provide the estimates change in income, but also provide
 an analysis of the share of wages in income for the different income groups. This can be used
 as in indicator for the significance of the impact within each group;
- If possible, we will also look at the at-risk of poverty groups: The indicator of at-risk of poverty distinguishes between people with an income below 60 % of the national median equivalised disposable income after social transfers and those above that threshold line. We will analyse the differences between the two groups in terms of total change and in terms of the impact (i.e. share of wages in total income);
- We can look if we use the E3ME model at groups like the unemployed, inactive and manual workers.

3.2.2 Part 2: Qualitative social analysis

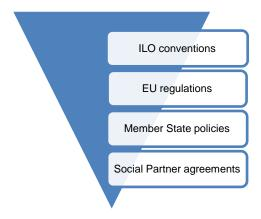
As depicted in the following figure, the labour markets in the EU is governed at four levels, namely by the ILO, EU, Member States and Social Partners. Together they create the rules under which employers and the labour force operate on the labour market. In addition, governments are important actors on the labour market, both as an employer and as a regulator.

⁸ See http://epp.eurostat.ec.europa.eu/portal/page/portal/income_social_inclusion_living_conditions/data/database.

Provided that these tables will be made available by EUROSTAT. According to EUROSTAT, the relevant data (e.g. division in groups) discussed in this paragraph should be possible to provide and should be able to be made available to Ecorys at an early stage of the interim phase.

In the various complex constellations through which these actors operate on the labour markets in the EU, employers generally aim to have the flexibility to hire and fire employees in line with their business needs, whereas the labour force strive to achieve security of income and employment. However, employers may also benefit from secure labour relations, because it increases productivity of their workers for example, whereas employees may benefit from a flexible labour market, because it enables them to switch between jobs more easily.

Labour market flexibility and security is dependent on the conventions, regulations, policies and agreements set at the various levels of governance. In comparison with the US, the EU labour markets are characterised through a high level of regulation that is focused on safeguarding security of employment and income.



A Free Trade Agreement between the EU and the US may influence existing rules of the labour markets in the EU, albeit to a limited extent. The FTA however, is unlikely to lead to an unratification of ILO conventions and is neither likely to significantly influence existing EU regulations, in particular because the EU aims to introduce high level provisions in the FTA in order to increase labour standards. With regard to the ILO core labour conventions, the EU ratified all core conventions whereas the US only ratified two conventions. These conventions set amongst others the framework for the fundamental principles of rights at work. EU regulations moreover, play an important role in determining the foundations for safety, equality, anti-discrimination and other working conditions. They have undergone a significant and long-standing process before being approved and adopted by all Member States and are therefore unlikely to be overthrown by the FTA.

Some argue, the agreement may however, result in a different dynamic on Member States and social partners to create more flexibility in national labour law, reduce the burden on employers, reduce social protection arrangements, and provide other incentives to attract more American investment or to render EU companies more competitive on the US market. This would thus not remove the basic pillars of the decent work agenda in the EU, but may result in variations in compliance and implementation and provide pressure on the social dialogue.

In addition, the agreement is being concluded in a situation in which EU labour markets face multiple challenges. These challenges include:

- Rising unemployment rates;
- Rising shares of young people not in education, employment or training (NEET);
- Declining household disposable income levels;
- Rising at-risk of poverty among the working age population;
- Rising inequalities.

Since these issues touch upon different aspects of labour market regulation, they require different policy responses. In addition, their vulnerability to effects of the TTIP varies as well. Moreover, we are dealing with 28 different Member States in which these issues also occur to different extents. As such, it is not possible nor desirable to conduct analyses at EU 28 level. Instead we propose to work with case studies on social and employment topics that are most likely to be impacted by TTIP.

For the development of the case studies we have tried to take the key challenges mentioned above as much as possible into account. Furthermore, when developing the case studies we also established a link to the various decent work pillars. The case studies will also include an assessment of how provisions in the TTIP could support an increase in the level of labour market regulation, in particular in the US.

There are differences in labour market regulations between the EU and the US. Because of these differences it is often concluded that the common denominator between these different issues could lead to a potential 'race to the bottom'. This is often used as an argument of Trade Unions and NGO's for questioning the social value of the TTIP. This is used as an argument of Trade Unions and NGO's for opposing the TTIP. This issue is therefore an essential component for the social impact assessment of TTIP. We propose to investigate the likeliness of such a 'race to the bottom' and look at what alternatives there are. In order to narrow down the research, this case study will look at the likelihood of lowering standards related to labour contracts in order to create more flexibility on the labour market. There exists already a tendency across the EU to lower these standards, in order to implement the flexicurity concept, but this tendency may be reinforced by the TTIP in order to attract American firms. The case study will thus focus on employment protection legislation, in particular hiring and firing rules.

The TTIP may furthermore influence the behaviour of employers and the labour force. One of the key questions in this regard is whether TTIP will result in more job creation, and if so, are these jobs that EU citizens are able to fulfil. We therefore propose to furthermore investigate the potential impact of TTIP on:

- Economic shifts and relocation of work, particularly with a view on job creation and opportunities for the low-skilled, youth and unemployed;
- 3. Mobility, especially in regards to filling bottleneck vacancies, matching skills to jobs and incentives for up-skilling/retraining.

The first case study reflects an assessment of the likelihood that standards on employment protection legislation are lowered in a selection of EU Member States. The second and the third case studies are related to potential shifts in employment. All case studies involve interviews with (a limited number of) EU-level social partners as well as desk research.

To the extent possible, the Trade SIA will also look into the mirror situation in the US. While full analysis of all US State level labour law is beyond the scope of this study, we will broadly describe the current situation in the US and assess a possible impact of TTIP on forming a joint EU-US agenda on labour issues that could have an impact in other bilateral and multilateral trade fora (this issue will be covered as part of the human rights analysis).

3.2.3 Part 3: Human rights analysis

Due to the potential size of the agreement, our approach to the Human Rights (HR) analysis in this study is to focus on the HR issues that are likely to be affected by the TTIP. We focus the HR analysis on the impacts expected in the EU, while not neglecting the potential impacts on important issues from the US perspective. As such, in the below, we detail a *prioritisation* approach since

studying the impact on all HR issues in all EU Member States (and the US) would go beyond the scope of the study. We propose a solution where we focus on a selected set of HR issues after a screening exercise that encompasses the EU as well as (to a more limited extent) the US. Including this screening exercise, our practical approach to the HR analysis consists of four steps. Each step is shortly detailed below.

Step 1: Identify the main HR issues likely to be affected by the Trade SIA – based on experience of analysing other Free Trade Agreements

Based on the previous Trade SIA analyses, we will make a pre-selection of basic human rights that are most likely to be affected by the TTIP agreement. This approach will allow us to focus on the largest expected effects. We will take all human rights that we have considered in previous Trade SIAs conducted by Ecorys and then look at which ones are affected by trade agreements. Typically this would involve specific human rights more than others (e.g. social human rights). Those rights affected by broader institutional cooperation and not by the trade agreement per se would also be excluded (e.g. freedom of media or detention conditions).

Step 2: Derive main expected HR impacts of TTIP from economic and additional quantitative social analysis

From a quantitative point of view, the study will look at expected economic effects of TTIP as already presented by the CEPR (2013) study. In addition, the HR analysis will base itself on the additional social quantitative analysis. These results will show - at the aggregate and at sector level - how TTIP could impact the EU and US. These combined results will provide the first step of looking into potential HR effects of the TTIP agreement – focusing on those human rights prioritised in Step 1. Here we should note that the depth of the HR analysis will be limited due to the mismatch between results from the economic impact assessment of the TTIP - which are mostly presented at EU level – and the source of many HR issues, which are national, notwithstanding the fact that the fundamental rights charter has the same legal value as the European Union treaties. Concretely, HR are defined at a nation state level (i.e. EU Member State level) but the CGE results of CEPR (2013) do not split out the expected economic impact per EU Member State. This is a mismatch that will mean that the HR analysis of the TTIP may have to be conducted at the aggregate EU level.

It is in this step that we will ensure the HR analysis is conducted in line with a basic HR approach. We will therefore consider in particular:

- 1. Fundamental rights liable to be affected by the TTIP (based on Step 1);
- 2. The degree of interference with the right(s) based on Walker (2009) 10;
- 3. Necessity and proportionality of the interference in terms of policy options and objectives.

Step 3: Focused screening of HR records of the EU

The HR records of the EU Member States vary. Based on Steps 1 and 2, we will conduct a focused screening of the HR records of the EU Member States where we see that HR elements are likely to be affected by the TTIP (Steps 1 and 2). This focused screening will consist of: 1) Ratification of core HR treaties; 2) Short summary of implementation of core HR treaties in practice. This focused screening is important to help draft policy recommendations because it displays the degree of HR resilience present in a country in the face of potential effects.

Step 4: Civil society consultations on the potential HR impact of TTIP

We note that there is an overwhelming interest from the side of civil society and stakeholders in the TTIP in general, but also specifically in the HR effects of such an agreement. In line with the

Walker, S. (2009). The Future of Human Rights Impact Assessments of Trade Agreements, Intersentia.

general requirement of the TSIA-methodological framework, we will engage with civil society on prioritised HR issues (based on step 1) related to the TTIP or on specific issues civil society brings to the fore. The discussions, comments and feedback received will serve as input for the HR part of the final report. We envisage engaging with stakeholders and civil society through discussions that could be launched via our interactive communication channels.

Step 5: Draft policy recommendations and flanking measures

Throughout the first four steps, we will gather information that underpins useful and concrete policy recommendations and flanking measures to enhance the positive and reduce the potential negative impact of TTIP on human rights.

3.2.4 Part 4: Policy recommendations

In a final section, both the qualitative and the quantitative analyses will be combined and will be used to formulate policy recommendations purely from a social analysis point of view. This synthesis exercise that combines the findings from the welfare assessment, the case studies and the human rights assessment will suggest suggestions of measures or avenues that the negotiators could take to enhance the expected positive social effects and mitigate the potential negative effects on the social domain in the EU arising from TTIP

3.3 Environmental analysis

3.3.1 Background and general approach

The environmental analysis will consist of a quantitative and a qualitative element. The quantitative part, on the one hand, will be mostly indicator-based, and the quantitative impact assessment will be based on modelling (CGE and E3ME). It thus captures the effects of the TTIP which arise through changes in economic activity and trade volumes. The qualitative part, on the other hand, will be focused on regulatory effects of the TTIP and analyse the impacts of the key regulatory issues on the main environmental issues covered in a typical SIA.

The analysis will focus on the EU (as a whole); only for very basic indicators, data for the US and/or ROW will be shown (such as CO₂ emissions, other GHG emissions, air pollutants). In the case of regulatory issues, a comparison between EU and US frameworks is a required part of the analysis, but the analysis of impacts will again concentrate on the EU.

The main environmental issues covered will be:

- Air pollution;
- · Climate change (GHG emissions);
- Material use;
- Water and waste;
- Land use, ecosystems and biodiversity.

It has to be noted that the first three, with the most direct link to economic activity, can be analysed in most detail and with a more quantitative approach than the other topics.

The structure of the analysis is as follows:

- 1. The first step includes the description of a baseline, showing relevant current indicators on the main environmental issues;
- In the second step, the quantitative impact assessment is performed, based on a combination of CGE and E3ME modelling. This will provide insights into the effects of TTIP on air pollution and

- climate change as well as on raw material use. We will also draw conclusions on the indirect environmental effects of certain sector developments, thus covering the main environmental issues through a causal chain analysis of quantitative results;
- Finally, in the third step the environmental impacts of TTIP are approached from the regulatory
 perspective, looking at the major regulations likely to be affected by TTIP and presenting their
 expected impact on all environmental issues.

3.3.2 Baseline

The environmental baseline will be structured along the main environmental issues listed above, stating main performance indicators and briefly commenting on relevant policies.

Air pollution

Emission data for the major air pollutants will be sourced from the Emissions Database for Global Atmospheric Research (EDGAR)¹¹. In terms of policies, the establishment of EDGAR itself is a good example of EU monitoring efforts. We will also provide a brief overview of Directive 2008/50/EC¹² on ambient air quality and cleaner air for Europe, which merged most of the previously existing European legislation into one document.

Climate change

We will present emissions of CO₂ and other greenhouse gases (also sourced from EDGAR), as well as figures for energy consumption (sourced from IEA data); the latter can be broken down by fuel, sector or fuel user, allowing more insight into the drivers of CO₂ emissions. ¹³ On the policy side, we will start with an overview of international commitments under the UNFCCC and Kyoto Protocol (and its extension), and then turn to EU policies and measures, covering both the EU ETS and the measures for non-ETS sectors, such as energy efficiency, renewable energy, transport, etc. Given the importance of regulatory differences between the EU and the US in the climate policy field, a short description of main US climate policy actions and measures will follow.

Material use

Material use data can be presented for the EU, in terms of domestic material consumption (which can be broken down by domestic extraction and import / export of materials). The materials groups covered are food, feed, wood, construction minerals, industrial minerals, and metal ores. In terms of policies, we will give a general overview on environmentally relevant policy initiatives such as the hazardous substances directive, resource efficiency roadmap, biofuels regulation, etc.

Water and waste

Sourced from the WIOD database, 2009 data of blue, green and grey water use by broad economic sectors in the EU and US will be presented. In this categorization, blue water stands for consumption of surface and ground water; green water is the volume of rainwater consumed, mainly in crop production; and grey water is the volume of freshwater that is required to assimilate the load of pollutants based on existing ambient water quality standards. ¹⁴ The three indicators together thus give a good picture of both freshwater use and water pollution issues. The baseline will also outline the links between water pollution and other environmental issues or sectors (such as emissions to air, agricultural activity, or chemicals). Waste will be presented as another issue closely connected to water quality. In the baseline, we will show basic numbers on waste

See Aurélien Genty et al. (2012): Final Database of Environmental Satellite Accounts: Technical Report on their Compilation. WIOD Deliverable 4.6.



http://edgar.irc.ec.europa.eu/index.php.

Available at: http://eur-lex.europa.eu/LexUriServ/LexUriServ.do?uri=OJ:L:2008:152:0001:0044:EN:PDF.

For a more detailed description of these variables and breakdowns, please refer to section 3.3.3, Table 3.1 and Table B.1.

generation and municipal waste generation, sourced from the European Benchmark Indicators database ¹⁵.

Land use, ecosystems and biodiversity

We will cover these three issues in one section because they are so closely linked. The baseline description will include an overview of the main drivers behind land use and biodiversity loss, and the inter-linkages between the developments. In terms of data, information from Eurostat's Land Use and Land Cover Survey (LUCAS) ¹⁶ and WIOD data per sector can be used for land use, together with other agri-environmental indicators. We will use the Biodiversity Information System for Europe ¹⁷, in particular EEA figures ¹⁸, for data on relevant species, habitat types and protected areas. The data can be combined with further information on the Natura 2000 network and the Birds and Habitat directives. These policies influence ecosystems and biodiversity conservation mainly through the channel of agriculture and other land use. In addition, we will outline policies relevant for other drivers affecting ecosystems and biodiversity, such as fisheries, and look at trade in illegally obtained products.

For all environmental issues, we will sketch the environmental goals of the EU and the US. Especially the ratification status of the main Multilateral Environmental Agreements (MEAs) in each area can serve to highlight diverging goals. Moreover, the final paragraph of the baseline will highlight interactions between the different environmental issues, which will be useful for a causal chain analysis of TTIP environmental effects later in the assessment.

3.3.3 Quantitative analysis (CGE and E3ME model)

The quantitative analysis of the environmental impacts from the TTIP will be carried out using the E3ME model. The E3ME¹⁹ model is an econometric model for the world capable of addressing issues that link developments and policies in the areas of energy, the environment and the economy.

Basic characteristics of the model

E3MG is a detailed model of over 60 sectors, compatible with ESA95 (Eurostat, 1995) accounting classifications, and with the disaggregation of the energy and energy-intensive industries, in which the energy-environment-economy interactions are central. This gives a strong degree of consistency between the economy and environment results.

E3ME provides a complete representation of the world's major economies, but it also links this to demand for energy and resulting emissions. The key features of the model can be summarised as:

- Including all EU Members explicitly, 3 EU candidate countries, 10 major economies outside Europe, plus 4 grouped regions, giving a global coverage with regions linked by trade;
- Focusing on the two-way linkages between the economy, energy system and environment;
- A detailed sectoral disaggregation, with 69 economic sectors (43 for non-European regions),
 linked by input-output relationships, and 22 users of 12 fuels;
- Its econometric specification and empirical grounding, allowing for short-term policy assessment as well as long-term analysis up to 2050.



http://www.pbl.nl/en/publications/2006/EuropeanBenchmarkIndicators, latest update 2006.

Overview available at: http://epp.eurostat.ec.europa.eu/cache/ITY_OFFPUB/KS-03-13-587/EN/KS-03-13-587-EN.PDF,

http://biodiversity.europa.eu/.

Data from the Biodiversity Data Centre (BDC), e.g. on land use (http://www.eea.europa.eu/themes/landuse/dc).

¹⁹ www.e3me.com.

For the environmental analysis, we will link the E3ME model to the CGE modelling output that was used to provide direct economic effects of the trade liberalisation scenarios. Although the E3ME includes trade flows, these are not defined bilaterally. It is therefore not as well equipped as the CGE model. However, the E3ME model structure and its details disaggregation allows for combining trade output from the CGE model to provide the E3 linkage analysis.

The following indicators from the CGE model are used:

- Change in exports;
- · Change in import;
- Change in import prices (change in tariff)²⁰

in order to provide:

- Energy consumption, by user group and by fuel;
- CO2 emissions of most energy-intensive sectors and of primary energy producing sectors;
- Impacts on climate change (GHG emissions) and local pollutants;
- Raw material consumption (EU only);
- Damage costs of GHG and air pollutants (EU only).

It is important that for this study E3ME will be configured to accept exogenous changes in the three variables listed above. To avoid double counting, these variables will be held as exogenous (for example, the change in import prices will already be factored into the change in import volumes). For this study we are using a one-way linkage involving the models being run sequentially without series of iterations between the two different modelling structures. This is partly to avoid the complexity issue but also to fit in the project timetable. It should be noted that this one-way linking the E3MG and CGE models approach has previously been applied successfully in the SIA of the trade negotiations between the EU and Canada ²¹.

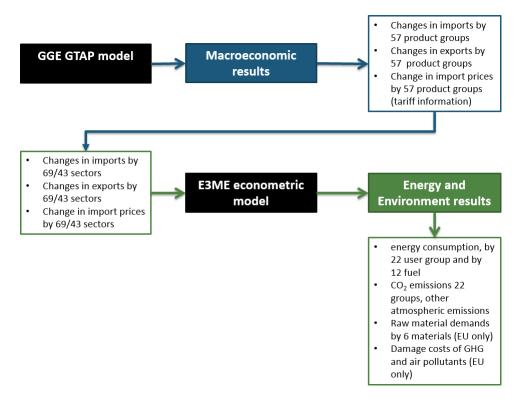
Figure 3.4 summarises the links between the CGE GTAP model and the E3ME model.

Trade sustainability impact assessment (Trade SIA) relating to the negotiations of a comprehensive economic and trade agreement (CETA) between the European Union and Canada (DG Trade), 2011.



Export prices are not included as this would only affect export volumes, which are already captured. Import prices are included as they have secondary economic impacts, for example to consumer prices.

Figure 3.4 Links between CGE and E3ME



Data sources and the E3ME model baseline

The table below provides a list of data sources of the E3ME model.

Table 3.1 E3ME model data sources

Data	Source
Economic data	Eurostat, OECD, World Bank, UN, ADB, national
	statistical offices, World Input-Output database
Energy balances and prices	IEA
Emissions data	EDGAR
Emissions coefficients	Derived from EDGAR and economic data
External cost estimates for GHGs and air pollutants	ExternE/Ecosense
	http://www.externe.info/externe_2006/results.html
Material data	Material Flows Account, Eurostat

The model contains detailed sector level historical data up to 2010 for the US and latest data at macro level will be incorporated.

The E3ME model baseline for the EU is calibrated to *DG Energy's EU Energy Trends to 2030*²² publication. For non-EU regions the model baseline projection is calibrated to the IEA's current policies scenario in the *World Energy Outlook 2012*²³ publication. The process of calibration allows comparison of model scenarios results to a published view of the baseline while solving the model endogenously.

DG Energy (2010), European Commission http://ec.europa.eu/energy/observatory/trends_2030/doc/trends_to_2030_update_2009.pdf.

²³ International Energy Agency (2012), http://www.worldenergyoutlook.org/.

Link with CGE and sector definitions

For each EU-US SIA trade liberalisation scenario, three outputs from the CGE model will be translated to E3ME modelling inputs:

- Change in exports;
- · Change in import;
- Change in import prices (change in tariff)²⁴.

Changes in exports and imports as a result of the TTIP will result in different economic activities and price levels in the US and the EU economies. These will be calculated based on results of the CGE model as described above. As imports and exports are a component of economic output, we intend to use CGE output figures as a validation variable to ensure the changes in export and import are entered correctly to the E3ME model. In addition to changes in imports and exports, changes in prices indirectly affect energy and material demand through the impacts they have on general inflation and industry price levels. This has an impact on household real spending power and industries' economic activities. Changes in economic activities determine the level of energy and material demand as economic sectors demand different levels of raw materials or energy inputs. Emissions results will follow energy results in the scenarios.

The disaggregation of the E3ME model allow CGE inputs to be entered at detailed NACE-2 digit level. The mapping of the CGE GTAP 57 sectors to the E3ME 69/43 sectors is relatively straight forward, using a set of converters. Table B.1 in Annex B provides a summary of the model sectors classification.

The conversion from the GTAP product groups to the E3ME sectors results in a loss of detail for agricultural products. However, this is less of an issue when looking at agriculture as an energy and material user. Table B.2 in Annex B summarises the energy and environmental classification in E3ME.

Outputs E3ME modelling

The environmental impacts from the E3ME model will be provided as percentage differences from the baseline and where appropriate as million tonnes of CO₂. The damage costs will be presented in millions of Euros in 2005 prices, as a result of applying the ExternE damage coefficients to the E3ME emission results. Note that the external cost coefficients separately cover impacts on human health and on biodiversity, enabling us to derive quantitative results on biodiversity effects due to air pollution.

Table 3.2 List of E3ME output

Indicator	Disaggregation	Unit
Energy consumption	By user and fuel	% change from baseline
CO ₂ emissions	By user	% change from baseline mtCO ₂
CO2 emissions	Decomposition of CO ₂ emissions into scale, composition, and technique effect	% change from baseline mtCO ₂
Other GHGs	Totals, by emission type	% change from baseline
Air pollutants	Totals, by emission type	% change from baseline
Damage costs of GHG emissions	Aggregate	€2005 m

Export prices are not included as this would only affect export volumes, which are already captured. Import prices are included as they have secondary economic impacts, for example to consumer prices.



Indicator	Disaggregation	Unit
and air pollutants		
Raw material demand	Totals, by material types	% change from baseline

The model captures the scale, composition and technique effects simultaneously. This is due to the design of the E3ME model specifications. In the energy demand equations for example the scale effects will come from change in economic activity from energy users as a result of the trade agreement, the composition effects will come from a shift of relative weights of energy users resulting in different weights from different energy users and technique effects will come from different productivity in different sectors that can be attributed to the TTIP. The E3ME results are therefore a combination of these three effects. For this study, we will separate the effects by running the model under different hypothetical scenarios:

- For the scale effect, we will keep the sector composition constant and apply emission coefficients to economic activity;
- For the composition effect, we assume no change in overall economic activity and apply emission coefficients to economic activity of sectors;
- The technique effects will results as differences from modelling results and the scale and composition effects.

Additional analysis of quantitative results

The above results and the effects of the TTIP on economic sectors (directly from the CGE model) can be used in an additional causal chain analysis to derive indirect environmental effects. For example, agricultural output can influence fuel use (as captured in the E3ME model), but also water use and land use, and indirectly ecosystems. Similarly, emissions to air can have an effect on water quality. We will therefore conduct a more qualitative analysis of the quantitative results, using the information on important inter-linkages established in the baseline description.

Similarly, the assessment of environmental goods and services (EGS) will draw on the CGE model results for more aggregate sectors. We will attribute the EGS, as defined by Eurostat, to sectors within the CGE model and use the changes in output in these sectors to give a rough indication of the effects on total EGS. This analysis will be supplemented by a more qualitative assessment of impacts on specific EGS (if any) that result from changes in trade conditions. We will consolidate the results from the two approaches to give an estimate of overall impacts on the sector.

3.3.4 Qualitative analysis

Thequalitative environmental analysis will focus on the impacts of the TTIP via increased trade and regulatory cooperation.. For increased trade, the qualitative assessment will start from the question which environmental issues are likely to be affected by increased trade (apart from EGS, which are covered quantitatively) and then assess how and to what extent the agreement increases this kind of trade. For assessing the effects of regulatory cooperation, we turn the analysis around: here, we will start from the question how the TTIP can have an effect through regulatory issues, and then scrutinise which environmental issues are possibly affected.

From the general overview of trade and regulatory issues, a number of relevant case studies will be selected which will be analysed in detail. The advantage of this approach is that it makes a much more targeted analysis possible, focusing on the areas where the TTIP has the greatest leverage and providing more detail on the areas identified as most important.

Increased trade: what is affected?

Apart from the obvious issue of increased emissions from transport, we will check for each environmental issue whether it can be affected by trade in "environmentally unfriendly" goods. Preliminary examples include:

- Illegally obtained resources, associated with biodiversity loss;
- Shale gas / LNG and its climate change impacts.

Increased trade: how can it be affected?

Having identified the main issues which may be negatively affected by an increase in trade, we will assess whether the TTIP is likely to contribute to an increase. This will be done by a literature review (e.g. looking at past cases of free trade agreements and associated increases in trade in illegally obtained goods) and by assessing the provisions of the TTIP as far as available (e.g. drawing conclusions on the meaning of TTIP for US gas exports).

Regulatory cooperation: How can TTIP have an effect (regulatory drivers)?

The main regulatory issues regarding the TTIP will be identified by reviewing the negotiation issues insofar as available, and relevant literature ²⁵ Relevance can also be determined by looking at previous trade disputes between the EU and US (under the WTO) over environmental / health regulation. Through triangulating of these findings with input from stakeholders, we will develop a long list of relevant regulatory issues related to the environment will be created. For regulatory issues, we will take into account both cooperation on existing regulation, and effects on upcoming legislation (through pre-consultation mechanisms or ISDS).

In many cases, EU regulation can be regarded as more stringent; to some extent, this is due to the EU's "precautionary principle" implying a need for the producer to prove that substances or products are not dangerous for consumers or harmful to the environment.

A non-exhaustive and indicative list of preliminary examples of regulatory issues affecting the environment are:

- Chemicals (toxic substances) regulation;
- Genetically modified organisms (GMOs) EU's GMO framework vs. US "substantial equivalence";
- Beef produced using growth hormones;
- Air quality vehicle emission standards differ between EU and US, as well as between US states²⁶;
- Services liberalisation (in a potential negative-list approach) may affect environmentally relevant utilities;
- Aviation the EU's plans to include international aviation under the EU ETS created major tensions between EU and US, but the issue can probably be regarded as settled under the ICAO (International Civil Aviation Organisation).

Another important part of the TTIP's effect are enforcement mechanisms of the investment chapter; we will specifically discuss the way the ISDS works in the context of environmental regulation – keyword "regulatory chill" – and to which extent the proposed improvements of the investment protection provisions could change the picture from an environmental point of view.

²⁶ Note that a detailed analysis at US state level is not possible within this assignment. Key states can be looked at should this issue be selected for a case study.



Examples of useful literature include: European Parliament (2013): Legal Implications of TTIP for the Acquis Communautaire in ENVI Relevant Sectors, IP/A/ENVI/ST/2013-09; Christiane Gerstetter / Nils Meyer-Ohlendorf (2013): Investor-state dispute settlement under TTIP – a risk for environmental regulation? Heinrich Böll Stiftung TTIP Series.

What does TTIP have an effect on (regulatory impacts)?

In a second step, the identified regulatory issues will be scrutinised with regard to their direct and indirect effects on the main environmental issues. For example, liberalisation efforts of public utility services could be expected to have an impact on water and waste issues, while disputes over the EU's fuel quality directive are related to climate change effects. A more indirect link is apparent in the example of regulation of chemicals or genetically modified organisms (GMOs) – the direct effect of a change in regulation would mostly be related to human, animal, and plant health, but we can also derive an indirect impact on biodiversity through a change in agricultural practices.

The analysis of potential impacts will rely on causal chain effects established in the baseline section. It will also be based on a review of literature on regulatory TTIP issues in the context of the environment domain and further research of the environmental issues from the perspective of regulation. ²⁸

Overview of effects in long list

The results from the previous steps will be summarized in an overview table showing the issues and expected effects. In addition, the long list will be used to select a short list for case studies; we therefore add a column showing the importance attached to a particular regulatory issue by environmental organizations / stakeholders (to be indicated on a scale of 1-3). The table below gives an indication of what such an overview could look like, with a few tentative examples.

Table 3.3 Overview of regulatory TTIP issues and effects - indicative

Regulatory or trade issue	Air pollution	Climate change	Material use	Water & waste	Land use, ecosystems, biodiversity	Importance for stakeholders
Regulation of toxic substances (chemicals regulation)	Toxic substances are partly released to air			Affects water quality, hazardous waste	Influence of water quality, waste discharge, and pesticide use on ecosystems and biodiversity	
Shale gas: increased US exports due to "national treatment in gas"		The extraction of shale gas and its conversion to LNG for transport increase GHG				

²⁸ See for example:

On the case of hazardous substances affecting water: EEA (2011): Hazardous substances in Europe's fresh and marine waters. An overview;

⁻ On the case of shale oil / oil sands having a larger climate impact:

http://www.transportenvironment.org/sites/te/files/publications/Tarsands briefing T%26E final.pdf;

For typical pressures on ecosystems and biodiversity: Publications on ecosystems protection, such as European Commission (2013): The economic benefits of the Natura 2000 network. Available at http://ec.europa.eu/environment/nature/natura2000/financing/docs/ENV-12-018 LR Final1.pdf;

⁻ On the links between agriculture and environment: European Commission, DG AGRI (2006): Agriculture and the environment. Factsheet. Available at http://ec.europa.eu/agriculture/publi/fact/envir/2003_en.pdf.

		Expected effect on:					
Regulatory or trade issue	Air pollution	Climate change	Material use	Water & waste	Land use, ecosystems, biodiversity	Importance for stakeholders	
		emissions					

Case studies

Based on the long list, three cases will be selected for an in-depth assessment. We foresee the following selection criteria:

- Broad coverage of main environmental issues by the three cases (based on table above);
- Importance attached to the issue by environmental stakeholders (based on table above);
- Assessment of likelihood, size and relevance of impact of the TTIP on particular issues (based on the qualitative analysis described above).

The case studies will specify regulatory provisions and differences between the EU and the US. They will include the main views of different stakeholders as well as provide a detailed causal chain of direct and indirect environmental effects. The case studies also provide room to cover consumer health effects, which is not strictly an environmental topic, but has inter-linkages with environmental issues and is one of the biggest concerns in the debate.

3.3.5 Policy recommendations

In a final section, the environmental analysis will provide recommendations for the TTIP negotiations from an environmental perspective. The recommendations will be based both on the quantitative and the qualitative assessment. From the quantitative results, we will most likely derive recommendations with regard to certain environmentally intensive sectors, or give options of addressing certain issues (such as climate change or air pollution) in chapters of the agreement (e.g. by reference to Multilateral Environmental Agreements, or by a dedicated environmental / sustainability chapter). From the qualitative section, we will derive recommendations as to the direction of regulatory convergence that would be beneficial from an environmental perspective, as well as discuss the inclusion and format of Investor-State Dispute Settlement provisions in the TTIP from the point of view of environmental protection.

4 Specific approach to the sector analyses (Phase 2)

In this chapter, we outline our specific approach to the sectoral Trade SIA (Phase 2). The overall approach explained that the emphasis of this Trade SIA is rather on the sectoral level impacts as compared to the macroeconomic impacts. For the overall economic impact analysis and to the extent feasible, we will use available quantitative modelling results on sector level from the CEPR 2013 study to provide an analysis of sector-specific impacts, but we will focus in more depth on a selected number of sectors (maximum 8). As such, the selection of sectors that will be studied in more detailed need to be selected objectively (see section 4.2.1) and the methodology for assessing the impact of TTIP on the selected sectors should take into account the specificities of EU US trade and derive impacts on the three sustainability pillars (see section 4.2.3). In the next section, a short introduction to the sector analyses is provided.

4.1 Overall approach to the sector analyses

Available research and studies on the potential impacts of the TTIP on the EU and US economies have focused mainly on the macroeconomic and broad sectoral level (see e.g. CEPR (2013); the Bertelsmann Stiftung (2013), Ecorys (2009). However considering the debate about TTIP among civil society, policy makers, the media, business and economists, it becomes clear that the sustainability impact assessment can derive additional value from analysing the detailed sector level impacts. The ToR for the present study also clearly emphasises the need for a more in-depth analysis of specific sectors and attributes great importance to the sector analyses in this Trade SIA.

The in-depth sector studies will enable a deeper understanding of how the TTIP may impact sustainability issues within and across sectors and at grassroots-levels. In addition, the analyses should enable the identification of particular areas of concern or interest that may require specific attention in the negotiation process or warrant the development of flanking measures and implementation support.

In light of this need for a stronger focus on sector level impacts, we have developed an approach that goes beyond the 'standard' sector analysis in Trade SIAs and consists of:

- An objective approach to the selection of sectors that should be studied in this Trade SIA, based on five sector selection criteria;
- A focus on the impacts at sector level for the EU (production based in the EU and related effects in the EU);
- An innovative and comprehensive methodology taking into account the nature and configuration
 of the Global Value Chain (GVC)²⁹ in which specific sectors operate as well as the specific
 sector-related environmental, social and economic impacts;
- A special focus on the impacts on the possible change in the competitive position of the EU sector, especially versus the US sector.

This new and comprehensive approach to the detailed sector analyses in Trade SIAs – the Ecorys Sustainable Sector Approach (**ESSA**) – is schematically presented in Figure 4.1. The five steps (that are preceded by a screening and scoping exercise to select 7-8 sectors for in-depth analysis)



Only for sectors with a narrow-enough sector definition.

that form the ESSA very shortly explained below the picture and elaborated upon in more detail in sections 4.2 and 4.3.

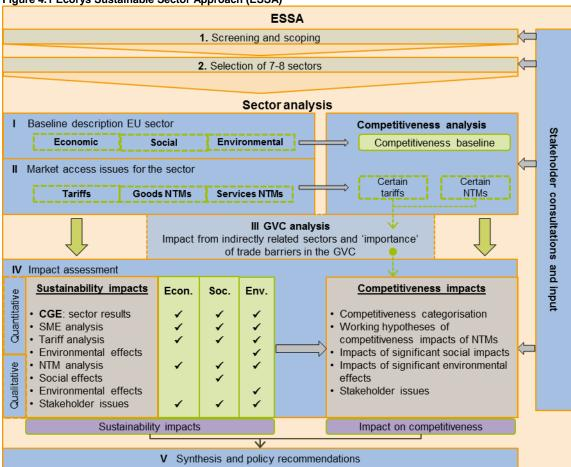


Figure 4.1 Ecorys Sustainable Sector Approach (ESSA)

Source: Own illustration.

The sectoral Trade SIA is shaped by the selection of seven to eight sectors for in-depth analysis (see section 4.2). These seven to eight sectors will be selected through a **screening and scoping exercise**, based on the following five criteria:

- 1. Initial importance of sector for the economy;
- 2. Expected economic impact of the TTIP;
- 3. Expected social, environmental and human rights impact of the TTIP;
- 4. Stakeholder issues of special importance;
- 5. Strategic importance of sector / issue in the negotiations.

Once the sectors are selected, we will conduct an in-depth sectoral analysis based on the following five interlinked steps of analysis (explained in more detail in section 4.3):

- 1. Baseline description of the sector from an EU perspective. This includes a basic description of the sector using economic indicators (such as number of firms, turnover, sales, value chain, SMEs), social indicators (e.g. employment, type of employment, labour conditions) and environmental indicators (energy use, waste, water etc.). Also a basic overview of the competitive position of the sector (competitiveness baseline) is given, which forms the basis for the competitiveness assessment. In this part we look at both trade and investment issues;
- Market access issues in the sector. Secondly, an inventory of the existing market access
 issues related to tariff and non-tariff barriers in trade in the sector between the EU and the US
 will be made. Using the results of the SME survey, attention will also be paid to the type of

barriers that disproportionally affect the smallest companies. This results in an overview of the type of barriers and an estimation of whether they are going to be tackled (and how) in the TTIP:

- 3. Global Value Chain (GVC) analysis. An optional element (depending on the aggregation of the sector definition, to be defined at the sector selection assessment) of the sectoral analysis is the mapping of the EU sector in a GVC context. The various activities performed within the value chain to produce a final product in the EU in a certain sector are analysed on the basis of the World Input-Output database. In this way, the origin of the 'sourcing' (the buying of intermediate inputs to produce a final product) in various stages in the value chain is identified, which makes clear how much US inputs, EU inputs and Rest of the World inputs are needed to produce an EU made final product in the sector. Understanding the 'strength' of the EU US intermediate input links (including services) also helps in understanding the impact of trade barriers in related sectors (indirectly linked);
- 4. Impact Assessment. Using the inputs from the baseline (step 1) and from the trade barrier assessment (step 2), combined with additional input on the expected impacts from interviews, sector experts and consultations, the likely sustainability impact of the TTIP on the EU sector will be established. The sector-level impact results from the CEPR (2013) will be used as starting point and cross-checked with the impact analysis, based on Causal Chain Analysis (CCA). Secondly, the outcomes of the sustainability impact assessment will feed into together with the GVC analysis if conducted the competitiveness impacts assessment. Using CCA, the expected sustainability impacts and possibly GVC impacts from indirectly related industries will be cross-examined with the baseline competitive position in the sector to understand whether the TTIP will have any impact on the competitive position of the EU sector. In this step we will look at both trade and investment issues as well as at specific important regulatory issues:
- 5. Synthesis and policy recommendations. The last step will provide a conclusion from the analysis and provide an overview of the possible trade-offs between the three sustainability indicators. A short comparison between the sustainability impacts (step 4) and the competitiveness impacts (step 5) will be drawn and policy recommendations formulated.

4.2 Sector selection

The aggregate macroeconomic studies have already shown that the potential impact from the TTIP on the economies of the EU and the US as a whole is likely to be significant, across all sectors. The potential size of the agreement could be reason enough to look into every sector to understand the impacts better but in this Trade SIA we will focus on the sectors where the most substantial (positive or negative) impacts are expected are studied. In total, we will analyse seven to eight sectors in more detail and during the impact assessment we will focus on the impacts on the sectors in the EU.

The ToR already specifies three sectors to be studied in more detail. The remaining five sectors are selected on the basis of objective selection criteria. The three sectors that were already selected in the ToR are:

- 1. Motor vehicles;
- 2. Insurance services;
- 3. Electrical and electronic equipment.

For highly aggregated sectors, this analysis will not be feasible due to the enlargement of the scope of the potential number of trade barriers to look into. In addition, the higher the aggregation of the sector scope, the more resources are needed for the other steps in the ESSA.

The remaining five sectors are selected on the basis of the following criteria:

1. Initial importance of the sector for the EU economy

The potential impact of TTIP on economic sectors differs with the importance and position of this sector in the economy; e.g. a small change for an important sector (in terms of value added or employment) might cause more impact, i.e. a larger job impact or a more pronounced environmental impact, than a large change for a very small sector at sub-national level. As such, percentage changes have to be interpreted in combination with a given sector's initial position in the economy. In order to do so, we look at all sectors' shares in *value added*, *employment* and *export value* (based on value added input).

2. Expected economic impact of the TTIP

For this criterion, we take the available CGE results as the starting point, which help to detect economic effects at the sectoral level. Due to the properties of the CGE model used by CEPR (2013), it is ensured that the 'enabling nature' of certain facilitating sectors, e.g. transport, is taken into account in the results as interlinkages between sectors are taken into account. The specific impact indicators that are used for this criterion are (in line with criterion 1): expected change in output, employment and trade to the US.

3. Expected social, environmental and human rights impact of the TTIP

The third criterion that plays an important role in the sector selection methodology are the expected impacts from an environmental, social and human rights point of view on sectoral level. The indicators for these criteria can be less clearly established since at this stage of the study, the additional environmental and social analyses have not been performed yet. As a result, we have composed an expert panel consisting of two environmental experts, two US experts, two social experts and one human rights expert to predict the significant impacts on these sustainability pillars from a sectoral point of view.

4. Stakeholder issues of special importance

This criterion aims to flag the issues of specific importance for the various stakeholders involved in the TTIP process. In order to record the feedback from stakeholders, the entire list of preliminarily identified stakeholders (see chapter 5) have been invited to give their feedback on the sector selection and indicate max. three sectors that according to them should be selected for further analysis. Stakeholders have been invited twice to contribute.

5. Strategic importance of sector / issue in the negotiations

To ensure that the Trade SIA study remains relevant to the TTIP negotiation process, the importance of specific sectors / issues to the reality of the TTIP process and negotiations is also one of the screening criteria. This criterion takes into account specific offensive or defensive interests of both negotiating parties or sectors / issues which are perceived as vulnerable or in need of special attention in relation to possible flanking measures. Input for this criterion is delivered by suggestions, comments and feedback from the main negotiators on specific issues.

The outcome of this screening and scoping exercise can be found per indicator in the subsections below. Section 4.2.6 provides the synthesis and proposes seven to eight sectors for in-depth analysis.

4.2.1 Criterion 1: Initial importance of the sector for the EU economy

The initial importance of EU sectors for the entire EU economy is established through GTAP 8.0 data, which reflect 2007 data. Though they are not entirely recent, the data allow for a consistent identification of the important sectors both for this criterion as well as for criteria 2, which is based on the exact same database and sector aggregation.

The most important sectors in terms of value added, share of employment and the share of total value of exports that the sector exported to the US, based on value added (thus taking into account that certain sectors provide inputs for other sectors) are presented in Table 4.1.

Table 4.1 Selected sectors for criterion 1, sorted on value added share in the EU

Table 4.1 delected sectors for efficient	Criterion 1: Importance for the EU economy			
Sector	% VA in the	Employment Less skilled	Employment More skilled	Export value added share to U.S.
Other services	33.4%	36.7%	48.0%	8.6%
Business services	23.6%	11.0%	17.5%	12.3%
Construction	7.8%	10.0%	4.2%	0.4%
Other machinery	4.3%	5.9%	4.8%	16.3%
Finance & insurance	4.2%	3.5%	5.5%	14.6%
Personal services	3.4%	2.6%	4.1%	1.8%
Chemicals	3.2%	3.5%	2.8%	11.2%
Processed foods	3.1%	3.8%	1.6%	4.7%
Other manufactures	3.0%	4.6%	1.7%	4.9%
Metals and metal products	2.9%	4.4%	2.0%	2.5%
Communications	2.5%	1.8%	2.8%	1.0%
Wood and paper products	2.4%	3.2%	1.6%	2.6%
Agriculture, Forestry and Fisheries	2.0%	3.5%	0.3%	2.1%
Motor vehicles	1.6%	2.5%	1.3%	7.1%
Other (remaining) sectors	2.6%	3.0%	1.7%	10.0%

Source: GTAP 8.0 database and CEPR (2013).

The table highlights significant sectors for every indicator by colouring the cells ³¹. The sectors not shown in the table jointly represent less than 3% of EU value added and employment. They are thus not considered significantly important in terms of size.

The most significant sectors in terms of value added are the *other services* and *business services* sector, which is not surprising since the first includes public workers and the second a large range of business services, not grouped under the other services sectors in the table. In terms of trade importance, the sectors *other machinery, finance & insurance* (finance has value added export share of 7.5% and insurance of 7.1%) and *chemicals* show strong export performance with the US and also employ a significant amount of workers and value added. *Motor vehicles* shows strong export performance, but ranks rather low in terms of value added creation, which proves the globally fragmented nature of the industry. The sectors *processed foods* and *metals* are potentially important as they employ a relatively large share of unskilled workers in the EU and also export a significant amount of goods to the US.

³¹ Criteria for value added and employment are: Dark: >10%,Medium: >2.5%. For export share: Dark: >8%, Medium: >5%.

4.2.2 Criterion 2: Expected economic impact of TTIP

The expected impact from the TTIP is taken from the CEPR (2013) study, which provides the basis for the current Trade SIA also. Table 4.2 shows the expected impacts of the TTIP on output, employment and exports at a sectoral level to the US in 2027 in the ambitious scenario (modelled with 20% spill-over effects). The numbers in the table should be interpreted as changes to the baseline scenario (no TTIP) in 2027, except for the export figures. These represent the Euro amount yearly incremental exports expected in the ambitious scenario. Using absolute numbers give the advantage that the size of the existing trade flows is taken into account.

Table 4.2 Criterion 2: Expected impact from the TTIP 32

Table 4.2 Criterion 2: Expected impact from the TTIP 32					
	Criterion 2:	Impact from TTII		nario) (CEPR,	
			013)		
	Output	Employment, LS	Employment, HS	EU exports to US	
	% change,	% change,	% change,	million €,	
CEPR (2013)	2027	2027	2027	2027	
Motor vehicles	1.5%	1.3%	1.3%	87,358	
Chemicals	0.4%	0.1%	0.1%	29,895	
Processed foods	0.6%	0.3%	0.3%	13,405	
Metals and metal products	-1.5%	-1.6%	-1.6%	12,516	
Other manufactures	0.8%	0.5%	0.5%	11,132	
Other transport equipment	-0.1%	-0.2%	-0.2%	9,037	
Other machinery	0.4%	0.2%	0.2%	7,448	
Finance	0.4%	0.1%	0.1%	3,517	
Insurance	0.8%	0.6%	0.6%	3,333	
Wood and paper products	0.1%	-0.2%	-0.2%	3,209	
Electrical machinery	-7.3%	-7.0%	-7.0%	2,555	
Agriculture, Forestry and Fisheries	0.1%	0.1%	0.1%	1,743	
Business services	0.3%	-0.2%	-0.2%	1,545	
Air transport	0.4%	0.1%	0.1%	333	
Personal services	0.3%	-0.1%	0.0%	228	

Source: CEPR (2013).

The table shows that the *motor vehicles* sector is expected to increase bilateral export most significantly, alongside other significant effects on employment and output. *Chemicals* is the second largest beneficiary of the TTIP in terms of bilateral export growth and is also expected to grow by 0.4% annually after the TTIP is concluded. Most significantly growing sectors in terms of value added and employment are the *other manufactures* (largely driven by a removal of tariffs) and *insurance* sectors. The *electrical machinery* sector is expected to significantly lose from TTIP, but is not considered for the screening and scoping since the sector has already been selected for indepth analysis. The *metals* sector is also worth highlighting since it is expected to contract significantly as a result of the TTIP. Since trade is still expected to grow significantly, but both employment and value added expected to contract, the sector is a candidate for in-depth analysis.

³² Similar colour coding schemes apply as in criterion 1.

4.2.3 Criterion 3: Expected social, environmental and human rights impact of TTIP

The expected social, environmental and human rights impacts at sector level of the TTIP are hard to predict. Even more so, the additional social, human rights and environmental analyses have not been carried out yet in the inception phase. As a result, the human rights, social and environmental experts from the study team (2 from the US, 4 from the EU) have provided their expert opinion on the expected impact of the TTIP on social, environmental and human rights indicators. The results are summarised in Table B.3 in Annex B. However, in the table below, the sectors for which most significant impacts are expected are summarised.

Table 4.3 Criterion 3: Expected social, environmental and human rights

14510 4.0 01110	Social and human rights			an riginis	Environmental
	Impact				
Sector	Impact			Impact	Comments
Agriculture, Forestry and Fisheries	√ √	√ √	Highly protected in some sub-sectors and socially sensitive. Low mobility of labour and pressure on workers and farmers. Heterogeneity in EU in terms of size, structure, competitiveness warrants further analysis. Fear of lowering standards by consumers.	√ √	Given the protected nature of agriculture and its impact on land use this is important. Each of these is a basic sector with major environmental implications. Agriculture poses a number of water quality and climate risks, while stresses on forestry and fisheries affect key resources.
Processed foods	44	4 4	Sector highly protected (tariffs, NTBs) and competition between US and EU is high. Risk of pressure on workers (wages,) with heterogeneous labour conditions inside EU. Additionally, fear of lowering standards by consumers. Food safety concerns need to be addressed via enhanced SPS procedures and standards.	√	Will affect land-use issues and the food processing sector is a major user of water and generates waste.
Chemicals	✓		More competitive pressures on labour and localisation of plants expected.	44	Currently US firms have a large advantage due to low energy prices and large pollutant source.

		Social and human rights			Environmental
		Impact			
Sector	Impact	HR	Comments	Impact	Comments
Motor vehicles	44		More US competition will be expected and competition with emerging countries (incl. Korea) intensified, which might induce social problems in some countries (France, Italy,). The effects of an investment agreement have to be considered.	√	Regulations on emission standards etc. Also opportunity to advance fuel economy standards and encourage cooperation on R&D on new engine technologies.

4.2.4 Criterion 4: Stakeholder issues of special importance

As explained throughout this inception report, the feedback from and issues raised by stakeholders is considered a very important element of the Trade SIA. As a result, already in the inception phase the study team compiled a large list of stakeholders involved in the TTIP and invited them to contribute to the sector selection in the inception phase. By means of a newsletter with detailed instructions, stakeholders were able to submit three sectors that according to them should be analysed in more detail in the sectoral Trade SIA. Based on popular request, the deadline for submitting feedback on the sector selection process had been extended by another week. In total, 26 unique responses from stakeholders have been received on the sectoral selection process.

Table 4.4 Input from stakeholders on sector selection process

Sector	Submissions received	Criterion 4: Stakeholder importance Issues mentioned
Agriculture, Forestry and Fisheries	13	Food safety, animal welfare, egg industry, import dependency on vital food ingredients, maize, soybean and rice, starch industry, illegal wildlife trade.
Other primary sectors	4	Ethanol industry (unfair competition).
Processed foods	9	Dairy sector, cane sugar, alcohol & tobacco industry, food safety and standards.
Other manufactures	2	Textiles and clothing (protectionist market).
Chemicals	6	REACH (major trade barrier), pharmaceuticals, scope for efficiencies in inspections, shale gas, environmental impacts, animal testing.
Metals and metal products	1	Efficiency gains in regulatory approximation
Construction	1	Possible negative effect on health and safety standards for workers in the EU.
Water transport	2	Jones act.
Air transport	3	Foreign ownership issues in the US market.
Communications	1	ICT sector (scope for regulatory compatbility).
Finance	2	Large standard-setting potential, but job quality and quantity concerns.

Sector		Criterion 4: Stakeholder importance
Insurance	4	State-level regulations in the US.
Business services	1	State-level regulations in the US.
Personal services	1	Health and safety concerns in hair & beauty sector.
Other services	3	Call for eliminating the public sector from TTIP.
		Buy American Act, cross border flow of data,
Horizontal issues	13	IPR, Gls, public procurement, ISDS, bribery,
		health, energy, collective labour negotiation

Table 4.4 lists the sectors for which most direct input has been received, including the broad topics particularly mentioned. The entire list of responses received from civil society are included in the stakeholder log in Annex C. From this succinct overview, we can clearly see an interested from civil society in the *agricultural, forestry and fisheries* sectors, *processed food* sectors and *chemicals* sectors. The reasons that justify a more in-depth analysis include concerns on food standards and safety and specific impacts expected in the dairy, egg and crop industries. For the chemicals industry, REACH seems a particularly interesting aspect to analyse and the pharmaceuticals market was specifically mentioned. The ethanol industry was also mentioned often, due to the danger of not operating in a level playing field. *Services sectors* also come out significantly. Much feedback received will be very useful for the implementation of the sector analyses, once the sectors are selected as most input provided detailed feedback on specific issues. Finally much feedback was received on *air and maritime transport services*.

4.2.5 Criterion 5: Strategic importance of sector / issue in the negotiations

Lastly, based on the inputs received from the Steering Committee during and after the Kick-off meeting of the project, we learnt that the following sectors seem to be of interest to the negotiators for more in-depth analysis:

- Agriculture;
- Machinery;
- Medical devices;
- · Chemicals (including pharmaceuticals);
- Financial services;
- Air and water transport.

4.2.6 Synthesis and sector selection

Having thoroughly assessed the results in the previous sections for the five selection criteria, we are able to make a proposal for the **additional five sectors** (with three sectors already selected) that could be selected for further in-depth analysis. The proposal of sectors to be selected is based on an equal weighing of the different criteria and also takes into account a potential focus on particular subsectors that could be included in the somewhat broader sector listing in the table below. Table 4.5 below is a summarised version of the overall synthesis table (Table B.4), provided in Annex B, that provides the details behind the different scores. In addition, the previous sections also provide greater detail into the justification of 'ticks' given to particular sectors.



Table 4.5 Summary table – sector selection							
Sectors	Criterion 1: Importance for the EU economy	Criterion 2: Expected impacts from TTIP	Criterion 3: Expected social (incl. HR) impact	Criterion 3: Expected environmental impact	Criterion 4: Stakeholder importance	Criterion 5: Importance in negotiations	Total
Agriculture, Forestry and Fisheries	*		44	44	44	*	///
Other primary sectors				44	✓		
Processed foods	✓	✓	11	✓	11	✓	111
Other manufactures	√	44	✓	√	✓	√	//
Wood and paper products	1			✓			
Chemicals	4 4	✓	✓	11	44	✓	111
Metals and metal products	✓	44	✓	✓	✓		11
Motor vehicles	✓	44	11	✓	✓	✓	111
Other transport equipment		✓	✓				
Electrical machinery	✓	44	44	✓	✓	✓	///
Other machinery	11	✓				✓	11
Construction	11			✓	✓		✓
Water transport		✓			44	✓	44
Air transport		✓			44	✓	11
Communications	✓						
Finance	44	✓	✓		✓	✓	11
Insurance	V V	✓			44	✓	111
Business services	44					✓	✓
Personal services	√				√		
Other services	11				✓		√

The following three sectors were already pre-selected for in-depth analysis in the ToR:

- 1. Insurance services:
- 2. Motor vehicles;
- 3. Electrical machinery and electronic equipment.

Based on the above input, the following five additional sectors will be studied for in-depth analysis:

- 4. Agricultural and processed foods (6-7 subsectors maximum based on stakeholder feedback);
- 5. Financial services (without insurance) (only selection of sub-sectors will be studied);
- 6. Chemicals (incl. pharmaceuticals);
- 7. Air and Maritime transport

8. Mechanical engineering (machinery).

4.3 Approach to the sector analyses

Figure 4.1 introduced the five main steps taken in the ESSA in order to arrive at the potential impacts of TTIP on all sustainability dimensions at sector level. The approach to the sector analysis has been developed based on Ecorys' extensive experience with impact assessments in the field of industrial policy³³ as well on the methodology outline in the competitiveness proofing guidelines of DG Enterprise & Industry³⁴. We present the details of the specific steps and activities undertaken as part of the sector analysis below and specifically refer to the link with the impact assessment guidelines in section 4.3.5.

4.3.1 Step 1: Baseline description

The first step in ESSA is developing a comprehensive baseline description of the sector in the EU. This baseline reflects the situation in the sector before the TTIP is introduced and represents the current situation in the sector from an economic, social and environmental point of view. This step is crucial since it provides the basis and the starting point for assessing the impact of any changes in the trade policy or regulatory environment. From the economic perspective, the baseline comprises the structure and competitive position of the sector. It studies the value chain, trade patterns, technological developments and trends in investments. The social and environmental baseline of the sector will include quantitative descriptive data on indicators such as employment, skill levels, energy use and water use. The social and environmental baseline also include developments on qualitative indicators such as developments in labour conditions, composition of the work force, regional employment, rights at work as well as trends in the sector. Lastly, the baseline description of the EU sector is completed by relevant (i.e. when input is objective and contributing to the analysis of the baseline) input from civil society and other stakeholders, who can give more detailed insights into the most sensitive and pressing issues in the sector, either economic, social or environmental. Table 4.6 summarises the suggestions for the key indicators to be studied in the first step of ESSA.

Competitiveness baseline

Some of these indicators mentioned above will provide input for short, but indicative baseline competitiveness assessment: what is the EU's sector competitive position vis-à-vis the US and other relevant competitors? The baseline description could be extended with some key competitiveness indicators such as Revealed Comparative Advantage and productivity measures. The suggested indicators for the competitiveness baseline are included in Table 4.6.

Data sources

The information and data sources that will be used for the baseline analysis include a variety of quantitative and comparable data sources as well as the qualitative input from the sector experts that are part of the study team. The key data sources that will be used for the baseline are:

- Eurostat (e.g. Structural Business Statistics);
- WIOD (energy use, incl. US);

Commission staff working document SEC (2012) 91 final, OPERATIONAL GUIDANCE FOR ASSESSING IMPACTS ON SECTORAL COMPETITIVENESS WITHIN THE COMMISSION IMPACT ASSESSMENT SYSTEM, available at: http://ec.europa.eu/smart-regulation/impact/key_docs/docs/sec_2012_0091_en.pdf.



Particularly through Framework Contracts with DG Enterprise & Industry on Industrial Competitiveness and Market Performance.

Table 4.6 ESSA Baseline description indicators

Economic	Social	Environmental
Structure of the market (number of	Employment.	Use and costs of different energy
firms, size of firms, etc.).		sources in the sector.
Overview of the value chain.	Quality of jobs (skills).	Waste generation.
Turnover, output, value added.	Labour conditions, rights at work, unionisation.	Water consumption.
Trade patterns (export, import,	Gender equality, minimum wage,	Baseline data from the E3ME
particular products traded).	youth employment.	model.
Investments (FDI).	Level of protection of human health	Other relevant environmental
		pressures.
Sales and retail data (Euromonitor).	Other labour issues.	
SMEs.		
Relevant inp	out from civil society on any of the al	oove topics
Competitiveness baseline		
- Labour productivity and (if	-Comparison of hours worked	- Developments of the prices of
possible) capital productivity	versus labour compensation.	outputs in the sector.
- Revealed Comparative	- Description of sectoral trends in	- Innovation and technological
Advantages.	terms of developing strengths,	developments.
	weaknesses, opportunities and	
	threats.	

- EU KLEMS (labour productivity, hours worked, employment, incl. US);
- COMTRADE, COMEXT and US ITC (trade data, incl. US);
- Consolidated Data on International Trade in Services v.8.8 (TSD, incl. US)³⁵;
- SME survey (see Annex D);
- · Sector reports (industry associations);
- Euromonitor's Passport database (retail data).

4.3.2 Step 2: Market access issues

The second step in ESSA aims to obtain a comprehensive overview of the most significant issues in EU US trade and investment that deter market access in either market. As such, this second step of the analysis aims to provide an overview of the present tariff and non-tariff barriers to trade in the sector between the EU and the US. Additionally, investment related barriers will be studied if these are deemed significant. Concretely, the following issues will be covered in the analysis:

- Identification and description of current market access issues: tariff lines, services trade barriers, non-tariff measures;
- Categorisation of the identified market access issues, into one of three possible groups:
 - Direct sector specific market access issues (i.e. issues directly linked to the sector and its products and services), including identification whether specifically burdensome for SMEs based on results from the SME survey
 - Indirect cross-sectoral issues affecting many sectors (i.e. issues not specific to a sector, but of relevance for the sector being analysed);
 - For the sectors that will include GVC analysis: Market access issues in intermediary / linked sectors (i.e. issues that affect other sectors that are important parts of the value/supply chain of the sector being analysed). Only trade barriers identified in other sectoral analyses or

Francois & Pindyuk (2013). Consolidated Data on International Trade in Services v.8.8. IIDE Discussion Paper 2013001.

identified in information sources (incl. interviews) related to the main sector of analysis are included in this category (not to broaden the scope too much).

- Establishment of whether the NTMs identified have a cost effect, economic rent effect or both;
- Prioritisation of the market access issues found, making use of inter alia inputs from civil society and key stakeholders.

As part of this second step of the analysis we will also categorise each of the most significant tariff and non-tariff barriers identified according to the **priority** of the trade barrier and the estimated 'broad' impact of the trade barrier (based on the indication whether it has a cost effect, economic rent effect or both). This categorisation will be based on sector expert's opinion and stakeholder input. This information on the trade barriers will critically feed into the impact assessment, which will further trace the impact of the trade barrier applying causal chain analysis. This **prioritisation** of trade barriers is needed to keep the analysis comprehensive.

Data sources

A (non-exhaustive) list of data sources that will be used to identify the tariff and non-tariff barriers in the sector is presented below:

- NTM Trains;
- Market Access Database;
- I-TRIPS (WTO);
- Ecorys EU US NTM database;
- World Bank Services Trade Restrictiveness Index (STRI);
- OECD STRI; 36
- TRAINS tariff database:
- WTO IDB tariffs database;
- · Interview and sector expert input;
- Global Trade Alert³⁷ (
- · Civil society and stakeholder input.

4.3.3 Step 3: Global Value Chain analysis

As introduced at the start of the chapter, for selected sectors (for a limited set of subsectors when the sector aggregation is too broad) a comprehensive overview of the position of the EU sector in the global value chains is provided. When assessing the sustainability impact of the expected trade and trade-related provisions in TTIP on the competitiveness of the selected EU sectors, it is important to take into account that the production structure of certain EU sectors is international or even global in nature, implying that production does not only depend on firms located in the EU and materials sourced from the EU. Rather, production patterns are increasingly based on fragmented value chains that integrate different production activities across the globe. As a result, the final output of a sector in the EU is likely to have used a large share of foreign inputs, ranging from raw material inputs to intermediate goods and services. This view on the functioning of EU economic sectors is especially relevant in the context of this study since the value chains related to the production of European goods and services often have strong and important links to US based activities that feed into the production of - what will ultimately be - European final products (and vice versa). This is also clearly reflected in the high share of intra-industry trade, which is generally characteristic of trade between countries of similar levels of development and with similar economic structures such as the EU and US. Given the size of transatlantic trade and investment flows, a trade agreement that is negotiated across sectors and covering a variety of trade and investment



Depending on launch of the database, expected May 2014.

³⁷ www.globaltradealert.org

related topics (in this case the TTIP) is likely to not only have a **direct impact** on the trade in final goods and services in a sector, but also a very important **indirect impact** of removing trade barriers in sectors that supply intermediate goods and services to other sectors producing final goods, which will in turn be impacted. As a result, an understanding of the various activities in the value chain of the sector under investigation is crucial and is established as part of step 1 (see above). The academic justification for adopting this GVC approach is provided in Box 4.1.

Box 4.1 Global value chain competitiveness in academic literature

The inspiration for this approach to assessing competitiveness comes from a growing body of literature that places global value chains at the core of the analysis of industry or sector performance. Notably the contribution by Timmer et al. (2013) ³⁸ provides useful guiding principles for such an analysis. They introduce a new indicator called global value chain income, which decomposes the value of a final product into the value added by each activity and country involved in the production process of that final product. While the importance of the concept of GVCs as the organising principle of global production for an increasing number of final goods has been recognised for some time now, the recent release of the World Input-Output database (WIOD) ³⁹ has made it possible to also quantify the global relationships in value chains. The most recent version of the WIOD database (with data from 2011) will therefore be the prime source for our GVC impact analysis.

The GVC analysis takes the mapping of the value chain one step further in order to facilitate an even better impact assessment of the provisions that could be negotiated under the TTIP and concomitantly a deeper competitiveness assessment, by:

- 1. Creating an overview of the GVCs in which European and US activities are integrated, focusing on the backward and forward linkages between the EU and the US GVC activities;
- Preparing a rough overview of the intermediate inputs needed in the production of similar final goods in the EU and the US and establishing the relative share of these inputs in the total cost of producing the final good in the EU and the US;
- 3. Assessing the importance of intermediate inputs sourced from the US (and from the EU), as compared to intermediate inputs sourced from within the EU or from the Rest of the World;
- 4. Assessing the impact of trade barriers in related sectors or activities to the impact on the GVC in which EU firms are active (for a limited number sectors if sector aggregation is broad).

This overview will provide a comprehensive picture of the importance of intra-industry trade in a variety of goods and services related to the production of final goods in a given European – or US in the case of sales of European intermediary products – sector. It will also support the impact assessment and the related assessment on the possible change in competitiveness as a result of TTIP by taking into account direct impacts from trade and trade-related provisions on the sector under consideration, as well as the most significant indirect impacts from TTIP provisions further up- or downstream in the GVC of this sector. It is useful to note here that economic sector results that are presented in the CEPR (2013) report are also based on a similar logic and the model employed has taken these direct and indirect linkages into account. However, this GVC analysis zooms in on those linkages and makes them apparent. This will allow us track the economic impact of specific trade barriers identified in the sector along the GVC and accordingly the expected changes in the **social** and **environmental** indicators across the value chain.

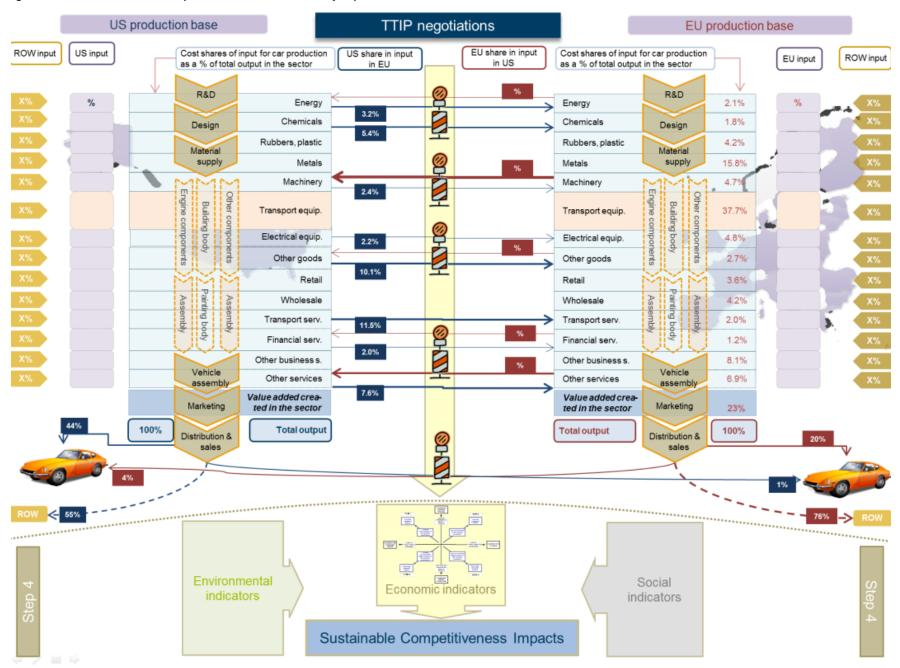
The four elements introduced above are explained in more detail below.

Timmer, M.P. (ed. 2012), The World input-Output Database (WIOD): Contents, Sources, and Methods, WIOD working paper nr. 10.



Timmer, M., Los, B., Stehrer, R., de Vries, G., 2013, Fragmentation, Incomes and Jobs. An analysis of European Competitiveness. GGDC Research Memorandum 130.

Figure 4.2 Global Value Chain Competitiveness and sustainability impacts of TTIP



Overview of global value chain relationships

In Figure 4.2, we present the overview of how we will map a specific sector under investigation in relation to the GVCs in which it is active. The percentages shown in the figure are illustrative of the kind of descriptive account that we will provide of the EU sector from a global value chain perspective. We have taken the example of the **automotive industry**, where the value chain of producing a car (a final good) serves as the reference point of analysis. It could also be that a selected sector is an intermediary goods sector in which your starting 'perspective' is different. Using the data from the WIOD database, we will establish the relative importance of different intermediate goods and services in the production of a final good as well as the intermediate global linkages, as follows:

- We will select approximately 10 goods and services industries that are important (read provide inputs) in the value chain of a specific sector, based on their share of the total production costs of the final product (as a % of total output in the sector). Note that an exact match of the different value chain activities cannot be made with WIOD data and a proxy of types of goods and services is used⁴⁰. This is done both from the EU and the US perspective, which means that we will provide the overview of the relevant cost shares for intermediate inputs in both the EU and US, thus allowing us to identify possible divergences in costs of different goods and services for the production of a given final good;
- In turn, for each intermediate input, we will analyse the share of EU-28, US and rest of the world sourcing; in Figure 4.2 this is presented by the dark blue and red arrows (EU and US sourcing), by the purple rectangles (sourcing from within the EU-28 or from the US), and in the brown/yellow box arrows at the edges of the picture (intermediate inputs sourced from the rest of the world). Thus we will provide insight into the significance of the EU-US links in the value chain of the sector being assessed;
- In the next step we will consider the trade and trade-related provisions that could be subject of the TTIP negotiations. We will focus on those trade barriers (tariff and non-tariff barrier) that hamper trade in intermediate goods/services and in final products/services. Trade barriers in the picture are represented by. We will take into account the fact that intermediate goods and services may cross the ocean multiple times before a final good is sold either in the EU or in the US. By focusing on trade barriers from a GVC perspective, a number of trade barriers could play a role in hampering trade in final goods:
 - Trade barriers on trade in final goods and services in the sector (as identified in step 2);
 - Trade barriers on trade in intermediate products from interrelated sectors (as identified in step 2 in case the interrelated sector is also chosen for in-depth analysis).
- Since we know the importance of the EU US links of intermediary and final products (as compared to domestic or RoW sourcing as explained above), we can also infer the importance of a specific trade barrier identified. Trade barriers on trade in less-frequently traded goods or services should have less of an impact than trade barriers identified in more-frequently traded products. This allows us to assess and estimate the effects of such barriers on the competitiveness of the sector from a value chain perspective (in step 4). It is unrealistic to take into account all trade barriers affecting the value chain in the EU. We will thus only select the most significant trade barriers to study in more detail in the impact assessment (step 4).

WIOD includes 35 economic sectors, which by definition due to their level of aggregation will not always represent exact value chain activities.



4.3.4 Step 4: Sustainability Impact Assessment

The preparatory work performed in steps 1 to 2 (or 3⁴¹) will enable us to perform an impact assessment, using both quantitative and qualitative techniques. Having established the baseline of the sector on economic, social and environmental grounds (step 1) and having created the inventory of market access issues (step 2) allows us to assess the potential impact of removing certain trade barriers or adopting trade-related provisions in the TTIP. In the fourth step of the analysis, all results (economic, social and environmental) from the CEPR (2013) impact assessment at sector level, as well as other available data, will be thoroughly analysed and evaluated in order to establish the **sustainability impact assessment**. The analyses performed as part of steps 1-3 above will provide additional insights into the expected impacts of TTIP at sector level and will either provide further clarification about the CEPR (2013) sectoral results or explain expected deviations from the results based on our in-depth analysis. Secondly, the results from the **sustainability impact assessment**, together with the competitiveness baseline established in step 1 and the optional GVC analysis conducted in step 3, will be used to also produce a competitiveness impact assessment of TTIP on the sector under investigation.

Sustainability impact assessment

Economic impact assessment

The economic impact assessment will largely be based on the combination of two strands of analyses. Firstly, an analysis and critical review of the predicted economic effects by the CGE analysis provided in CEPR (2013) (as well as potentially other studies): the impact of the predicted change in trade flows, change in value added, change in employment and other indicators available in the CEPR (2013) assessment for the overall performance of the EU sector. Secondly, using Causal Chain Analysis on the most significant trade barriers identified in the sector in step 2, prioritised either by civil society input, sector expert input and/or the GVC analysis, the economic analysis also establishes the economic impacts beyond the quantitative indications given by the CEPR (2013) model. Depending on the type of trade barriers removed, the impact of the TTIP on (production) cost structures, innovative capacity, quality of products, competition, trade and related indicators will be established. The SME Survey will also be used to better understand the impact of the TTIP on SMEs in the EU. Also the potential effects on increased or reduced amount of investments through the incremental effect that TTIP could have on the investment decision will be assessed as part of this pillar of analysis (together with the concomitant indirect effects on social and environmental indicators, where relevant).

Social impact assessment

The impact assessment viewed from the social perspective focuses on the expected impacts from the identification of the potential removal of trade barriers (from step 2 and/or step 3) and the associated impacts on social indicators, including (but not limited to) **employment**, **skills**, **labour mobility**, **labour conditions**, **human rights**, **consumer protection** and **health and safety standards**.

The expected social impacts at sector level are likely to be largely indirect in nature since the direct effect of TTIP will work through the removal of trade barriers at sector level. The social impact assessment will focus on the identification of social issues that are directly related to changes in the EU market place due to the removal of trade barriers in a certain sector. Particular attention will be paid to the more 'intangible' impacts on health and consumer welfare that relate to approximation of standards or regulation. While comprehensive quantification of these effects is unlikely to be possible, taken the issues into consideration in a more qualitative manner in the synopsis of the

We reiterate that the execution of the third step of ESSA (GVC analysis) is not, strictly speaking needed, to conduct the impact assessment. The GVC supports a deeper competitiveness analysis.

impact assessment is important to provide the full picture on the expected sustainability impacts at sector level.

Environmental impact assessment

The environmental impact assessment will benefit from the additional overall analysis performed using the E3ME model and by the additional overall qualitative analysis (see section 3.3.3 and 3.3.4), as well as some of the environmental output indicators generated by the CEPR (2013) model and other CGE models (if relevant), such as CO₂ emissions. The extent to which the results from the additional overall environmental analysis can be used for the sectoral impact assessments is explained in section 3.3.5.

Similar to the social impact assessment at sector level, the environmental impacts from trade barrier reduction are indirect (unless a trade barrier is an environmental measure) and could potentially also have an opposite effect to the economic impact at sector level. In the environmental impact assessment, the sectoral outcomes from the E3ME modelling will be evaluated critically against the trade barrier assessment from steps 1-3 and additional environmental pressures from addressing trade barriers identified in step 2 or from stakeholder input will be taken into account in the environmental impact assessment. The environmental impact assessment will also identify where relevant pressures or impact on environmental indicators that can only be assessed qualitatively such as soil degradation, biodiversity, animal welfare and – if not possible quantitatively – waste generation and water quality pressures.

A summary of indicators resulting from the overall impact assessments (economic, social and environmental) that can be studied is listed in the table below. We have explicitly included the input from civil society or stakeholders since there might be additional indicators that are relevant to include and can be brought up during consultations.

Table 4.7 Possible impact assessment indicators at sector level

Economic	Social	Environmental			
Value added and output changes	Employment changes, high- skilled/low-skilled	Energy consumption changes (E3ME)			
Bilateral and overall trade changes	(Level of protection of) Human/consumer health and safety.	CO2 emissions (E3ME)			
Consumer/Producer price changes – if available	Decent Work, Labour Standards, Labour Rights.	Type of fuel use changes.			
Impacts on SMEs. Human Rights.		Waste generation, water demand, water quality, soil.			
Other relevant environmental pressures if relevant, including					
animal welfare, biodiversity.					
Relevant input from civil society on any of the above topics					

Competitiveness impacts

The final part of the impact assessment synthesizes the expected economic, environmental and social impacts from the sustainability impact assessment above with the competiveness baseline established in step 1 and, if relevant, the GVC analysis conducted in step 3. Even though the most likely factors that might drive a change in the competitive position of the EU sector from the TTIP are the removal of trade barriers, certain social or environmental provisions included might also change the competitive position of the EU industry. The outcomes of the impact assessment will be

screened for their impact on the competitive impact of the sector (or in more detail of the GVC if step 3 is provided).

Though indirectly the effect of the removal of certain trade barriers in the TTIP is already included in the CGE assessment of e.g. CEPR on sectoral level ⁴², the in-depth analysis conducted in this Trade SIA might give more detailed information on a sectoral level which warrants a further competitiveness analysis. In order to do so, we developed a framework to study in more detail the effect of addressing non-tariff barriers on the competitive position of a sector.

After the assessment of the relevant trade barriers (step 2), the products provided in the sector can be classified based on a competitiveness framework developed in the Ecorys study (2010) '*Nontariff measures in EU-US Trade investment: An economic analysis*'. The overview and knowledge of the EU GVC provides additional insight since the different activities performed in the value chain could be classified using the framework as well. The framework provides a simplified structure for analysis based on the categorisation of sectors according to 'relevant trade characteristics' and 'product(ion) characteristics', as follows:

1. Trade characteristics:

- a. Goods and services traded at distance: location of 'production' is unimportant. Development, production, and distribution of products in close proximity to the market is not necessary (significant) commercial presence within the market is not a pre-requisite for trade ⁴³;
- b. Goods and services traded at (geographical) proximity: location of 'production' is important. Development, production, and distribution can require being close to the market (e.g. transport costs, speed of delivery, and interaction with the client can be important). By implication, commercial presence within the market is required for trade to take place.

2. Product(ion) characteristics:

- a. <u>Standardised/scalable goods and services</u>: products are standardised (i.e. demand / product characteristics are the same across markets) and/or production processes are characterised by high level of fixed/sunk costs (e.g. large capital or R&D investment). Competition is focussed mainly on price (i.e. low costs / production efficiency are key drivers of competitiveness);
- b. <u>Customised/non scalable goods and services</u>: products are non-standard or customised (i.e. demand / product characteristics are segmented) and/or production processes are characterised by high intensity of specific assets (e.g. knowledge, skills, technology).
 Competition is focussed mainly on product 'quality' (i.e. innovation / product effectiveness are key drivers of competitiveness).

From the above, a simple typology of sectors from a trade / investment and competition / competitiveness perspective can be derived. This typology is presented in Table 4.8 below.



Changes in output and trade performance also reflect changes in competitive positions.

Note: even for products and services traded at distance, commercial presence may be important; for example provision of accompanying services (after sales, customer support, maintenance, etc.) supplied alongside goods.

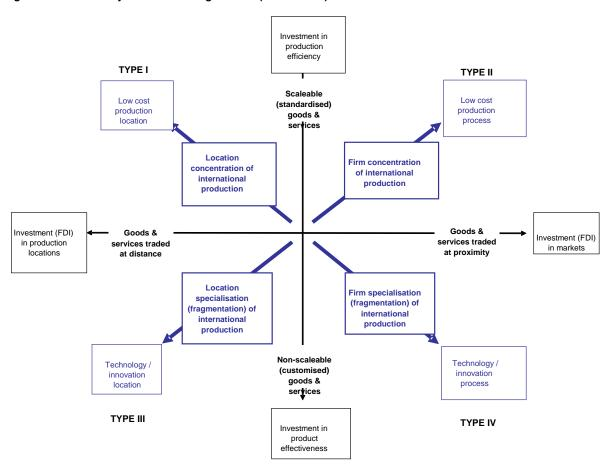
Table 4.8 Competitiveness typologies based on trade and product(ion) perspectives

		Trade characteristics			
		Trade at distance	Trade at proximity		
Product(ion) characteristics	Standardised / scalable	Type I Costs of production are key competitiveness driver: ⇒ production efficiency	Type II Cost of production and cost of delivery/supply (within market) are key competitiveness drivers: ⇒ production efficiency ⇒ supply efficiency		
Product(ion) c	Customised / non-scalable	Type III Product attributes (innovation, technology etc.) are key competitiveness drivers: ⇒ product effectiveness	Type IV Product attributes and quality of delivery/supply (within market) are key competitiveness drivers: ⇒ product effectiveness ⇒ supply effectiveness		

This competitiveness categorisation will help us determine the impact on the change in competitiveness of the sector due to TTIP. For each of the 'types', we can establish basic working hypotheses of the (*a priori*) outcomes of reduction in 'type-relevant' trade barriers in terms of shifts in the location of production and between producers/firms, as follows:

- Type I: removal of trade barriers favours the relative competitive position of lower cost
 production locations (i.e. increased geographical concentration of international production)
 resulting in increased cross-border movements of products. Increased investment in low cost
 production locations aimed at exploiting location-specific production efficiency;
- Type II: removal of trade barriers favours the relative competitive position of producers/firms
 with lower cost production process (i.e. increased firm concentration of production within
 international markets) and promotes the expansion of (foreign) commercial presence. Increased
 investment in international markets aimed at exploiting producer/firm-specific production
 efficiency;
- 3. Type III: removal of trade barriers favours locations with higher 'quality' production attributes (e.g. innovation, technology, design capacity). Tendency towards production location specialisation and fragmentation of international production resulting in increased cross-border movements of products. Increased investment in high 'quality' production locations aimed at exploiting location-specific production effectiveness;
- 4. Type IV: removal of trade barriers favours producers/firms with higher 'quality' production processes (e.g. innovation, technology, design capacity). Tendency towards firm specialisation and fragmentation of international production and expansion of (foreign) commercial presence. Increased investment in international markets aimed at exploiting production/firm-specific production effectiveness.

Figure 4.3 Possible trajectories following removal (or reduction) of trade barriers



For each of the four types outlined above, we can then establish basic working hypotheses on the relevance of different forms of trade barriers as illustrated in Table 4.9 below.

Table 4.9 Basic working hypotheses of different forms of trade barriers per type

	Type I	Type II	Type III	Type IV	
	Distance	Proximity	Distance	Proximity	
	Scalable	Scalable	Non-scalable	Non-scalable	
Trade Measures					
Measures (general) raising relative					
cost of supply to market (i.e. pre-	l limb	Low	Medium	Low	
border and border measures) of	High				
'foreign' producers.					
Measures (general) raising relative					
cost of supply within markets (i.e.	Medium	High	Low	Medium	
post-border measures) of 'foreign'	Medium				
suppliers.					
Cost reducing measures supporting	Lliab	Lliab	Low	Law	
'domestic' producers	High	High	Low	Low	
Technology / innovation measures	Variable		l limb	l li ada	
supporting 'domestic' producers	(R&D expenditures in total costs)		High	High	
Product-specific standards (e.g.	NA a dissa	1	l limb	N A o alicens	
divergence of standards)	Medium	Low	High	Medium	
Market-specific standards (e.g.		NA - d'asse	NA - diam-	115-4	
consumer protection)	Low	Medium	Medium	High	

	Type I	Type II	Type III	Type IV
Investment Measures				
Restrictions on foreign ownership	Low	High	Low	High
Protection of IPR - products (patents		1	l limb	I II ada
etc.)	Low	Low	High	High
Protection of IPR - knowledge			NA a alla com	115-4
(copyright etc.)	Low	Low	Medium	High

Using the input from stakeholders, additional interviews with external sector experts and sector experts as part of the study team, we will apply causal chain analysis and the frameworks outlined above to arrive at the impacts on competitiveness of expected changes in trade and trade-related provisions.

4.3.5 ESSA Step V: Synthesis and policy recommendations

In conclusion, there are multiple aspects of the TTIP – with various economic, social, environmental objectives – that could impact on competitiveness of EU sectors. This impact could take the form of enhancing / diminishing relative competitive situation of EU vis-à-vis US (or vice versa). But it may well play out between respectively the EU and the US vis-à-vis third countries.

The ESSA analysis performed in steps 1-4 above provides a solid basis for a broad and comprehensive understanding of the most important issues that could be impacted by TTIP. Since the economic impacts (e.g. on firms or in terms of consumer prices) do not always have to be in line with the social or environmental effects (which could be negative, while economic effects are positive), it is important to provide a synthesis and concluding section on the possible trade-offs involved in removing trade or trade-related barriers in sectors through the TTIP. In this way, policy makers are able to make evidence based decisions, based on identified impacts across all sustainability dimensions.

It is important to note that the sustainable competitiveness dimension could also be used as a very rough classification of standards potentially included in the TTIP. Policy objectives can also be classified in economic, social and environmental dimensions. From the sector-specific analysis in general and competitiveness analysis in particular, we will draw policy recommendations for the negotiations and if warranted for flanking measures.



5 Consultation plan and stakeholders

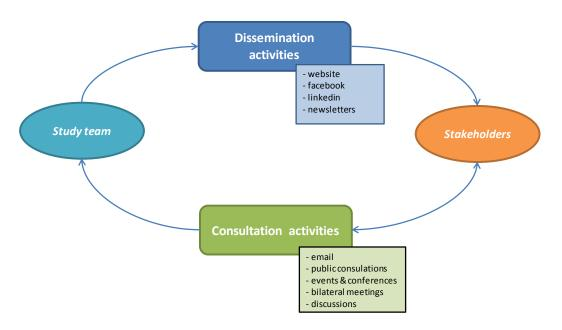
In this chapter we present our stakeholder consultation plan and targeted stakeholders, as key elements of this study. We start by introducing the consultation plan for this study. We then turn to presenting the (non-exhaustive) list of *relevant stakeholders* identified so far. The list is work in progress and will be continuously expanded, updated and/or adjusted as needed.

We then turn to the *activities conducted so far* before looking forward at the planning of further *activities and tools in development*. One such action will be to directly involve *small and medium sized enterprises (SMEs)* in the study.

5.1 Consultation plan

The consultation plan is based on two main types of activities: Dissemination and consultation. This division ensures that relevant information and important study findings and results will be available to the stakeholders and that their views and issues are taken into account.

The following diagram illustrates the interaction between the different activities, the specific tools through which we intend to implement the activities (in the boxes) and the actors. Underneath the diagram the aims of the two main activities are described in greater detail, while in the following sections (5.3 and 5.4) the different tools are further explained.



Dissemination activities

In order to communicate the main study issues, news and deliverables we have created the necessary environment to effectively disseminate information.

Dissemination activities aim to raise awareness and inform stakeholders of the latest developments in the study and how to get involved. Such activities are key in order to not only inform stakeholders of the existence of the study itself, but also to keep them updated about the latest developments

and important outcomes and results. Due to the nature of dissemination activities we consider dissemination an *outward* activity.

Consultation activities

The consultations should also include more interactive engagement with the stakeholders and the wider community. For this reasons several tools have been / will be developed and set-up with the aim to **promote dialogue on the TTIP** among its key stakeholders.

This will be achieved by creating platforms where stakeholder opinions and issues are clearly taken into account and which facilitate the exchange of ideas between the study team and stakeholders as well as among stakeholders.

We consider these activities as *inward* activities since the opinion and views of the stakeholders are brought in to enrich the study by informing our analyses and the various selection moments in the study.

5.2 Relevant stakeholders

We have identified a total of 458 stakeholders that could be of interest for this study. Out of those we have selected a total of **332 stakeholders to be contacted** ⁴⁴. The full list can be found in Annex A.

It should be noted at this point that this is a working list with the aim of being as inclusive as possible. Therefore if stakeholders are identified or contact us with a serious interest in the study they will of course be included.

The team therefore welcomes suggestions for other stakeholders to include and will actively continue to expand the list in order to ensure that all sides (business, environmental, social and other) are represented sufficiently and in a balanced manner.

In the table below we illustrate the distribution of the different stakeholders that have already been contacted, or that have contacted us:

	Number of stakeholders			
	EU	US	Transatlantic	
Business/industry	230	2	3	
Environmental	29	2	1	
Social	45	1	2	
Other	28	5	6	
Total (focused)	332	10	12	

On top of the active engagement with these stakeholders, we have started to engage in a bilateral contact with several stakeholders from each of the four categories. For more information please see 5.3.



68

The remaining were often national members of other umbrella organisations already included.

5.3 Consultation activities conducted to date

We have so far created the necessary facilities in order to perform dissemination activities as well as the first tools to engage in consultations ⁴⁵.

Dissemination activities

The following dissemination tools have already been developed and are operational:

1. Website

We have designed and created a specific website for this study that can be found on: http://www.trade-sia.com/ttip/

The website has been designed as an overall introduction to the study, as well as the TTIP more generally. It also functions as a central reference point, from where any relevant outputs of the study can be downloaded and where (in a later stage) discussion can be facilitated by the team. Below is a screen shot of the website that is already online.

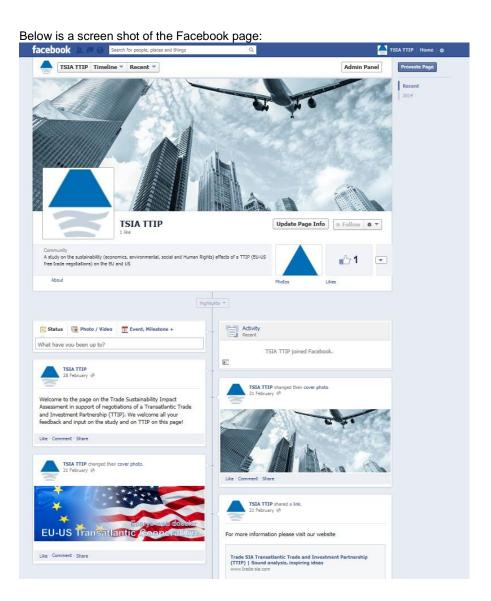


2. Facebook

We have created a dedicated page on Facebook that functions as an extension of the website, highlighting the main news and updates on the study and linking its members to additional sources of information regarding the TTIP. Moreover, members of the page can leave comments and engage in discussions. We will encourage stakeholders to use and follow the website by inviting them to "like" it. The page can be found at: https://www.facebook.com/pages/TSIA-TTIP/1393067380960562?ref=hl.



For more information on the two different activities please see chapter 5.3.



3. Newsletter

The newsletter has already been a crucial instrument in alerting all the stakeholders to the study, introducing its aims and inviting stakeholders to submit contributions. We envisage the regular publication of the newsletter and will send it to our stakeholder on the mailing list.

The newsletter is another extension of the website with a specific function to update and raise awareness. Below is the first page of the first newsletter from February 2014 (a full copy can be found at the download section of the website):



Trade Sustainability Impact Assessment Transatlantic Trade and Investment Partnership (TTIP)

Newsletter February: An invitation to interact

Ecorys has been contracted by the European Commission to conduct an independent study on the economic, social and environmental effects of concluding a possible Transatlantic Trade and Investment Partnership (TTIP). This aim of this so-called Trade Sustainability Impact Assessment (Trade SIA) is to assess how trade and trade-related provisions likely to be negotiated by the EU and US negotiators of TTIP could affect economic, social and environmental issues in the EU and the US. A crucial element of this independent study is interacting with stakeholders to disseminate results and obtain inputs for the analysis.

By means of this first newsletter, we therefore would very much like to invite you to engage in a dialogue with us throughout the study on the likely effects of this trade and investment agreement between the two largest trading nations in the world.

We already welcome your feedback!

Due to the importance of the sector analysis in better understanding the detailed impacts of the TTIP, an objective framework for selecting the sectors that will be studied in the Trade SIA has been put in place. One important criterion that guides the selection of sectors for an in-depth study is the input we receive from stakeholders That is why we like to ask you to provide us with feedback on which sectors should be studied more thoroughly in this study. Let us know based on the table on the next page:

- Which of the (sub)sectors should we focus on in the study on (max 3!);
- Why? Describe expected economic, social or environmental impacts

You can provide your feedback through our <u>TSIA TTIP website</u> or via e-mail (<u>tsia-ttip@ecorys.com</u> Provide your feedback before 24 February 2014 in order for it to be taken into account!

Background of the study and timeline

Negotiations on an ambitious trade and investment agreement between the EU and the US started in July 2013. The fourth negotiating round will start on March 10th. After the official launch of the negotiations, the EC commissioned a study to provide support to the negotiations in the form of the Trade SIA. The economic analysis of this Trade SIA is based on the results presented in an earlier study for the EC, Reducing Transatlantic Barrier to Trade and Investment: An Economic Assessment by CEPR (2013)¹. The Trade SIA will not provide new econometric estimates of the overall economic results, but will provide more insights into the social, environmental and human rights effects of the agreement. Additionally, there will be a strong focus on studying the effects on a few selected sectors in more detail. The study will be conducted over the course of 2014, while at all times making sure that insights and findings feed the negotiations of the agreement in the form of recommendations. The provisional timeline of the study indicates that the inception report (incl. the selection of sectors) will be published in March, the publication of the interim report in July and the draft final report in November of this year.





CORYS 📥

Consultation activities

So far we have operationalized the following tools (with others being prepared):

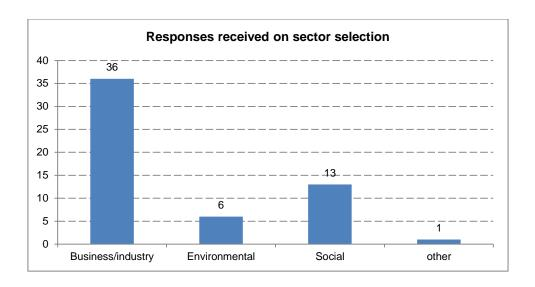
Dedicated email

We have created a specific email address that is monitored by the study team and that functions as a central contact point for all stakeholders for this study. The address is: tsia-ttip@ecorys.com.

The email is the easiest form of communication for our stakeholders and allows for comments, questions as well highlighting relevant sources. The consultation team responds to every email and keeps a log of all the issues and questions coming in. The latest log can be found in Annex B "Input from civil society".

As of the 8th March we have received a total of 56 responses, all of which have been replied to.

From the graph below it becomes clear that business/industry stakeholders have been the most active in commenting on the first newsletter, together with social stakeholders.



5.4 Activities and tools in development

While several tools have already been developed and are operational, we will continue to both develop these existing tools further and to develop new tools to further facilitate and complement the process.

Dissemination activities

The specific tools used in the performance of these activities have already been explained in the previous section (5.2). In addition to these tools, we will set up a LinkedIn account dedicated to the study.

LinkedIn

Much like the Facebook tool, we envisage to set up a LinkedIn TTIP page, to reach and allow those without Facebook, or with a preference for LinkedIn to participate as well. The LinkedIn account will also function as an extension of the website, providing latest news, updates and relevant links. It will be one of the platforms that will facilitate stakeholder *discussions* and debate.

Consultation activities

Besides the dedicated email address we intend to use the following additional tools for consultation:

1. Public consultations

Two meetings will be organised by the European Commission, where we will present and discuss first the inception report and then the draft final report.

In addition we intend to attend stakeholder meetings organised by the European Commission DG Trade, such as the one held in Brussels on the 12th March in an observer role, recording the positions of different stakeholders. Attending such meetings will allow the team to meet directly with the stakeholders that most actively communicate with also the European Commission on the TTIP. This way we can ensure that they are also kept informed about the latest developments of our study, as well as directly hear their opinions, issues and interact with them (e.g. invite them for face-to-face interviews).

2. Events and Conferences

During the inception phase we have already attended several (non-DG Trade organised) events and conferences. Such meetings present an opportunity to not only introduce our

general study to a new audience, but in a similar way to reach out to new / different stakeholders.

We intend to attend more such strategic events and conferences in order to expand and deepen our stakeholder coverage, possibly hear new / different views and perspectives and engage in direct interaction with such stakeholders.

3. Bilateral meetings

It is of particular importance to get a balanced and in-depth perspective on the different (possibly opposing) views and opinions on the TTIP. Therefore bilateral face-to-face meetings and discussions will be organised with a balanced and representative number of stakeholders (to be defined in the course of the study, depending on the analysis). We have already begun a series of direct meetings with several stakeholders as a way to gather their initial inputs. From the first interviews we have been able to already gather a significant amount of detailed information, and have managed to increase stakeholder interest to participate in the study process, and the TTIP negotiations in general.

We intend to continue with such meetings throughout the study as additional information gathering.

4. Discussions

We intend to create several platforms (e.g. on the website, our Facebook page and Linkedln), where discussion between the stakeholders amongst themselves as well as the study team can take place.

To start a discussion the study team might place a specific question or an issue on e.g. the website and invite stakeholders (possibly through other channels, such as email or the newsletter) to comment on the question or issue and engage in the further discussion. ⁴⁶ There would be a codex and oversight of acceptable comments to ensure that the discussion stays on track of the question/issue.

Such discussions are an effective way for the team to gather a wide spectrum of answers on specific issues and respond to them in a public manner for many stakeholders to benefit from. It is also chance for the stakeholders to interact with each other on the subject further encouraging stakeholder interaction.

5.5 Small and medium sized enterprises (SMEs)

Involving SMEs in the study and assessing the TTIP impact on these businesses is important as SMEs represent a major part of the economy in both the EU and the US. Therefore, we will make sure that SMEs are sufficiently represented in our general stakeholder consultation process, including the public meetings in Brussels and online discussions on our social media.

However, the most important tool for obtaining knowledge about SMEs and the expected TTIP impact on them is the SME survey, which has been tested and improved during previous and



The technical arrangements how to do so are currently being explored. A technically easy solution is to allow the stakeholder to submit their comments through their Facebook or LinkedIn account that would be then collected by the website and shown there.

ongoing Trade SIAs⁴⁷. Figure 5.1 below shows a screenshot of a previous SME survey in the context of the EU-Morocco and EU-Tunisia DCFTA respectively.

The questionnaire for the SME survey can be found in Annex D. For dissemination of the survey and collecting the data, we will use the online survey tool of CheckMarket. ⁴⁸ Ecorys has successfully implemented many online surveys in the past with this commonly used tool.

Several measures will be taken to maximise the response rate:

- The opening page will clearly explain the background of the study and the purpose of the SME survey. It will emphasize the relevance of the project and of filling in the questionnaire, and thereby encourage SMEs to fill out the online survey. The opening page will also emphasize the anonymous and confidential character of the questionnaire;
- The number of questions will be limited, in order to minimize the risk of partially filled questionnaires;
- Predominantly, the questions will have a 'closed' character (multiple choice questions). This
 increases comparability of the results and makes it easier and faster to fill in for the
 respondents;
- We will ensure utmost confidentiality;
- The responses on the survey will be monitored closely so that additional mailings to nonrespondents can be made timely. Sufficient time will be planned for the participants to respond to the first request and the reminder.

Figure 5.1 Screen shot of the welcome page of the previous online SME survey



English 🗸

SME Survey in the context of the DCFTA EU-Morocco and EU-Tunisia

About the study and purpose of this survey

The European Union (EU), Morocco and Tunisia are currently negotiating (or preparing the negotiations in the case of Tunisia) a Deep and Comprehensive Free Trade Area (DCFTA) between the EU and Morocco and Tunisia respectively. The aim of these future agreements is to lower barriers to trade between the countries involved and thereby increase trade and investment. Specifically for your business, this could imply a lowering of import tariffs that foreign companies have to pay on your export products, or a lowering of tariffs on the products you import. It could also mean that you have to adjust your production process according to EU health and safety requirements.

The European Commission requested Ecorys to carry out a Trade Sustainability Impact Assessment (TSIA) to analyse what the effects of concluding this agreement might be for the EU and Moroccan and Tunisian economies. This study will serve as input for the negotiations.

Specifically, part of the study focuses on the impact of the DCFTA on small and medium sized enterprises (SMEs). The input of SMEs with experience or interest in the EU-28, Morocco and/or Tunisia is of vital importance for this analysis. Therefore we would like to ask you to share your opinions and experiences by filling out this survey tool.

It will take some 10 minutes to fill out the survey. The information will be treated as strictly confidential and anonymous. Information will be used for the analysis, but no reference to the interviewee will be made in reports. We would like to ask you to be as specific as possible in your answers. In case anything is unclear to you or you would like to receive additional information, please contact Corine Besseling (corine.besseling@ecorys.com). Please send back the answers before 18th of August 2013. We thank you in advance for filling out the survey.

Start

This is a preview, NO results will be recorded.

Powered by CheckMarke



⁴⁷ Trade SIA EU-Morocco/Tunisia, Trade SIA EU-Egypt/Jordan.

^{48 &}lt;u>https://www.checkmarket.com/.</u>

The survey link will be disseminated by DG ENTR through an SME Panel, that runs through the partner network of Enterprise Europe Network (EEN). EEN has partners in the EU as well as in the US. In total this network consists of about 600 private sector support organisations. These organisations are asked to forward the survey link to the SMEs in their region. Furthermore, Ecorys will clearly communicate the survey link in the Newsletters, on the dedicated website and on social media.

Immediately after approval of the questionnaire, we will design the online tool and launch the online survey, so that it will be open throughout the largest part of the study and a maximum of responses can be received. In the interim technical report, we will give an update on the responses received until then. In the final report, the survey responses will be fully integrated in the sector analyses.

It should be noted that the official EU size class definition of SMEs differs from the US definition ⁴⁹. In the US, SMEs include companies with up to 500 employees or more in specific sectors, while in the EU the cut-off is at 250 employees. For the analysis, we will take the EU definition. By including a question about number of employees, we will be able to categorise the responding companies correctly.

ECORYS 🌲

http://ec.europa.eu/enterprise/policies/sme/facts-figures-analysis/performance-review/files/supporting-documents/2013/annual-report-smes-2013_en.pdf.

6 Planning and deliverables

6.1 Planning

In Table 6.1 below, we provide a preliminary outline of the planning of the remainder of the study (and most important upcoming dates).

Table 6.1 Planning of the study

Activity	Leaders	Deadline
Kick-off meeting	EC and Ecorys	4 February 2014
Minutes kick-off meeting for steering committee	Ecorys	11 February 2014
Draft inception report	Ecorys	17 March 2014
Online publication of draft inception report after approval by EC	Ecorys	26 March 2014
Steering committee meeting	EC & Ecorys	1 April 2014
Civil society dialogue (debriefing 4 th round and SIA)	EC & Ecorys	1 April 2014
Revised draft inception report (final inception report)	Ecorys	15 April 2014
Approval inception report	EC	28 April 2014
Draft Interim Technical Report	Ecorys	July 2014
Online publication of draft interim technical report after approval by EC	Ecorys	July 2014
Revised draft interim technical report	Ecorys	August 2014
Approval interim technical report	EC	September 2014
Draft Final Report	Ecorys	November 2014
Online publication of draft final report	Ecorys	November 2014
Civil society dialogue	EC & Ecorys	November 2014
Revised draft final report	Ecorys	December 2014
Approval revised draft final report	EC	December 2014
Delivery of final report (paper version)	Ecorys	December 2014

6.2 Expected content for the future deliverables

The Trade SIA on TTIP foresees the publication of two additional reports until the end of the project: an interim technical report (including preliminary findings) and a final report. The suggested content of the two reports are given below.

6.2.1 Interim technical report

- A short executive summary including the main findings
- Preliminary results on the visa waiver gravity estimations
- A short case study on the effects expected on Turkey, depending on the availability of the CGE results in the interim phase
- Concise overview of overall economic results, based on amongst others CEPR (2013), for the EU-28, the USA and relevant third countries (in particular developing countries);



- Additional quantitative analysis of social CGE results and additional welfare analysis. Also
 reporting of results on complementary qualitative analysis on the three cases studies proposed;
- Assessment of the impact of TTIP on human rights starting with the CEPR results and assessing those human rights most likely to be affected by the agreement;
- Analysis of the environmental effects of TTIP through a combination of quantitative analysis
 on air pollution with the E3MG model and a more qualitative analysis for other environmental
 indicators, including a specific focus on environmental goods and services;
- Progress and preliminary results on the sectoral in-depth analysis, providing the first draft for Steps 1, 2 and 3 (if applicable) of the ESSA;
- A comprehensive overview of the inputs received from external stakeholders to feed the social, environmental, and Sectoral TSIA of the study.
- Preliminary results on the SME survey
- A roadmap that establishes a work-plan towards the final report.

The report will be maximum 200 pages long, excluding annexes.

6.2.2 Final report

- An executive summary detailing the main findings of the study
- A description of the Trade SIA methodology used, including the methodology for Phase 3
- A short case study on the effects expected on Turkey, depending on the availability of the CGE results in the final phase
- Concise overview of overall economic results, based on amongst others CEPR (2013), for the EU-28, the USA and relevant third countries (in particular developing countries);
- The full results on the sectoral impact assessments as described in chapter 4
- The final results obtained from the SME survey
- A set of policy recommendations; and flanking policy measures (negotiation-related as well
 as broader policies) that may mitigate negative impacts identified in the analysis and enhance
 positive and sustainability impacts. These flanking measures may relate to internal policy,
 capacity building or international regulation;
- A final overview of potential impacts on an overall level for the social, environmental and human rights analyses, based on both the additional quantitative and qualitative exercises.
- An extensive overview of the implementation of the stakeholder consultation plan:
 - Outline of contacts in the EU and the US
 - Overview of attended conferences, meetings and presentations
 - Overview of interviews and ad-hoc meetings with selected stakeholders
 - Overview of the feedback received and use of digital consultation channels
- Conclusions
- A briefing note of maximum 2 pages including the methodology, main findings and conclusions

The final report will have a maximum of 200 pages, excluding annexes.

List of references

- Centre for Economic Policy Research, 2013, *Reducing Transatlantic Barriers to Trade and Investment: An economic assessment*, London
- Commission staff working document SEC, 2012, 91 final, Operational Guidance for Assessing Impacts on Sectoral Competitiveness Within the Commission Impact Assessment System
- Ecorys, 2007, Trade Sustainability Impact Assessment for the FTA between the EU and Ukraine within the Enhanced Agreement, Rotterdam
- Ecorys, 2012, Study on "EU-US High Level Working Group", Rotterdam
- EEA, 2011, Hazardous substances in Europe's fresh and marine waters. An overview. No 8/2011
- European Commission, 2006, Agriculture and the Environment, Factsheet
- European Commission, 2006, Handbook for Trade Sustainability Impact Assessment
- European Commission, 2010, EU energy trends to 2030, update 2009
- European Commission, 2013, Commission staff working document: Impact Assessment Report on the future of EU-US trade relations, Strasbourg, 12 March 2013, SWD(2013) 68 final
- European Commission, 2013, The Economic Benefits of the Natura 2000 Network
- European Parliament and The Council of the European Union, Directive 2008/50/EC of the European Parliament and of the Council of 21 May 2008 on ambient air quality and cleaner air for Europe, Official Journal of the European Union, L152/1
- Eurostat, 2012, LUCAS: The EU's land use and land cover survey
- Felbermayr, G. et al., 2013, *Dimensionen und Auswirkungen eines Freihandelsabkommens zwischen der EU und den USA*, München
- Francois & Pindyuk, 2013, Consolidated Data on International Trade in Services v.8.8. IIDE Discussion Paper 2013001
- Francois, J., Pindyuk, P., 2011, Model Simulations for Trade Policy Analysis: the impact of potential trade agreements on Austria, 2010/2011 No. 5
- Gagliardi, D., 2013, A Recovery on the Horizon, Annual Report on European SMEs 2012/2013
- Genty, A., et al. ,2012, *Final Database of Environmental Satellite Accounts:* Technical Report on their Compilation. WIOD Deliverable 4.6.
- Kommerskollegium, 2012, *Potential Effects from an EU-US Free Trade Agreement Sweden in Focus*, 3.4.2-2012/00751-3
- Scientific Committee on Health and Environmental Risks, Scientific Committee on Emerging and Newly Identified Health Risks, 2008, Environmental impact and effect on antimicrobial resistance of four substances used for the removal of microbial surface contamination of poultry carcasses, Brussels
- Timmer, M., et al., 2013, Fragmentation, Incomes and Jobs. An analysis of European Competitiveness. GGDC Research Memorandum 130.
- Timmer, M.P., 2012, *The World input-Output Database (WIOD): Contents, Sources, and Methods,* WIOD working paper nr. 10.
- Transport & Environment, 2013, A fact-finding trip to the core of the Fuel Quality Directive
- Walker, S., 2009, *The Future of Human Rights Impact Assessments of Trade Agreements*, A Background Paperi for the Expert Seminar on Human Rights Impact Assessments of Trade and Investment Agreements, June 23-24, 2010 Geneva



Annex A: List of identified stakeholders

EU Stakeholders

Category of	Organisation
	Organisation
Category of stakeholders Business/industry	EUROPEAN ELECTRONIC COMPONENT MANUFACTURERS ASSOCIATION; EUROPEAN APPAREL AND TEXTILE CONFEDERATION; spiritsEUROPE; Bureau Européen de l'Agriculture Française; European Association of Internet Services Providers; Committee for European Construction Equipment; Confederation of European Community Cigarette Manufacturers; Association des Constructeurs Européens d'Automobiles; Association of Professional Wireless Production Technologies; EUROCHAMBRES – Association of European Chambers of Commerce and
	Industry; ASSUC- European Association of Sugar Traders; EUROCINEMA (Association de producteurs de cinéma et de télévision); CEMA - European Agricultural Machinery; COMITE EUROPEEN des FABRICANTS de SUCRE; European Patent Office; Insurance Europe; European Broadcasting Union - Union Européenne de Radio-Télévision AISBL; BUSINESSEUROPE; Industrial Ethanol Association; European Dairy Association aisbl; Zentralverband Elektrotechnik- und Elektronikindustrie e.V.; Federation of European Rice Millers; Representing the European Petroleum Industry; DIGITALEUROPE; European Cocoa Association; The International Federation of Inspection Agencies; Freshfel Europe - the forum for the European fresh fruits and vegetables chain; CIRFS: European Man-made Fibres Association; European Telecommunications Network Operators' Association; European Committee for Standardization; Comité Européen des Entreprises Vins; CECED (European Committee of Domestic Equipment Manufacturers); International Trademark Association; European Organisation for Security; European Producers Union of Renewable Ethanol; FoodDrinkEurope;
	 International Federation of Reproduction Rights; TUSIAD; European Biodiesel Board; Association des Constructeurs Européens d'Automobiles. European Banking Federation;

Category of	Organisation		
stakeholders			
	European Services Strategy Unit (funded);		
	EUROPEAN SERVICES FORUM;		
	Association de l'Aviculture;		
	EUROPEAN ASSOCIATION OF DAIRY TRADE;		
	FoodServiceEurope;		
	European Federation of Origin Wines;		
	ASSOCIATION EUROPÉENNE DU COMMERCE DE FRUITS ET LÉGUMES DE		
	L'UE;		
	Agriculture and Horticulture Development Board;		
	Union Européenne du Commerce du Bétail et des Métiers de la Viande;		
	European Generic medicines Association;		
	Comité Européen des Entreprises Vins;		
	• UNIFE;		
	EuroCommerce;		
	European Chemical Industry Council;		
	Central Europe Energy Partners;		
	Eucomed;		
	• CELCAA;		
	European Crop Protection Association;		
	Verband der Chemischen Industrie e.V.;		
	PROFEL - European Association of Fruit and Vegetable Processors;		
	Confédération Européenne des Associations de Petites et Moyennes Entreprises;		
	European Federation of Pharmaceutical Industries and Associations;		
	Fertilizers Europe;		
	European Round Table of Industrialists;		
	Federation of the European Sporting Goods Industry;		
	European Branded Clothing Alliance;		
	European Federation of Origin Wines;		
	AeroSpace and Defence Industries Association of Europe;		
	UEAPME aisbl European Association of Craft, Small and Medium-Sized		
	Enterprises;		
	Female Europeans of Medium and Small Enterprises – FEM;		
	EPSU European Federation of Public Service Unions;		
	Airports Council International Europe;		
	Confederation of European Paper Industries;		
	European Aggregates Association;		
	European Apparel and Textile Organisation EURATEX;		
	International Association of Users of Artificial and Synthetic Filament Yarns and of		
	Natural Silk;		
	European Association of Mining Industries;		
	Acetyls Sector group;		
	Active Pharmaceutical Ingredients Committee;		
	European Association for the Protection of Encrypted Works and Services;		
	European Confederation of Iron and Steel Industries;		
	European Construction Industry Federation;		
	European Coordination of Independent Producers;		
	European Federation of Cleaning Industries;		
	European Industrial Minerals Association; Ellated Bahatian		



Union and the United States of America

EUnited Robotics;

Trade Sustainability Impact Assessment comprehensive trade and investment agreement between the European

Category of Organisation stakeholders ORGALIME; European Small Business Alliance; Bio-based Industries Consortium; European Association of the Machine Tool Industries; Council of European Employers of the Metal, Engineering and Technology-Based Industries; The European region of the International Co-operative Alliance; Young Entrepreneurs for Europe; European Confederation of Junior Enterprises; European Family Businesses; European Association for Bioindustries; European Federation of Biotechnology Section of Applied Biocatalysis; Lighting Europe; European Committee for Electrotechnical Standardization; European Aluminium Association; European Power Tool Association; European Diisocyanate and Polyol Producers Association; European Federation of Foundation Contractors; European Automobile Manufacturers' Association; UNIFE -The European Rail Industry; European Furniture Manufacturers Federation; ECCIA: CECRA: Fédération Internationale du Recyclage; Plastics Recylers Europe; Independent Retail Europe; European Retail Round Table; Direct Selling Europe AISBL; Ecommerce Europe; European DIY Retail Association; European Franchise Federation; European Association of Chemical Distributors: European Competitive Telecommunications Association; European Textile Collectivities Association; European Association of Fashion retailers; European Control Manufacturers Association; European Brands Association; Association of European manufacturers of sporting ammunition; European Federation of the Footwear industry; European Federation of woodworking industries; Cerame - Unie; Confederation of European Paper Industry; European Association of Automotive suppliers;

82

Digital Europe - ICT and consumer electronics industry association;

Association of European Heating Industry; European Industrial Gases Association;

European Telecommunications Standards Institute;

Eurometal;

Category of stakeholders	Organisation
	Eurometaux;
	European Satellite Operator's Association;
	Eurospace - Trade association of the European space industry;
	European Aerosol Association;
	GIRP - European Association of Pharmaceutical Full-time wholesalers;
	IMA Europe - Industrial Minerals Association;
	MARCOGAZ;
	Primary Food Processors;
	Association of European Airlines;
	European Travel Agents' and Tour Operators' Associations;
	European Travel Commission;
	European Federation for Farm and Village Tourism EuroGites;
	Confederation of National Hotel and Restaurant Associations in the EC and EEA;
	European Federation for Construction Chemicals;
	European Committee of Environmental Technology Suppliers Association;
	European Federation of National Associations of Water and Waste Water Services;
	European Business Services Round Table;
	• CEN-CENELEC;
	• CEMBUREAU;
	Glass Alliance Europe;
	ENPA European Newspaper Publishers' Association;
	Family Business Network International;
	• CEFIC;
	Nanofutures;
	European Builders Confederation;
	European Federation of Engineering Consultancy Associations;
	European Property Federation;
	European Concrete Paving Association;
	Union Européenne des Promoteurs-Constructeurs;
	• EURISY;
	European Association of Mutual Guarantee Societies;
	• EPRA;
	European Generic Medicines Association (EGA);
	European Bioplastics e.V.;
	IFIEC Europe;
	EURATEX;
	EUROPIA – European Petroleum Industry Association;
	EU-China Link;
	Ebay;
	European Union of Wholesale with Eggs, Egg Products, Poultry and Game;
	FTI Consulting;
	• ETNO;
	Cane Sugar Producers of the French Outermost Region La Réunion.
	COPA COGECA
	CLITRAVI
	FEDIOL
	COABISCO
	Brewers of Europe
	European Smoking Tobacco Association



Category of Organisation stakeholders MAIZ'EUROP' **VDMA European Boating Industry European International Contractors** Cosmetics Europe European Coordination Committee of Radiological, Electromedical and Healthcare IT Industry European Diagnostic Manufacturers Association **European Plastics Converters** European Tyre & Rubber Manufacturers' Association **European Leather Association** CEI-Bois European Federation of the Plywood Industry FEVE - the European Container Glass Federation Euroalliages Motorcycle Industry in European Commission European Ships and Maritime Equipment Association Toys Industry of Europe Seldia - the European Direct Selling Association Association of Poultry Processors and Poultry Trade in the EU countries **European Generics Association** Eurométaux **FRUCOM** Association for Financial Markets in Europe The Law Society of England & Wales BDEW German Association of Energy and Water Industries Federation of German Industries (BDI) Austrian Federal Economic Chamber Polish Chamber of Chemical Industry European Social Insurance Platform (ESIP) Association of the European Self-Medication Industry Bureau Europeen de l'Agriculture Française **European Farmers** Confederação Nacional das Cooperativas Agricolas e do Credito Agricola de Portugal Wikimedia Deutschland European Milk Board European University Association Breiz Europe Verband Kommunaler Unternehmen Confederation of Danish industry Irish Co-operative Organisation Society Confederazione Cooperative Italiane Japan Business Council in Europe International Association of Oil & Gas Producers Aqua Publica Europea **European Visual Artists**

Bundesarbeitsgemeinschaft der Freien Wohlfahrtspflege

Turkish Exporters' Assembly (TİM)

Category of stakeholders	Organisation
	The Union of Chambers and Commodity Exchanges of Turkey (TOBB)
Environmental	Bellona Europa;
	Eurogroup for Animals;
	Friends of the Earth Europe;
	International Fund for Animal Welfare;
	European Environmental Bureau;
	Humane Society International;
	Compassion in World Farming;
	WWF European Policy Programme;
	World Society for the Protection of Animals;
	Transport and Environment (European Federation for Transport and Environment);
	European Society for Biomaterials;
	European Technology Platform for Sustainable Chemistry;
	European Council for an Energy Efficient Economy;
	European Alliance of Companies for Energy Efficiency in Buildings;
	HELIO International:
	 International Network for Sustainable Energy;
	European Water Association;
	European Federation of Clean Air and Environmental Protection Associations;
	European Renewable Energy Council;
	Fédération Européenne des Activités de la Dépollution et de l'Environnement;
	Megtec Environmental;
	European Environmental Bureau;
	• Greenpeace;
	• CCAP-EU;
	European Alliance to Save Energy (EU-ASE).
	Client Earth
	Centre for International Environmental Law
	OCEANA
	Arche Noah
Social	European Public Health Alliance;
Occiai	International Trade Union Confederation:
	CEEP - European Centre of Employers and Enterprises providing Public Services;
	EUROPEAN TRADE UNION CONFEDERATION;
	Oxfam solidarité:
	Verbraucherzentrale Bundesverband:
	Platform of European Social NGOs;
	LO - The Swedish Trade Union Confederation:
	Confédération des Syndicats Chrétiens;
	-
	Heinrich Böll Stiftung e.V.; Bundesarbeitskammer Österreich;
	British Medical Association:
	· ·
	Troops, various visualises record Zalazeneging Timmi,
	Cloriding Floatin Action and Land,
	Fondazione Giacomo Brodolini; ARRODEV:
	APRODEV; Europadrop
	• Eurocadres;
	UNI Europa; The Supposed Markons' Fordereties.
	ETF European Transport Workers' Federation;

Category of	Organisation
stakeholders	
	European Federation of Food, Agriculture and Tourism Trade Unions;
	European Confederation of Executives and Managerial Staff;
	Confederation of National Associations of Tanners and Dressers of the European
	Community;
	European Chemical Employers Group;
	European Federation of Accountants and Auditors for small and medium-sized
	enterprises;
	European Council of Civil Engineers;
	European Association of Electrical Contractors;
	European Federation of Trade Unions in Food, Agriculture and Tourism sector;
	CECODHAS - Housing Europe - European federation of public, cooperative and
	social housing;
	European Arts and Entertainment Alliance;
	European Confederation of Police;
	European Federation of Building and Woodworkers;
	European Federation of Journalists;
	European Federation for Industry and Manufacturing workers;
	European trade union federation for services and communication;
	European Trade Union Committee for Education;
	Confederation of Christian Trade Unions;
	European Trade Union Confederation.
	European Alcohol Policy Alliance
	Finance Watch
	Centre national de coopération au développement
	Austrian Federal Chamber of Labour
	Swedish National Trade Unions
	International Federation of Reproduction Rights Organisations
	Health Action International
	Transparency International Liaison Office to the European Union
Other	airwatch (funded);
	Quaker Council for European Affairs;
	Transatlantic Consumer Dialogue;
	European Economic and Social Committee (EESC);
	Bureau Européen des Unions de Consommateurs;
	European Digital Rights;
	European Policy Centre;
	Beryllium Science & Technology Association;
	European Association for the Co-ordination of Consumer Representation in
	Standardisation;
	Euro Coop - European Community of Consumer Cooperatives;
	European Quality Association for Recycling;
	European Factories of the future and research association;
	Synesis / Kilometro Rosso;
	EMIRAcle European Manufacturing and Innovation Research Association;
	ERPC European Research Programme Consulting GmbH;
	Greenovate! Europe EEIG;
	• NEL;
	Central European Institute of Technology;
	FTP - Forest-based Sector Technology Platform;

86

Category of stakeholders	Organisation
	European Travel & Tourism Action Group;
	The European Consumer Organisation;
	European Privacy Association ASBL;
	EUMAT - European Technology Platform for Advanced Engineering Materials and
	Technologies (p/a KMM-VIN AISBL);
	European Association of Research and Technology Organisations;
	European Regions Research and Innovation Network.
	Human rights Watch
	European Risk Forum
	• SOMO

US Stakeholders

Category of stakeholders	Organisation
	 US Chamber of Commerce; American Chamber of Commerce.
Business/industry Environmental	ITAC 11 members Centre for International Environmental Law Sierra Club
Social	AFL CIO.
Other	 American Council of Consumer Interests; Consumer Federation of America; German Marshall Fund of the United States; Centre for Transatlantic Relations;
	 Harvard Business School; National Consumers League; Public Citizen.

Trans-Atlantic Stakeholders

Category of	Organisation		
stakeholders			
Business/industry	Transatlantic Policy Network;		
	Business Coalition for Transatlantic Trade;		
	American European Business Association.		
Environmental	• WWF.		
Social	Oxfam International;		
	Health Action Partnership International.		
Other	Human Rights Watch;		
	Consumer International;		
	Atlantic-Community.org;		
	Atlantic Council;		
	Transatlantic Consumer Dialog;		
	Trans-Atlantic Business Council.		

Annex B: Additional tables and figures

Table B.1 List of E3ME energy and environment classification

E3ME- 12 fuels	E3ME-22 Energy users	E3ME-6 Raw materials	E3ME- 16 Material
			Users
1 Hard coal	1 Power own use & transformation	1 Food	1 Agriculture
2 Other coal	2 Rest of energy branch	2 Feed	2 Mining
3 Crude oil	3 Iron and steel	3 Wood	3 Energy
4 Heavy fuel oil	4 Non-ferrous metals	4 Construction minerals	4 Food, Drink & Tobacco
5 Middle distillates	5 Chemicals	5 Industrial minerals	5 Wood and Paper
6 Other gas	6 Non-metallic minerals	6 Ores	6 Chemicals
7 Natural gas	7 Ore-extraction (non-energy)		7 Non-metallic Minerals
8 Electricity	8 Food, drink and tobacco		8 Basic Metals
9 Heat	9 Textiles, clothing & footwear		9 Engineering etc.
10 Combustible waste	10 Paper and pulp		10 Other Industry
11 Biofuels	11 Engineering etc.		11 Construction
12 Hydrogen	12 Other industry		12 Transport
	13 Construction		13 Services
	14 Rail transport		14 Households
	15 Road transport		15 Unallocated
	16 Air transport		16 Blank
	17 Other transport services		
	18 Households		
	19 Agriculture, forestry, etc.		
	20 Fishing		
	21 Other final use		
	22 Unallocated		

Table B.2 List of GTAP products and E3ME sectors classification

GTAP-57 products	E3ME-69 sectors	E3ME-43 sectors
Paddy rice	1 Crops, animals, etc.	1 Agriculture etc.
Wheat	2 Forestry & logging	2 Coal
Cereal grains nec	3 Fishing	3 Oil & Gas etc.
Vegetables, fruit, nuts	4 Coal	4 Other Mining
Oil seeds	5 Oil and Gas	5 Food, Drink & Tob.
Sugar cane, sugar beet	6 Other mining	6 Text., Cloth. & Leath
Plant-based fibers	7 Food, drink & tobacco	7 Wood & Paper
Crops nec	8 Textiles & leather	8 Printing & Publishing
Bovine cattle, sheep and goats,	9 Wood & wood prods	9 Manuf. Fuels
horses	5 Wood & Wood prous	
Animal products nec	10 Paper & paper prods	10 Pharmaceuticals
Raw milk	11 Printing & reproduction	11 Chemicals nes
Wool, silk-worm cocoons	12 Coke & ref petroleum	12 Rubber & Plastics

GTAP-57 products	E3ME-69 sectors	E3ME-43 sectors
Forestry	13 Other chemicals	13 Non-Met. Min. Prods.
Fishing	14 Pharmaceuticals	14 Basic Metals
Coal	15 Rubber & plastic products	15 Metal Goods
Oil	16 Non-metallic mineral prods	16 Mech. Engineering
Gas	17 Basic metals	17 Electronics
Minerals nec	18 Fabricated metal prods	18 Elec. Eng. & Instrum.
Bovine meat products	19 Computer, optical & electronic	19 Motor Vehicles
Meat products nec	20 Electrical equipment	20 Oth. Transp. Equip.
Vegetable oils and fats	21 Other machinery & equipment	21 Manuf. nes
Dairy products	22 Motor vehicles	22 Electricity
Processed rice	23 Other transport equipment	23 Gas Supply
Sugar	24 Furniture; other manufacturing	24 Water Supply
Food products nec	25 Repair & installation machinery	25 Construction
Beverages and tobacco products	26 Electricity	26 Distribution
Textiles	27 Gas, steam & air conditioning	27 Retailing
Wearing apparel	28 Water, treatment &supply	28 Hotels & Catering
	29 Sewerage & waste	29 Land Transport etc.
Leather products	management	
Mineral products nec	30 Construction	30 Water Transport
Manufactures nec	31 Wholesale/retail motor vehicles	31 Air Transport
Wood products	32 Wholesale excl. motor vehicles	32 Communications
Paper products, publishing	33 Retail excluding motor vehicles	33 Banking & Finance
Petroleum, coal products	34 Land transport, pipelines	34 Insurance
Chemical, rubber, plastic products	35 Water transport	35 Computing Services
Ferrous metals	36 Air transport	36 Prof. Services
Metals nec	37 Warehousing	37 Other Bus. Services
Metal products	38 Postal & courier activities	38 Public Admin. & Def.
Motor vehicles and parts	39 Accommodation & food	39 Education
Woldi verilcies and parts	services	
Transport equipment nec	40 Publishing activities	40 Health & Social Work
Electronic equipment	41 Motion picture, video, television	41 Misc. Services
Machinery and equipment nec	42 Telecommunications	42 Unallocated
Construction	43 Computer programming, info serv.	43 Forestry
Water transport	44 Financial services	
Air transport	45 Insurance	
Communication	46 Aux to financial services	
Financial services nec	47 Real estate	
Insurance	48 Imputed rents	
Business services nec	49 Legal, account, & consulting	
Pagragianal and other comittee	Services	
Recreational and other services	50 Architectural & engineering	
Public Administration, Defense, Edu., Health	51 R&D	
Dwellings	52 Advertising & market research	
Electricity	53 Other professiona	
Gas manufacture, distribution	54 Rental & leasing	
Water	55 Employment activities	

GTAP-57 products	E3ME-69 sectors	E3ME-43 sectors
Trade	56 Travel agency	
Transport nec	57 Security & investigation, etc.	
	58 Public administration & defence	
	59 Education	
	60 Human health activities	
	61 Residential care	
	62 Creative, arts, recreational	
	63 Sports activities	
	64 Membership organisations	
	65 Repair computers & personal	
	goods	
	66 Other personal services	
	67 Households as employers	
	68 Extraterritorial organisations	
	69 Unallocated/Dwellings	

Table B.3 Expert panel input on sector selection

Table B.3 Expert pa			nd human rights		Environmental	
Sectors	Impact	Impact HR	Comments	Impact	Comments	
Agriculture, Forestry and Fisheries	→	*	Highly protected in some sub-sectors and socially sensitive. Low mobility of labour and pressure on workers and farmers. Heterogeneity in EU in terms of size, structure, competitiveness warrants further analysis. Fear of lowering standards by consumers.	√ √	Given the protected nature of agriculture and its impact on land use this is important. Each of these is a basic sector with major environmental implications. Agriculture poses a number of water quality and climate risks, while stresses on forestry and fisheries affect key resources.	6
Other primary sectors				√ √	Cheap gas in the US has pushed coal and LNG into Europe. Use of coal and oil poses climate risks as well as stresses on water and air quality.	2
Processed foods	√ √	*	Sector highly protected (tariffs, NTBs) and competition between US and EU is high. Risk of	√	Will affect land-use issues and the food processing sector is a major user of water and	5

		Social a	and human rights		Environmental	
		Impact				
Sectors	Impact	HR	Comments	Impact	Comments	
			pressure on workers (wages,) with heterogeneous labour conditions inside EU. Additionally, fear of lowering standards by consumers. Food safety concerns need to be addressed via enhanced SPS procedures and standards.		generates waste.	
Other manufactures	✓		More competitive pressures on labour expected.	√	Non-metallic minerals is one of the most energy-carbon intensive sectors. Waste and water pressures largely controlled in the EU.	2
Wood and paper products				√	Energy-intensive and there might be issues to do with sustainable forestry, but probably not priority. Also contributor to water pollution.	1
Chemicals	✓		More competitive pressures on labour and localisation of plants expected.	√ √	Currently US firms have a large advantage due to low energy prices and large pollutant source.	3
Metals and metal products	✓		More competitive pressures on labour in a regressive sector. Sectorial unemployment.	✓	Energy and carbon-intensive sector.	2
Motor vehicles	44		More US competition will be expected and competition with emerging countries (incl. Korea) intensified, which might induce social problems in some countries (France, Italy,). The effects of an investment agreement have to be considered.	√	Regulations on emission standards etc. Also opportunity to advance fuel economy standards and encourage cooperation on R&D on new engine technologies.	3
Other transport equipment	✓		Relatively similar effects could be expected as in the motor vehicles sector			1

		Social a	nd human rights	Environmental				
		Impact						
Sectors	Impact	HR	Comments	Impact	Comments	_		
Electrical machinery					Possible impacts expected from the waste side and the WEEE directive in the EU.			
Other machinery								
Construction			Marginal effects in a sector naturally protected. The effects of an agreement on investment might be raised.	√	Buildings regulations for energy efficiency will likely be a key component of meeting carbon targets. Activity disturb habitat, cause air and water pollution, and generate large amounts of waste.	1		
Water transport								
Air transport								
Communications								
Finance	*		Leading sector in services, especially in some countries (UK) with a large uncertainty on the level of employment after the last financial crisis. High sensitivity of the sector. The specific negotiation on financial services will be key.			1		
Insurance								
Business services								
Personal services								
Other services								

Table B.4 Sector selection table

Copy Texture Copy	Sector cla	Sector classification		iterion 1: Import	tance for the EU	economy	Criterion 2	: Impact from TTIP ((ambitious scenario)	(CEPR, 2013)	Criterion 3: Expected social (incl. HR) impact	Criterion 3: Expected environmental impact			Total importanc		
### CASE 51 (CPS (2915)						added share to					Expected						
No. Compared No.		CEPR (2013)	tile LO	Less skilled	More skilled	U.S.	% change, 2027	% change, 2027	% change, 2027	million €, 2027	impact	impact					
Construction Cons																	
Variety Vari		_															
Column C																	
Sign come		_															
Part New Processed Force		_															
Copy of the Copy		-l															
Borne cards News and guest			2.0%	3.5%	0.3%	2.1%	0.1%	0.1%	0.1%	1,743	11	**	11	✓	11		
Allered products rec.		Fisheries															
Some nix World all-work reacess Work reacess World all-work rea		-															
Testing		-															
Festing		-															
Finding		-															
Col		-															
Cas		_															
Case		_															
Comment Comm		Other primary sectors	0.8%	0.4%	0.3%	1.7%	0.0%	0.0%	0.0%	55		11	·		✓		
Bohre may products Makes products one of test one																	
Meat products nec	Minerals nec																
Variety Vari	Bovine meat products																
Daily products	Meat products nec																
Day products		-															
Processed fice Sugar		Donoco de fore de	2.40/	2.00/	4.00/	4.70/	0.00	0.20/	0.20/	42.405				,	111		
Sugar		Processed foods	3.1%	3.8%	1.6%	4.1%	0.6%	0.3%	0.3%	13,405	**	· ·	_ **	Y	***		
Food products nec																	
Beverages and tobacco products																	
Textilise																	
Meaning appare Leather proficts Chemicals Che																	
Lasther products Cher manufactures 3.0% 4.6% 1.7% 4.9% 0.8% 0.5% 0.5% 0.5% 11.132																	
Mineral products nec		Other manufactures	3.0%	A 6%	1 7%	4 9%	0.8%	0.5%	0.5%	11 132	1	_	1	/	11		
Manufactures nec		Other manufactures	3.0%	4.070	1.770	4.570	0.076	0.570	0.576	11,132		i i		·			
Mood and paper products 2.4% 3.2% 1.6% 2.6% 0.1% 0.2% 0.2% 3.709		-															
Pager products publishing		_															
Paper products, publishing Petroleum, coal products Chemicals 3.2% 3.5% 2.8% 11.2% 0.4% 0.1% 0.1% 29,895 V	•	Wood and paper products	2.4%	3.2%	1.6%	2.6%	0.1%	-0.2%	-0.2%	3,209		✓					
Chemicals Chem	Paper products, publishing	, , , , , , , , , , , , , , , , , , , ,								-,							
Chemical rubber, plastic products Ferrous metals	Petroleum, coal products	Chamicala	2 20/	2 50/	2 00/	11 20/	0.49/	0.19/	0.19/	20.905	./	././			111		
Metal since Metal sand metal products 2.9% 4.4% 2.0% 2.5% 1.5% 1.6%	Chemical, rubber, plastic products	Chemicals	3.2%	3.3%	2.0%	11.270	0.476	0.1%	0.176	29,090	·	· · · ·	**	ľ	***		
Motor vehicles 1.6% 2.5% 1.3% 7.1% 1.5% 1.3% 87,358 ✓ ✓ ✓ ✓ ✓ ✓ ✓ ✓ ✓ ✓ ✓ ✓ ✓ ✓ ✓ ✓ ✓ ✓	Ferrous metals																
Motor vehicles 1.6% 2.5% 1.3% 7.1% 1.5% 1.3% 87,358 ✓ ✓ ✓ ✓ ✓ ✓ ✓ ✓ ✓ ✓ ✓ ✓ ✓ ✓ ✓ ✓ ✓ ✓	Metals nec	Metals and metal products	2.9%	4.4%	2.0%	2.5%	-1.5%	-1.6%	-1.6%	12.516	✓	✓	✓		11		
Motor vehicles and parts Motor vehicles 1.6% 2.5% 1.3% 7.1% 1.5% 1.3% 87,358 ✓ Transport equipment nec Other transport equipment 0.6% 1.0% 0.5% 4.9% -0.1% -0.2% 9,037 ✓ Electroic equipment Electrical machinery 0.8% 0.9% 0.7% 0.9% 7.0% 7.0% 7.0% 7.0% 7.5% 2.555 Electrical machinery 4.3% 5.9% 4.8% 16.3% 0.4% 0.2% 7.448 ✓ <		-															
Transport equipment nec		Motor vehicles	1.6%	2.5%	1.3%	7.1%	1.5%	1.3%	1.3%	87,358	//	✓			111		
Electrical machinery 0.8% 0.9% 0.7% 0.9% 7.3% 7.0% 2,555																	
Machinery and equipment nec															///		
Construction Construction 7.8% 10.0% 4.2% 0.4% 0.5% 0.2% 0.2% 71							0.4%		0.2%					✓	11		
Water transport Water transport 0.3% 0.3% 0.1% 0.0% 1.0% 0.4% 0.4% 23 Air transport Air transport 0.3% 0.5% 0.2% 2.4% 0.4% 0.1% 333 ✓ Communication Communications 2.5% 1.8% 2.8% 1.0% 0.2% -0.1% 51 Financial services nec Finance 4.2% 3.5% 5.5% 7.5% 0.4% 0.1% 0.1% 3,517 ✓ ✓ Insurance Insurance Insurance Business services nec Business services 23.6% 11.0% 17.5% 12.3% 0.3% -0.2% -1.545						0.4%						✓	✓		✓		
Air transport				0.3%													
Communication Communications 2.5% 1.8% 2.8% 1.0% 0.2% -0.2% -0.1% 51					0.2%	2.4%	0.4%	0.1%	0.1%	333			*				
Insurance Insurance 4.2% 3.5% 5.5% 7.1% 0.8% 0.6% 0.6% 3,333			2.5%	1.8%		1.0%	0.2%		-0.1%								
Insurance Insurance 4.2% 3.5% 5.5% 7.1% 0.8% 0.6% 0.6% 3,333	Financial services nec	Finance				7.5%	0.4%	0.1%	0.1%	3,517	✓		*	✓	11		
Business services nec Business services 23.6% 11.0% 17.5% 12.3% 0.3% 0.2% 0.2% 1,545		Ineuranco	4.2%	3.5%	5.5%		0.8%						1		111		
Recreational and other services Personal services Personal services 2.6% 4.1% 1.8% 0.3% -0.1% 0.0% 228			23.6%	11.0%	17.5%									/			
Public Administration, Defense, Edu., Health Dwellings Electricity Gas manufacture, distribution Water Other services 33.4% 36.7% 48.0% 8.6% 0.3% 0.1% 0.1% -491													_				
Health Dwellings Electricity Gas manufacture, distribution Water		i cisolidi services	3.470	2.070	4.170	1.070	0.570	-0.170	0.070	220							
Dwellings Electricity Gas manufacture, distribution Water Other services 33.4% 36.7% 48.0% 8.6% 0.3% 0.1% 0.1% 491																	
Electricity Gas manufacture, distribution Water Other services 33.4% 36.7% 48.0% 8.6% 0.3% 0.1% -491																	
Gas manufacture, distribution Other services 33.4% 36.7% 48.0% 8.6% 0.3% 0.1% -491																	
Water State of the		Other services	33.4%	36.7%	48.0%	8.6%	0.3%	0.1%	0.1%	-491			*				
Transport nec																	

Annex C: Input from civil society

Name	Organisation	Main Comment	Ecorys response
Pieter	European	Suggest that a closer look is taken at how a number of horizontal	Response thanking for the input.
Depous	Environmental	instruments such as ISDS, regulatory cooperation and	Feedback will be taken into account – this
	Bureau	mechanism to make it a 'living agreement' will impact the way	is an important issue.
		regulations will be written and the impacts this will have on	
		achieving key environmental objectives.	
Zadrozny	NANOfutures	We wish to add our feedback on the sector of materials and	Response thanking for the input.
Thomas	Association	nanotechnology.	Feedback will be taken into account, most likely in one of the sectors covered.
Leonardo	European	The horizontal instruments such as ISDS and regulatory	Response thanking for the input.
Palumbo	Public Health	cooperation could have serious repercussions on acheiving	Feedback will be taken into account – this
	Alliance	health objectives. I attach a briefing that outlines some of our areas of concern.	is an important issue.
Hanne Melin	Ebay	We have over the last two years worked with a team of external economists from Geneva University, Oxford University and Sidley Austin. There are two findings that stand out: - How online marketplaces (representing the	We appreciate your input on the topic of an inclusive and sustainable trade agreement, by engaging micro and small enterprises more into trade. It is possible
		combination of the Internet and digital services) reduce the negative effect that geographical distance has on international	indeed that this dimension of analysis will be studied more in the study. We can also
		- How firms of all sizes, using online marketplaces,	imagine that the presence of micro and small enterprises in international trade is
		embrace fundamentally different trade patterns compared to traditional trade – they trade directly with customers in a very	more likely in some sectors rather than others.
		large number of different markets, they usually start selling a	
		variety of products and specialize as they grow, their chances of	
		survival are higher and they are able to gain market shares faster.	
Pascale	European	Many thanks for your email and information; CELCAA is very	Response explaining that a maximum of
Rouhier	Liaison	interested and would like to see many sectors we represent	eight sectors can be chosen and that we
	Committee for	being included in the study. Could you specify from us how many	welcome their input with an explanation
	the	sectors we could request?	why they are important to TTIP.
	Agricultural		
	and Agri-food Trade		
Mark	European	Please find attached the submission of EUWEP (European	Asked for specific clarifications on the
Williams	Union of	Union of Wholesale with Eggs, Egg Products, Poultry and	main issues & specific questions
· v illiairio	Wholesale	Game) in respect of ECORYS request for submissions on the	main located & openine questions
	with Eggs,	economic, social and environmental impact of the proposed	
	Egg Products,	TTIP agreement.	
	Poultry and	Also attached further studies	
	Game		
Johnny	FTI Consulting	I am contacting you on behalf of our client IFIA regarding the	Yes, it is possible to submit feedback by
Pring		request for feedback on your Trade Sustainability Impact	the stated date.

Name	Organisation	Main Comment	Ecorys response
		Assessment on TTIP. Would it be possible for IFIA to submit its	
		feedback on Monday 24th February?	
Mr.	European	Some of the political issues are now left to address:	Bilateral contact and interview instead of a
Kerneis	Services	- Market access:	written response.
	Forum	Maritime transport. Jones act (EU company cannot own a	·
		shipping company).	
		Airlines and air transport. Not possible for a foreign company	
		to own an airline in the US.	
		Professional services. These are regulated on the state level,	
		engineers/architects etc. are not allowed in in some states.	
		Public procurement in services. E.g. Construction services.	
		The Buy American Act still prohibits most of the sectors.	
		- Regulatory cooperation. We have the feeling that the focus is	
		on standards and conformity assessments (the easy parts).	
		Regulation in services sectors is a big issue, because TTIP will	
		have an important influence on future cooperation in this field.	
		- Insurance has a state-level problem too. Financial services is	
		also sensitive because they want their financial bodies strictly	
		independent.	
		We want particularly more focus on financial services. The trade	
		in these is more than 75% of world trade! The bilateral approach	
		here will really be standard setting!	
		- Cross border data flow is of course a huge issue (third pillar:	
		IPR, GIs, petition, SoEs, data issues). This will affect the ICT	
		business of course. He thinks that not anything is going to	
		happen here. I hope that data issues will be tackled outside the	
		agreement.	
		ESF is of the opinion that you can achieve the same results with	
		a positive list compared with a negative list approach.	
Alice	Eucolait	Eucolait is the European association of dairy trade, representing	Response thanking for the input.
O'Donova		importers, exporters and wholesalers of dairy commodities and	Feedback will be taken into account,
n		dairy products. We hereby submit our response for the call for	especially if sector selected.
		input into the focus sectors for the TTIP Trade SIA, which you	
		will find attached to this email.	
	UNIFE - the	Many thanks for your request. From what I understand, the rail	We apologise for the unclarity in the sector
Jonathan	European Rail	sector as such has not been identified as one of the potential key	details. As a matter of fact, the rail sector
Nguyen	Industry	sectors in the list you have attached to your email. UNIFE	is included in the sector focus, but 'hidden'
		members are quite active in the US and could certainly benefit	under the 'Transport nec (not elsewhere
		from an improved trade relationship between the EU and the US.	specified)' sector. We would thus very
		Could you please let me know whether a contribution from our	much welcome your feedback about any
		side, although our sector is not identified, could be useful to you?	potential impacts from TTIP on this sector
			before coming Monday COB.
Gloria	Coceral	I would like to submit here enclosed COCERAL inputs referring	Response thanking for the input.
Gabellini		to your invitation to interact on the TTIP TSIA sectors for	Feedback will be taken into account.
		analysis.	
		Thanking you in advance for your attention, I remain at your	
		disposal for any further clarification.	
Jonathan	UNIFE - the	Thank you for the clarifications. I would like to share with you our	Response thanking for the input.
Nguyen	European Rail	Position Paper on TTIP, which explains the possible benefits that	Feedback will be taken into account.
- •	Industry	the industry could gain from the TTIP negotiations, both in terms	

Name	Organisation	Main Comment	Ecorys response
		of public procurement and in terms of standards and regulations.	
		I remain at your disposal should you need more information.	
Michele	EUROCOTON	I am glad to inform you that the Textile and Clothing industrial	Response thanking him for forwarding to
Anselme		sector is certainly able to provide you with valuable input in order	the right people and invited him to stay in
		hopefully to be selected by your team for an impact assessment	touch and look at the website.
		of the TTIP.	
		However, as Eurocoton represents only part of the textile sector,	
		the undersigned has forwarded to Euratex, the umbrella	
		Organization for the whole apparel and textile industry pipeline in	
		Europe, to which Eurocoton is a full European Branch member,	
		in order to participate to Ecorys study, and of course, Eurocoton	
		will be more than happy to cooperate together with Euratex.	
		You will receive within the time allotted the first contribution of	
		Euratex on behalf of the EU Textile and Apparel Industry.	
Hilary	International	IFIA (the International Federation of Inspection Agencies)	Response thanking for the input.
Reid	Federation of	believes that the following three sectors are in their entirety	Feedback will be taken into account.
Evans	Inspection	worthy of further study in the Trade SIA:	T COUDACK WIII DC LAKCIT I'ILO ACCOUNT.
Lvans	Agencies	worthy of further study in the fraue of.	
	Agencies	Other Primary Sectors	
		Chemicals	
		Metals and Minerals Products.	
		Wicklis and Willicials Froducts.	
		Each of these sectors provides input to almost every industrial	
		process. Further harmonisation in these sectors would have a	
		beneficial and leveraged economic benefit across a wide range	
		of activities. In addition, these sectors operate in substantially	
		globalised markets so that improved harmonisation would reap	
		benefits beyond the US and EU. Improved and harmonised	
		controls in relation to the extraction of commodities and their	
		processing would have clear beneficial environmental impacts.	
		Please do not hesitate to contact me if you have any queries.	
Francesco	Euratex	EURATEX as the sole political voice of the European Textile and	Response thanking for the input.
Marchi		Clothing industry would like to provide you with valuable input in	Feedback will be taken into account.
		order hopefully to be selected by Ecorys for an in-depth sectoral	
		impact assessment in the context of the TTIP.	
Penny	European	The deadline for comments is rather short, but I send you the	Response thanking for the input.
Clarke	Federation of	brief report of the latest discussion we organised on trade and	Feedback will be taken into account.
	Pubic Services	public services. This gives links to different papers and research	
	Unions	that raise many concerns regarding the impact of trade	
		agreements on public services. Our starting point to assess this	
		impact is the values and principles that the EU should adhere	
		too in its internal and external policy, as illustrated in different	
		legal provisions in the Treaty. This means the EU should	
		promote the solidarity mechanisms that are essential to the	
		development of public services that are available to all, of high	
		quality and ensure good employment conditions (as referred to	
		Protocol on services of general interest, Charter of fundamental	
		rights etc) and ensure that Member States (and local	
		authorities) have wide discretion in organisation these services	
		(subsidiarity principle e.g. in healthcare and, we would add,	

	Organisation	Main Comment	Ecorys response
ı		social services). The attached report gives information as to why	
		we think that TTIP must not include public services, as this will	
		make it harder for the EU to respect the objectives it has set	
		itself.	
Cedric	Eurogroup for	- Sector : Agriculture, Forestry and Fisheries	Response thanking for the input.
Cabanne	Animals	o Bovine cattle, sheep and goats, horses, pigs and poultry and	Feedback will be taken into account.
		animals products (e.g. milk and egg) should be selected for a	
		more in-depth analysis. TTIP is likely to increase trade in	
		agricultural products including meat, egg, or milk products. The	
		EU has made tremendous progress in the area of farm animal	
		welfare, with bans or restrictions on most extreme confinement	
		systems (barren battery cages, sow stalls, and veal crates)	
		having come into effect within the past few years[1]. Also, the	
		2009 Treaty of Lisbon explicitly states "() the Union and the	
		Member States shall, since animals are sentient beings, pay full	
		regard to the welfare requirements of animals ()"[2].	
		Regulations related to products from farm animals differ between	
		the two trading partners. Unlike the EU, the only US federal	
		regulation relevant to animal welfare is the Humane Slaughter	
		Act[3] which applies to only one day of the animal's life. J18In	
		the US, most farm animals are concentrated in large numbers in	
		small and confined housing. The EU system varies in that small	
		and medium-size farms coexist with large scale industry	
		reflecting EU economic needs and the values of its citizens.	
		Intensive confinement of farm animals can also have negative	
		public health implications. For instance, [4] high stocking	
		densities have been associated with an elevated risk of infecting	
		animals with a number of parasites and pathogens that can	
		affect humans.	
		Overall, there is a need to evaluate the impact of Trade in	
		particular in the area of animal welfare in the EU. The SIA should	
1		investigate on the efforts made by the EU. Will EU regulations be	
		breached by more trade of US animals and animal products?	
		Will TTIP have an impact on the Transatlantic regulatory	
		convergence, in the area of farm animal welfare?	
		The SIA will pay particular attention to the rearing, transport,	
		slaughtering of farm animals. The SIA will also investigate	
		possible impact on animals and products not allowed to be	
		placed on the EU market, such as cloned farm animals, offspring	
		& products derived (semen and embryos, meat and dairy).	
		, (
		o Fishing and Wildlife (as animal product nec) -including marine	
		wildlife- should be selected for a more in-depth analysis.	
		The in-depth analysis needs to focus on illegal wildlife trade	
		which has become a threat for transatlantic partners (in the US,	
		illegal wildlife crime could be worth as much as \$20 billion per	
I		year[5]). Also, it is important to evaluate the impact of the Free	

98

Name	Organisation	Main Comment	Ecorys response
		Trade Agreement on the conservation and management	
		measures of marine species (e.g. turtles, sharks, and marine	
		mammals). Furthermore, the impact assessment needs to	
		identify indicators such as fisheries subsidies and illegal,	
		unreported and unregulated (IUU) fishing, illegal wildlife trade	
		given the fact that the EU and the US have policies.	
		g	
		Finally, the SIA must identify Multilateral Environment	
		Agreement (MEAs), programs (such as the ones set by Regional	
		Fisheries Management Organisations) and possible areas of	
		cooperation (e.g. fight against the illegal trade of wildlife, IUU)	
		likely to be mentioned in the Free Trade Agreement.	
		- Sector : Chemicals	
		o Use of animals in product testing (e.g. pharmaceuticals,	
		cosmetics, plant protection products, biocides and chemicals)	
		and protection of animals used in laboratories.	
		The Trade Sustainable Impact Assessment should include	
		indicators on animal testing and animal used in laboratories.	
		Safety testing requirements of chemicals in the EU and USA	
		incorporate animal and non-animal methods. International	
		acceptance and uptake of alternative methods at the level OECD	
		is important. Also, the latest state of the art tests need to be	
		harmonized to minimize the use of animals.	
		As the Free Trade Agreement has an important regulatory.	
		As the Free Trade Agreement has an important regulatory	
		component, the Sustainable Impact Assessment needs to	
		investigate on the Transatlantic cooperation and data sharing to	
		decrease animal use, and the application of the "3Rs"	
		(Replacement, Reduction and Refinement of animal use).	
Viktoria	Association of	Please find attached the Association of European Airlines' input	Response thanking for the input.
Vajnai	European	to the Trade Sustainability Impact Assessment (Trade SIA).	Feedback will be taken into account.
	Airlines	Please note that these are the comments we provided to the	
		European Commission in August 2013.	
Tom	European	The European Trade Union Confederation has been informed	Confirmed we will include all the members
Jenkins	Trade Union	that some of our affiliated European Trade Union Federations	and of the extension of the deadline.
	Confederation	(ETUFs) have directly or indirectly been approached to	
		contribute to your study, while others (including ourselves) had	
		been contacted.	
		I am copying this message to our ETUF team dealing with TTIP	
		issues, and the list of ETUFs is pasted below.	
		I would also ask that the deadline for any inputs be extended to	
		allow a considered response from all interested organisations.	
Dominique	European	Please find attached EFFAT's response to your consultation	Response thanking for the input.
Mitchell	Federation of	regarding the TTIP sustainability impact assessment.	Feedback will be taken into account.
	Food,		
	Agriculture		

Name	Organisation	Main Comment	Ecorys response
	and Tourism		
	Trade Unions		
Servet	Cefic	The chemicals sector covers a broad range of subsectors and it	Response thanking for the input.
Goren		is considered by the European Commission as of one of the	Feedback will be taken into account.
		focus areas within the TTIP negotiations. With a chemicals trade	
		between EU and US of roughly 50 billion euro, underpinning the	
		entire industrial base of both regions, it makes economically	
		sense to further deepen the integration between the two world's	
		biggest trading partners. In addition, chemicals regulatory	
		cooperation between EU and US talks have spurred many	
		consumer and environmental NGOs to voice their concerns	
		about an alleged lowering of health and environmental	
		standards. Another related topic are the discussions on the	
		European need for affordable energy (electricity and gas). A	
		crucial element of TTIP negotiations is that there should be a	
		secured and non-discriminatory access to US energy and	
		feedstock markets, in particularly to US shale gas. The	
		chemicals sector –like the agriculture sector- therefore contains	
		many controversial issues in comparison to other sectors and we	
		believe it is justified to include this sector in the Trade SIA.	
		Furthermore, we would advise to take agriculture also on board	
		of the Trade SIA as it is the sector which will most likely have the	
		biggest impact on consumers and is in addition one of the focus	
		area's defined by the European Commission.	
Sam	European	Attached please find a letter of the EFBWW in reply to your	Response thanking for the input.
Hägglund	Federation of	request for feedback in the framework of the Trade	Feedback will be taken into account.
	Building and	Sustainability Impact Assessment (Trade SIA) on the economic,	
	Woodworkers	social and environmental effects of the TTIP.	
Louis	FoodDrink	Processed foods (or food and drink products) in general.	Informed of the extended deadline.
Hinzen	Europe	Please note that FoodDrinkEurope does not represent tobacco	
		products/the tobacco industry. If the aim of the study is to	Response thanking for the input.
		explore sub-sectors rather than the food and drink industry at	Feedback will be taken into account.
		large, you would be best advised to contact European sector	
		associations. See http://fooddrinkeurope.eu/about-us/members/	
		Economic:	
		- potential to drive economic growth and create jobs	
		- trade facilitating measures and removal of unnecessary	
		regulatory obstacles would lead to a reduction in trade costs,	
		improve competitiveness	
		- new export opportunities	
		- SMEs are expected to benefit the most	
		Social/socio-economic:	
		- more growth, more jobs	
		- consumers will benefit from more choice, lower prices and	
		more competition	

Name	Organisation	Main Comment	Ecorys response
		Environmental:	
		- global alignment on policy and legal frameworks	
		- sharing of information on best practices and environmental	
		management	
Rob	ePURE	Please find attached ePURE's feedback for the Trade	Response thanking for the input.
Vierhout		Sustainability Impact Assessment on the Transatlantic Trade	Feedback will be taken into account.
		and Investment Partnership.	
		We look forward to working with you during the course of the	
		study and remain available to provide you with further	
		information you might need.	
Pascale	European	Please find enclosed the contribution of CELCAA to your enquiry	Response thanking for the input.
Rouhier	Liaison	We look forward to collaborating with you on the study	Feedback will be taken into account.
	Committee for	, , , , , , , , , , , , , , , , , , ,	
	the		
	Agricultural		
	and Agri-food		
	Trade		
Alessandr	EUROPIA,	With reference to your e-mail of 14th February 2014 (see below),	Response thanking for the input.
0	representing	please find enclosed the EUROPIA (representing the European	Feedback will be taken into account.
Bartelloni	the European	Petroleum Industry) feedback to the study on Trade	
	petroleum	Sustainability Impact Assessment (Trade SIA) on TTIP. We	
	industry	remain at your disposal for any clarification and/or further	
	-	information.	
Dimitris	UNI Europa	Please find attached the reply to your study contribution from a	Response thanking for the input. But that
Theodorak		UNI Europa perspective. I would be grateful if you could confirm	the sector selection has not yet been
is		the receipt of this message and inform me whether the	finalised.
		suggested sub-sectors could be covered by the TTIP TSIA	
		Study.	
Claire	Association	In the context of the TTIP trade sustainability impact	Response thanking for the input.
Grosbois	des	assessment, please find enclosed the position of the European	Feedback will be taken into account.
	Amidonniers &	starch industry association.	
	Féculiers		
David	ETNO	Information and Communication Technologies (ICTs) to be	Response thanking for the input.
Frautschy		prioritized in you assessment. The ICTs have become key	Feedback will be taken into account.
Heredia		drivers for innovation, growth and job creation all across the	
		economy as technologies are enablers for trade of other goods	
		and services.	
		()	
		Moreover, regulatory divergences in the EU and the US have	
		shaped the sector into different realities. The TTIP negotiations	
		shall be seen as an opportunity to converge on a common vision	
		for the sector that would promote an equally flexible and	
		investment-friendly environment at on both sides of the Atlantic	
		with less focus on the use of the incumbents' legacy networks	
		through regulated access and more emphasis on dynamic	
		outcomes such as investment and innovation. The TTIP should	
		be considered as an opportunity to integrate information society	
		services and electronic communication services to ensure a	
		"same services, same rules" approach among all actors of the	
		value chain, a new balanced scenario that avoids different	

Name	Organisation	Main Comment	Ecorys response
		obligations between providers of comparable services that may	
		lead to a competitive disadvantage between actors in the digital	
		economy value chain.	
		·	
		In addition, ICTs are at the core of a key element on the	
		transatlantic discussions: the issue of trans-border data flows. It	
		is clear that transfer, storage and processing of data are	
		essential to economic activity, being a cross-sectorial matter.	
		With the objective of enhancing trust of users and certainty of	
		companies, thus increasing trade in services, it should be	
		guaranteed that cross-border data flows are in compliance with	
		data protection and security rules in force in the country of	
		residence of the data subjects. Different obligations between	
		providers of comparable services that may lead to a competitive	
		disadvantage between actors in the digital economy value chain	
		should be avoided.	
		ETNO envisions the TTIP negotiations as an opportunity to	
		minimize impediments to the development of integrated ICT	
		services, relying on consumer choice and competition principles	
		to address any potential abuse of dominant positions that could	
		have a trade restrictive effect at any stage of the value chain.	
Mark	European	EUWEP seeks to ensure that if TTIP results in a Free Trade	Response thanking for the input.
Williams	Union of	Agreement between the USA and EU that:	Feedback will be taken into account.
	Wholesale	- Sensitive Product Status (SPS) is given to those egg lines	
	with Eggs,	identified as being the most sensitive to any reduction of import	
	Egg Products,	tariffs.	
	Poultry and	- The withdrawal of import tariffs is staged over a time	
	Game	period sufficient to ensure no sudden rise in imports from the	
		USA, which would result in a sudden drop in competitiveness of	
		the EU industry and a consequent market distortion.	
		- That the export of egg products within food ingredients is	
		not allowed to be artificially circumvented by the '2%' USDA	
		requirement that all foods containing over 2% egg ingredient	
		should have been produced in accordance with USDA	
		requirements. This mandates egg washing which is illegal in the	
		EU and effectively acts as a barrier to imports from the EU.	
		The egg industry is unique in that its main method of production	
		(i.e. a conventional cage) was banned in the EU in 2012. The	
		industry has had to make a financial investment of over 4 billion	
		euros to comply with the new legislation. At the same time, we	
		receive imports of eggs and egg products which are still	
		produced in a conventional cage.	
Philip	Industrial	Please find attached input from the Industrial Ethanol	Response thanking for the input.
Davison	Ethanol	Association, to the request by ECORYS for feedback on the	Feedback will be taken into account.
	Association	Trade Sustainability Impact Assessment in relation to TTIP.	
Laurent	IndustriAll	The sectors that we believe deserve specific attention in your	Thank you for your email and the sector
Zibell		study are the following:	selection. We will take your feedback in

Name	Organisation	Main Comment	Ecorys response
		· automotive,	consideration. Could you provide us with a
		chemicals,	little more information on why each of
		pharmaceuticals,	these sectors should be selected?
		electrical engineering,	
		· medical devices,	
		· machinery,	
		textiles & clothing,	
		• energy.	
		3,	
		We also have a general concern about the procedures for setting	
		and modifying industrial standards. We indeed consider	
		industrial standards as policy instruments, which embody	
		political priorities and values, and therefore need to be	
		established and modified democratically. The procedures under	
		which these standards will potentially be harmonised across the	
		Atlantic, and later be modified, are of significant importance	
		regarding sovereignty and democracy on the European market	
		and industrial fabric.	
Marie	Cane Sugar		Response thanking for the input.
Vaugeois	Producers of	Following your invitation to interact as asked in your first	Feedback will be taken into account.
_	the French	newsletter, please find enclosed the feedback from the Cane	
	Outermost	Sugar Producers of the French Outermost Region La Réunion.	
	Region La		
	Réunion		
Eduardo	European	Furthermore, the ETF strongly opposes the highly secretive	Response thanking for the input.
Chagas	Transport	procedure under which the negotiations are being conducted.	Feedback will be taken into account.
	Workers'		
	Federation	Even if several transport modes are already highly regulated at	
		international level, the EU has been keen in ensuring high levels	
		of regulation often above the minima set in international bodies.	
		We further do not consider that any of the sectors we represent	
		would need any type of intervention in order to further facilitate	
		trade between the two continents.	
		Having said that, the ETF considers that impact assessments	
		(also social impact assessments) should be carried out for the	
		following sectors:	
		- Fisheries	
		- Water transport	
		- Air transport	
		- Transport services	
		The transport sector has been under heavy pressure due to	
		social dumping practices and our membership is concerned with	
		the possible negative impact that different levels of regulations	
		might have on the EU workers working and living conditions. The	
		ETF further considers that Water should be excluded from any	
		trade negotiations.	
Francesco	Euratex	Thank you very much. US negotiators confirmed this week that	
Marchi		without a specific "textile chapter" no agreement will be settled.	



Name	Organisation	Main Comment	Ecorys response
		Hence the importance of the SIA.	
Vanya Vulperhors t	OCEANA	Administrative question	Issue solved
Daniel Gerber	Seldia – the European Direct Selling Association	Respondent asked: It would be much welcomed if you could replace DSE with Seldia – the European Direct Selling Association in your Inception report. You may also refer to the EU Commission on this, as we have been in regular contact with the EU Commission's DG Trade, particularly Mr. Marco Dueerkop. We will be very interested in providing input as an active stakeholder on this issue.	Thanked him for the input & that his organisation has now been included. That we do not replace the associations, but rather add to them.
Paul-Henri LAVA	Association of Poultry Processors and Poultry Trade in the EU countries	Welcome your choice of selecting the "processed food" in sectorial analysis. Ppoultry meat is considered as sensitive by the Commission in these negotiations and our sector may have to consent a Tariff Rate Quota to the US. The issue of chlorination for the decontamination of the carcasses is also extremely important for our sector. This technic is used by US slaughterhouses to reduce pathogens in the carcasses. In the EU we have implemented a much more sustainable and costly approach, with preventive measures all along the chain and based on HACCP. An inflexion of the EU policy on that dossier could have huge consequences on our sector and will seriously deteriorate the employment situation. For your information, note that EFSA has given favorable opinion last week for the use of peroxyacetic acid (similar to chlorine) for the decontamination of carcasses. A legislation from the Commission is needed to translate this opinion into reality and we may know more about this in the coming months. But this is a risk that is now coming close to the reality and this aspect have to be taken into account in your study. The impact of TTIP on our sector with or without decontamination will be significantly different. Other aspects such as the use of growth promoters that are not in our study also contribute to differences of competitiveness. It is used in the US to allow a better conversion of the feed into muscles and these substances are forbidden in the EU.	Thank you for your email and the kind contribution. We will indeed take it into account when conducting the analysis when the sector selection is finalised (providing that the "processed food" sector is selected by the Commission). Also we have now added you to the stakeholder database and therefore you will be included in all the subsequent communication.
Leonardo	European	Attached study on the industry found at: http://www.avec- poultry.eu/communications-position-papers Is it possible to send the comments by the end of next week	Thank you for the input.
Palumbo	Public Health Alliance	instead of the 8th? But for looking at potential impacts to alcohol and tobacco under	Due to the timeline of the study we need to respect, we unfortunately cannot promise
		process foods, please take a look at this study attached. I brought up yesterday the impacts on labelling are important to	with certainty that input that will be send at the end of next week can be taken into

Name	Organisation	Main Comment	Ecorys response
		consider the health impacts.	account in defining the final sector
			selection. We do however promise that we
		I hope it is useful also for the health impacts of the	take the feedback into account as much as
		pharmaceutical and public administration part. The impacts on	possible depending on the moment it
		pricing and reimbursement are essential to consider.	arrives.
Claire	Association	The EU starch industry produces agricultural products (also	We intend to look at the value chain of the
Grosbois	des	classified as Annex I – covered by DG Agriculture) and	main (sub) sectors selected. So it will
	Amidonniers &	processed agricultural products (Non-Annex I – covered by DG	depend on the final sector selection.
	Féculiers	Enterprise). Please find enclosed the code list of EU starch	
		products divided into the two categories.	
		As such, I was wondering whether the starch industry would be	
		covered by the in-depth sectorial analysis, under the group of	
		"processed foods".	
Romain	European	According to the terms of reference, "The Trade SIA should	In the study Turkey will be analysed in
Pardo	Policy Centre	assess how the trade and trade-related provisions under	more detail & effects taken into account.
		negotiation could affect economic, social, and environmental	In terms of 3rd countries we rely on the
		issues in the EU and in the US as well as in other relevant	CEPR study and differentiate in line with
		countries, in particular developing countries, but also Turkey that	the study (attached more information).
		is in a customs union with the EU." I wanted to know if it possible	Lastly global value chains will be analysed
		to clarify this point and know which third countries will be	in the sectorial analysis for most
		included in the study. Given the significant impact TTIP could have on them, perhaps it would be interesting to consider them	(sub)sectors.
		as stakeholders and consult them. It is also essential to clearly	
		identify which of them could be the losers and the winners from	
		an economic social and environmental perspective. We also	
		believe that given TTIP's potential spillover effect, it is essential	
		to include the chapter on global value chains in the study.	
Olga	Compassion in	On behalf of the international NGO Compassion in World	The sector we propose is agricultural &
Kikou	World Farming	Farming I would like to comment on the draft inception report of	food and within that combination max 6-7
		the TSIA and point to the need for an in-depth analysis of the	subsectors will be chosen.
		sector "Agriculture, Forestry and Fisheries", given the fact that	
		this sector covers the issues that we are interested in.	Our study has been contracted during this
			time and we are therefore obliged to
		Given the fact that the study will take between 12 to 13 months	conduct our work in the time given –
		to be finalized, but the negotiations have already started and are	moreover this timeline allows us to input
		on-going, it would have been more constructive to have	the negotiators with our findings
		conducted this study before the start of the negotiations process	
		in order to have a better understanding of any impact in	Turkey will analysed individually and the
		advance.	effects carefully considered and evaluated.
			We cannot at this stage guarantee that we
		Finally, since Turkey has a customs union with the EU we would	will cover live animals.
		be interested to find out whether you have any information as to	
		whether live animals from the US will be entering the EU	
0.11 .		destined for Turkey.	
Silvia	European Milk	I would like to stress some points concerning the draft and the	Thank you very much for your input and it
Daberitz	Board	assessment. As already pointed out at the discussion, the	has been carefully taken into account.
		agricultural sector is a very important sector - in fact too	The agricultural and presented and
		important to be left out of such an analysis. Even if taking into	The agricultural and processedfoods
	<u> </u>	account that processed food would be a sector being analysed -	sector, with a focus on max 6-7t



Name	Organisation	Main Comment	Ecorys response
		crucial elements would still be missing.	subsectors therein has been chosen. The
		-	focus in this sector analyses will be
		The agricultural sector in terms of agricultural raw materials and	determined in due course, also depending
		their impact on food security (for example related to hormone or	on data availability and stakeholder input.
		genetically modified beef, plants etc.) quality and finally food	We welcome your feedback. The input
		souvereignty (sufficient raw material production within the EU) is	given on the specific issues in the
		an essential topic for EU citizens. We see consumers as much	agricultural sector will duly be taken into
		as producers being very concerned about this. In this regard the	account. Thank you very much.
		final impact of TTIP on agriculture will certainly have an influence	, ,
		on the relationship between EU institutions and the EU	
		population.	
			If the diary sector will be chosen as one of
		Also the TTIP impacts on agriculture in regard to producers,	the subsectors, contact will be established
		production structures and rural development and - based	to arrange a day for a meeting.
		thereupon - economic, social and environmental influences	is an amgo a day to a mooming.
		seem to be a fundamental topic in the EU.	
		Coom to so a faridamental topic in the 20.	
		In general agriculture plays an important role in EU policy. That	
		is visible since the introduction of the Common Agricultural	
		Policy and most recently in the intensive political and public	
		discussions before and after the reformation of the CAP.	
		We are most certain that agriculture should be part of the	
		assessment and we thank you for taking the above mentioned	
		points into consideration.	
		As a European umbrella organisation for dairy farmers we are	
		also welcoming the consultation plan and tools of your institution	
		and would like to offer to meet with you to exchange information	
		on the subject.	
Leonardo	European	The health and consumer impact could be better integrated into	Thank you for your input.
Palumbo	Public Health	the social pillar This and the human impact seems missing from	
	Alliance	the methodology (both in the general analysis at the start or	It is an interesting proposition and we will
		during the sectoral assessment). This is relevant because the	investigate if it will be possible to include
		reduction of consumer price on some products ie alcohol and	such analysis and if so what would be the
		tobacco might not always be in line with health interests. On	best approach. In the specific sector
		page 41, the human impact of sectoral change could be added	analyses, the health and consumer
		to the approach.	impacts will be taken into account where
			possible (and significant).
		We prefer an analysis of the impact on the 28 MS as TTIP is	· · · · · · · · · · · · · · · · · · ·
		likely to impact different countries in different ways and this	Unfortunately the remit of this study does
		should be reflected. Highlighting the different impacts in the	not allow for individual MS level
		final report will help nuance the benefits and costs.	disaggregation.
		In terms of stakeholders who have contributed, EU	We are trying to address such issue, but
		business and industry are overrepresented with few 'social'	we also encourage the social stakeholders
		partners specific to health. This imbalance is clearly reflected in	proactivity. In this way we welcome very
		this version of the report and should be remedied in the final	much also your input in helping us address
		version.	the right stakeholders.

Name	Organisation	Main Comment	Ecorys response
		It would be good to know exactly who each association	In terms of the stakeholder selection it was
		represents for the sake of transparency . Also in accordance to	done with due consideration also taking
		the transparency provisions in the Framework Convention on	into account the response of those
		Tobacco Control, the contribution from the tobacco industry	contacted. Furthermore this list is a
		should be made public. (perhaps this could be an annex to the	constantly evolving.
		· "·	Constantly evolving.
		sutdy)	The aim of the study is to look at social,
		On page 66 255 stakeholders were identified in the final	, in the second of the second
		On page 66 355 stakeholders were identified in the final	economic and environmental incremental
		report it would be good to note why they were choosen and who	effects of TTIP, with particular focus on
		was contacted (the footnote at the bottom if the page isn't	several specific sectors. Health as a rather
		clear)	broad issue will be part of (some) sector
			analyses as cross-cutting issue, and thus,
		we would like to see a more thorough analysis of the	where appropriate, health issues will be
		horizontal issues like ISDS, IPR or public procurement and the	considered.
		impacts on health.	
			We will inquire further into the issue
		The questions in the survey do not include anything on	pointed out by you in the survey. Thank
		stakeholders' concerns about the potential negative impact of	you for the information.
		TTIP. This could lead to a bias in the findings.	
			In terms of the last comments, thank you
		· With regards to processed foods, it would be beneficial to	and we will consider them during our up-
		see how trade could be promoted without changing legislation	coming sector analysis.
		for labelling, advertising, or pricing – these are public health	
		measures that need to be preserved in trade agreement.	
		Particularly as in the past, traffic lights, minimum unit pricing for	
		alcoholic beverages, and standardized packaging for cigarettes	
		have described as barriers to trade or discriminatory, so an	
		assessment of the public health benefits would be welcome.	
		For pharmaceuticals, an analysis of the IP chapter	
		(particularly TRIPS plus provisions) and a potential	
		pharmaceutical annex on national health technology assessment	
		systems, the price of medicines, and competition of generics	
		medicines would be welcome.	
		The impact of public procurement on health systems and	
		delivery of social and health services should be quantified. There	
		is a fear that the liberalization of services could have a negative	
		impact on the sustainable development of local communities or	
	_	potentially lead to a reduction of quality of services.	
Roberta	Euratex	Please find attached Euratex comments regarding the selection	Thank you for your input .
Adinolfi		of the textile and clothing sector for TSIA report on TTIP.	
			After very careful consideration (in close
		In conclusion, we urge Ecorys to modify its sectoral approach	coordination with all the stakeholders
		regarding the trade impact assessment for our sector and to	and the Steering Committee),due to the
		focus on textiles (including all textile and clothing end-uses), in	limited scope of the study neither
		order to take into account the global value chain in the TTIP-	Textiles nor Wearing apparel have been
		TSIA report.	selected for closer study. For the
			reasons why please see table 4.5 on
			page 52 in the inception report.

Name	Organisation	Main Comment	Ecorys response
Dominique	European	EFFAT is pleased that the report states Ecorys' intention to	The document is a living one and we are
Mitchell	Federation of	further facilitate civil society engagement through the TSIA and	working hard to address that balance.
	Food,	that it cites food safety standards as one issue on which to	However, stakeholder proactivity is also
	Agriculture	consult. EFFAT remains at your disposal for bilateral	important and we welcome your help in
	and Tourism	consultation to this end. However, EFFAT urges Ecorys to be	identifying the correct ones.
	Trade Unions	proactive in identifying more social stakeholders; within the EU,	
		only 30 such stakeholders have been identified, compared with	The study bases its analysis of third
		183 business/industry stakeholders, which is likely to distort the	country effects (except on Turkey) on the
		consultation process.	2013 CEPR study (please see table 6 in
			the CEPR study for more information). For
		□ EFFAT commends Ecorys for its intention to expand on	the same reason it is not in the remit of
		existing studies into macroeconomic impacts of the TTIP and in	this study to disaggregate the effects per
		particular, impacts on third countries, and asks that Africa,	member state, unless they become
		Caribbean and Pacific countries be included in this analysis in	apparent in the qualitative analysis.
		the interests of sustainable globalisation and fair trade.	
		□ EFFAT supports Ecorys' proposal to focus on EU-28 side	The analysis on visa waiver can only focus
		effects in both overall and sectoral analyses, and asks that this	on the barriers to obtaining a visa, as a
		includes an analysis of a possible reduction in trade within the	proxy of estimating the effects of lowering
		EU internal market, its particular impact upon southern member	barriers to Mode 4 services trade, due to
		states, and flow-on effects for economic shifts, relocation of	data availability. The other topics as
		work, and mobility, among others.	suggested cannot be studied in the scope
		☐ EFFAT questions Ecorys' proposed approach to an analysis of	of this project.
		the effects of visa waiver under the social pillar of Phase 1 of the	
		study. EFFAT considers that an analysis of the liberalisation of	Regarding the quality of jobs, the model
		Mode 4 services must go beyond simply looking at the impact of	used distinguishes between high skilled
		mobility of people on trade flows; it should also consider the	and low-skilled labour which is a proxy for
		impact of TTIP on exposing cross-border workers to abuses of	quality of jobs created, in combination with
		unequal treatment.	the qualitative analysis conducted on core
		□ EFFAT supports Ecorys' intention to analyse the impacts of	labour standards, ILO conventions etc.
		TTIP on ILO Core Labour Standards and Decent Work under the	
		social pillar of Phase 1 of the study, as well as the likelihood of a	Thank you for all additional information
		'race to the bottom' in labour market regulations. To this end,	and comments that will be useful in the
		EFFAT urges Ecorys to similarly consider impacts on European	next phase of the study.
		and national laws and regulations containing provisions on social	
		security, collective bargaining, working time, employment	
		conditions, public health, information and consultation rights and	
		other protections. Furthermore, impacts on ILO Convention 94	
		concerning labour clauses in public contracts should also be	
		included in the analysis.	
		□ EFFAT supports Ecorys' proposal to analyse impacts of the	
		TTIP on human rights under the social pillar of Phase 1 of the	
		study, and asks that this includes particular analysis of the rights	
		to freedom of association, form workers' organisations, and	
		collective bargaining, as well as the prevention of discrimination,	
		and rights of women, children, older persons, persons with	
		disabilities, and migrants.	
		☐ EFFAT endorses the proposal to conduct a quantitative social	
		analysis of employment wages and inequality under the social	
		pillar of Phase 1 of the study, making use of the CEPR (2013)	
		results, but urges that this analysis be expanded to consider the	

Name	Organisation	Main Comment	Ecorys response
		nature and quality of jobs to be created.	·
		□ Regarding Phase 2 of the study concerning sectoral analyses,	
		EFFAT is pleased that processed foods ranks highly based on	
		the five criteria established by Ecorys to determine its	
		importance in EU-US relations, and may therefore be included	
		as a sector for an in-depth SIA. Referring to our submission of	
		21 February 2014, EFFAT reiterates that an inventory of market	
		access issues in this sector is crucial, as EU average tariffs in	
		processed foods (14.6 per cent) are more than four times higher	
		than US average tariffs and the removal of tariffs in this sector is	
		likely to have a greater impact than in other sectors. Moreover,	
		many non-tariff barriers – namely the precautionary principle –	
		are fundamental to product quality and the safety of EU workers	
		and consumers. Should processed foods be included in Phase	
		2, EFFAT urges that the baseline description of the sector	
		recognises the sensitivity of the sector, and the fact that it	
		enshrines local and national interests and traditions.	
Louis	FoodDrink	Please find attached the TTIP priorities of one of our member	Thank you for the comments and specific
Hinzen	Europe	associations CLITRAVI (Liaison Center for the Meat Processing	issues that will be very useful in the next
		Industry in the European Union):	phase of the study, especially in the case
		The US should align its food safety requirements to the	the meat processing sub-sector will be
		Codex international standard on Listeria monocytogenes in	selected as one of the sub-sectors of focus
		Ready-To-Eat products and therefore eliminate the	in the agricultural and processed foods
		unjustified 'zero tolerance' level.	sector.
		The EU should negotiate equivalence or total mutual	
		recognition. With this in mind, it is fundamental that the US	
		recognises the EU regionalisation approach in terms of	
		animal health and therefore refrains from banning some	
		meat products despite the fact that those meat products may	
		come from disease free regions.	
		EU companies exporting meat-based products to the U.S.	
		are facing increasing difficulties obtaining approval of their	
		meat processing establishments from the US veterinary	
		services (FSIS). The U.S. approval process is stringent,	
		requiring significant investment in time and money from the	
		complete food chain.	
		The current WTO dispute between the US and Canada & Mexico on the American Country of Origin Labelling rules for	
		meat is a concern. It is paramount that any US rule on	
		Country of Origin Labelling will not affect the export of	
		European processed meat products.	
Máté	European	In any case, based on the below email we received from DG	Thank you, it has been corrected in terms
Kander	Automobile	TRADE, I thought I summarize in writing as well the main points	of table 4.2 where the comment applies.
ranidor	Manufacturers'	where we suggest that the report should be remedied.	However, in table B.4 it has been arranged
	Association	- On Page 46, (as the table is in decreasing order based on the	according to other criteria.
		associated increase in the EU exports to the US), motor vehicles	5
		should be listed as first, with potential gains in exports of EUR	Criteria 4 is based on the stakeholder
		87,358 million. The rest of the columns associated to the motor	response and interest that we have
		vehicles sector (i.e. change in output and in LS and HS	received. In the new version you will find a
		employment) were correct.	tick there under Motor Vehicles. Criteria 5



Name	Organisation	Main Comment	Ecorys response
			has been given to us by the Steering
		- The same applies to the extended table on Page 90.	Committee. However, given that the sector
			has been preselected ahead of the
		- The conclusions under the table on Page 46 should be re-	exercise it would suggest something about
		written on the basis of the new table.	the importance of the sector to the
			negotiations.
		In addition, we have one question: When it comes to Criteria 4	
		(stakeholder input) and 5 (importance in the negotiations) we	
		were wondering what was the basis for these decisions. As we note, there is no tick in the cell for our sector and we would hope	
		to think that our sector has a high importance in the negotiations.	
		Thanks a lot for your clarification in advance.	
Cedric	Eurogroup for	First of all, we would like to share our general concern on the	We as the contractor have been allocated
Cabanne	Animals	need to anticipate the Trade Sustainable Impact Assessment.	a very specific time to perform the study
		We believe that TSIAs need to be ready before the launch of	and therefore were not in a position to
		trade negotiations, so they can substantiate the preparatory	influence that.
		phase of the trade negotiations.	
			In the setting of the study Ecorys has been
		- General approach	asked to use the CEPR 2013 as well as
			other available sources. In table 1.1. you
		o The "overall analysis" is based on the CEPR Report, which	will find the other findings that wll also be
		particularly highlights the potential economic impact of TTIP on	used in the report. However, it should be
		the EU and US Economies. Actually, the CEPR study predicts	noted that the CEPR (2013) reflect the
		that an ambitious TTIP deal would increase the size of the EU	most comprehensive predictions in TTIP
		economy around €120 billion (or 0.5% of GDP) and the US by €95 billion (or 0.4% of GDP).	so far (see chapter 1) .
		COO BIIIIOTI (OT 0.47/0 OT ODT).	The close sectorial economic analysis will
		We are of the opinion that Ecorys must adopt a more objective	focus on the proposed agriculture &
		approach, since the CEPR report is already used by the	processed food sector", with a focus on
		Directorate general Trade of the European Commission in	maximum 6-7 subsectors. In such an
		particular when meeting with stakeholders. Ecorys needs to	approach we will also consider the value
		broaden the overall analysis by taking into account reports	chain of that sector and analyse any
		presenting the perils of TTIP in the literature review (e.g. Report	effects caused specifically by TTIP. If the
		from the Henrich Boël Foundation and the IATP: Promises and	live animal sector will be one of the focus
		perils of TTIP).	sectors and if such effect happens to be
			the export of live animals, or the export of
		o In addition, the "overall analysis" should include scientific	meat, then it could be analysed.
		literature on the of existing Trade agreements on third countries.	The Environmental affacts that will be
		The impact of NAFTA on México's agriculture and natural resources management (e.g. report from the Congressional	The Environmental effects that will be significantly incrementally effected by
		Research Service: NAFTA and the Mexican Economy; actes de	specifically TTIP will be the focus of the
		colloque de Montréal 1-3 Juin 2005: L'insertion de l'agriculture	environmental chapter. We will consider all
		mexicaine dans le marché Nord Americain : changements	the information and welcome any specific
		structurels, mutation de l'action publique et recompositions de	input in that matter.
		l'économie rurale et régionale, Quelques unes de répercutions	
		environnementales de l'ALENA*)	The third country disaggregation will be
			based on the differentiation of the third
		- Economic analysis	country categories from the CEPR study
			and in addition Turkey.
		o The economic analysis must include as indicator, data on the	

110

Name	Organisation	Main Comment	Ecorys response
		export of live animals between the US and the EU; between the	
		US and Turkey -Turkey already enjoys the Trade benefit of a	
		customs union. The OECD and the FAO are institutions	
		providing with specific data on agriculture.	
		7	
		o The economic analysis must include as indicator, data on the	
		export of meat between the US and the EU; between the US and	
		Turkey.	
		- Environment analysis	
		T	
		o The quantitative model used, E3ME, covers energy and	
		greenhouse gas emissions. Hence, E3ME focuses on energy,	
		CO2 emissions by user, local air pollution.	
		Therefore, we are calling on Ecorys to use an additional	
		quantitative analysis model including biodiversity. This model	
		should include indicators on legal & illegal trade of wildlife, Illegal	
		Unreported & Unregulated (IUU) fishing practices, invasive	
		species alien species, raw material, and protected areas for	
		conservation purposes (inland and marine).	
		, , , , ,	
		The analysis should also include the impact of TTIP on the	
		management of natural resources (e.g. raw material) in Third	
		countries.	
		- In-depth analysis	
		o The Trade SIA is based on "in-depth analysis". The draft	
		inception is mentioning a list of sectors which are in the need of	
		an in-depth analysis: insurance services, motor vehicles,	
		electrical machinery & electronic equipment, processed food,	
		financial services, chemicals. We are welcoming the sectorial in-	
		depth analysis, in particular on chemicals. However, we do	
		believe that an in-depth analysis on agriculture is needed giving	
		the EU and US structural differences on agriculture and	
		regulatory policies. In this regards, we are concerned by the	
		important gap related to animal welfare regulations in the EU	
		and in the US.	
		o When analyzing the sector of agriculture, the animal welfare	
		legislation existing in the EU and in the US –at federal level-	
		must be listed and compared.	
Jesus	Insurance	Insurance Europe would like to submits its views with regards to	Indeed Insurance has been selected as a
Cisneros	Europe	the on-going Trade Sustainability Impact Assessment (SIA).	separate category besides Financial
			Services. Please see table 4.5.
		Insurance Europe welcomes Ecorys' preliminary intention to	
		include insurance in the SIA. However, it our understanding that	
		rather than be part of a separate category insurance will be	
		incorporated with all other financial services. Instead, we believe	
		insurance should be looked at as a separate category. Indeed	

Name	Organisation	Main Comment	Ecorys response
		this was the approach taken by the High Level Working Group	
		on Jobs and Growth (HLWG) in March 2013 (attached) in their	
		impact assessment "Reducing Trans-Atlantic Barriers to Trade	
		, ,	
		and Investment" which was the precursor for the TTIP. This is	
		also the approach taken by the OECD for their Services in Trade	
		Restrictiveness Index (STRI, attached) following the recent	
		decision to expand the index to cover financial services.	
		·	
		We believe that the insurance industry should be looked at	
		separately as otherwise we are concerned that the important	
		social and economic role played by the insurance sector might	
		not receive the recognition it deserves in the TTIP negotiations.	
		(Re)insurance is an inherently international industry with	
		European and US companies together representing 61% of	
		global premium in insurance and more than 90% in reinsurance.	
		Insurers promote financial security by indemnifying risks faced	
		by individuals and businesses such as sickness, loss of life,	
		liability and property damage which are then pooled and actively	
		managed. Insurers also help to put a price on risk; hence	
		optimising the allocation of resources. In order to meet future	
		claims, and largely driven by our long term business model, the	
		insurance sector is a significant investor in safe and stable	
		assets. According to the IMF's April 2012 Global Financial	
		Stability Report at present the global insurance industry holds	
		US\$6.4 trillion worth of government securities, equal to 15 per	
		cent of all outstanding sovereign debt. In addition, insurers are	
		one of the world's largest institutional investors with more than	
		US\$ 26.8tn assets under management and provide capital and	
		funding to the broader economy through long-term investments	
		in large-scale projects (such as green technology, agriculture, oil	
		and gas).	
Guray	Transparency	However, TI would like Ecorys to further consider the following	Thank you for the input that will be very
Serbest	International	points in their Report, focusing on the EU side:	useful in the next part of the study.
		Separating corruption from lack of law enforcement as	The level on corruption that will be
		potential barriers, meaning that two different results will be	possible in this study (given the remit and
		obtained in the assessment of stakeholders.	the instructions) will be of qualitative
			nature. Such an interesting topic would
		2. Evaluate how TTIP, through its influence on anti-corruption	warrant a separate study of its own.
		policies, will have an impact on the informal economy, for	However, the sensitivities regarding
		example through a reduction of bribery of foreign officials or	corruption will be taken into account where
		reducing corruption in public procurement. The European	possible to place results of TTIP in
		Commission estimated the cost of corruption to be €120 billion.	perspective.
		3. Evaluate the revenue foregone between a TTIP containing	We welcome any specific information or
		anti-corruption provisions and a TTIP without anti-corruption	data that Transparency International might
		provisions, i.e. estimating the costs of corruption with TTIP and	have on the subject.
		compare it to the current situation.	

Name	Organisation	Main Comment	Ecorys response
		4. Estimate the impact of TTIP on preventing corruption in	
		Member States' customs procedures. There has been a lack of	
		monitoring by the Commission of the Member States' practices	
		in this regard.	
Aleksandr	EUROCARE	Eurocare would like to therefore highlight that the SIA has to	Thank you for the concrete input and
а		include a comprehensive health component. The impact on (i)	suggestions. Unfortunately the suggested
Kaczmare		economic (ii) social (iii) environmental dimensions are	member state disaggregation is not in the
k		important areas to address, nevertheless in its current form the	remit of this study and will not be
		report lacks comprehensive analysis of impact of TTIP on:	undertaken, unless evident from a
		- access to medicines	qualitative point of view.
		- access to health service	
		- impact on health systems	The other topics on the effect of health are
		- and last but not least impact on health of the EU citizens (as calculated in DALYs)	well noted, but will only be studied when significant effects from TTIP are expected
		Calculated III DAL 15)	and when in the focus of the original
		Given this into account Eurocare strongly believes that SIA	proposed methodology. The detailed
		should not solely focus on aggregate levels but look into impact	impacts on the mentioned health topics
		on various countries/ European regions.	are more likely to be covered by e.g. a
		, ,	sector study on chemicals (and pharma).
		What are the TTIP provisions that have the potential to impact	` ' '
		the government's ability to regulate for alcohol?	Your final question despite being very
			interesting is contained in the negotiations
			and is not possible for us to answer.
Distan	F	First of all the world like to stone that and dusting an CIA call.	The similar of the estada is estada esta
Pieter Depous	European Environmental	First of all, we would like to stress that conducting an SIA only after negotiations have well advanced and amid calls to speed	The timing of the study is outside our control, but will feed negotiations as they
Бероиз	Bureau	up the negotiating process is not good practice. This is the case	are ongoing.
	Duicau	for all trade negotiations but especially for TTIP which is, as the	are origonia.
		consultants correctly point out, a 'new style trade agreement',	The TSIA will not only consider the CEPR
		that goes far beyond a classic negotiation on tariffs. The	report, but also other overall economic
		outcome of such an SIA should be able to not only inform but	results as listed e.g. in Table 1.1. We
		also to have a decisive impact on the substance of the	should note however, that the CEPR
		negotiations including an option to introduce a pause and reflect	report is the most comprehensive
		moment or the option to discontinue the negotiations.	estimation of TTIP to date (see
		The EEB would therefore like to stress that the SIA should	introduction).
		consider all policy options including the option not to continue or	
		introduce a pause and reflect moment.	Regarding the third comment, the input is
			well noted and will be used during the
		Secondly, we do not consider it adequate to simply copy paste	analysis. The additional research
		the outcomes of the CPRE for the assessment of the economic	dimension on new governance is
		impacts of the trade agreement. One reason is that this CPRE	interesting but goes beyond the scope of
		study has failed to make any distinction between Non Tariff	the contract and the study to include.
		Barriers in respect of the public policy objectives they seek to	
		address nor taken into account the economic impact that the	As stipulated in the contract, there will be
		removal of such NTB will have on achieving these objectives.	no formal consultation round at the interim
		Furthermore we note a mismatch between the focus of the initial impact assessment on the motor vehicles, insurance and	stage, but we welcome feedback throughout the study in all other ways
		electronic equipment industries and the fact that the negotiations	explained. By means of this log, we
		are covering much broader sections of the economy, including	respond to the submissions that are
	I	are severing much product sections of the economy, including	ויסטיים נס נווס שטווווסטוטווס נוומנ מוכ



Name	Organisation	Main Comment	Ecorys response
		sectors that cover politically highly controversial issues such as	received. In case you would like more
		chemicals, agriculture and food safety.	clarification or argumentation, please do
		The EEB therefore considers it essential that the SIA will not	not hesitate to contact us.
		simply continue to use the figures from previous impact	
		assessments and studies as a given but will review these and	
		expand the scope of this economic impact assessment to	
		consider costs of removing NTB that currently achieve societal	
		objectives such as a healthy environment.	
		, ,	
		Thirdly, as regards the assessment of the environmental impacts	
		of TTIP we would like to stress that the existence of international	
		agreements and treaty's on a certain issue says next to nothing	
		about whether a trade agreement will have a negative impact or	
		not in this area, given that the impact of regulatory convergences	
		takes place at a completely different level of governance which	
		has however much more direct impacts to the level of protection.	
		When assessing the impact in a given number of case studies,	
		we would like to stress that what matters is not whether a given	
		industry or stakeholder say's they're not wishing to lower	
		standards but that their actual policy papers (both published and	
		leaked versions) are taken as a basis to decide whether they are	
		in fact asking for lower standards or not. Finally we would like to	
		insist that apart from looking at a number of case studies,	
		another important and horizontal effect that needs to be taken	
		into account is the impact that a completely new governance and	
		consultation system around regulatory cooperation will have on	
		the speed with which pressing environmental problems will be	
		resolved in the future through decisive and effective regulatory	
		action.	
		As regards ISDS, we would like to stress that the impact	
		assessment should first of all assess the impact of the ISDS as	
		its currently mostly commonly used in trade and investment	
		agreements and not a theoretical 'improved version' which to	
		date does not exist anywhere and for which there is no	
		guarantee that it will actually make it into the final agreement.	
		Finally as regards the procedure of the SIA process, we would	
		appreciate to received feedback on what has been done with	
		input provided, arguments given in case feedback is not taken	
		up and to include a consultation round not only on the draft final	
		report but also on the draft interim report.	
Andrea	German	The GDV is in absolute agreement with the views expressed to	Indeed the final sector selection takes
Lode	Insurance	you by Insurance Europe, that the insurance industry should be	such issues into account and the
	Association	dealt with separately and not in a combined category of financial	Insurance sector has remained as a
		services. This is our view due to the following reasons:	separate category to be studied.
		In this regard, we welcome that the Draft Inception Report	Thank you very much for the information,
		acknowledges concerns expressed by stakeholders that TTIP	which will be most useful in the next
	Brussels	may provide pressure on the dialogue between the social	section of the study.
Per	Office of the	partners and also may lead to a potential 'race to the bottom'	
Hilmersso	Swedish	(page 29). We fully support that the social impact assessment	In the next following part of the study we
n	Trade Unions	should include an analysis of the likelihood of such a	would like to ask for your cooperation to

Name	Organisation	Main Comment	Ecorys response
		development and look at what alternatives there are. This impact	identify the most relevant information to
		assessment should however not only include a case study on	aid in the analytical potential to address
		employment protection legislation, but also on the potential	your comments.
		impacts on occupational health and safety and on social	
		dialogue as such.	The suggested focus of the sector
		-	analyses on public services has not been
			selected for in-depth assessment (see
		Related to this, and to the section on the analysis of Human	chapter 4).
		Rights (page 30), we would want TSIA to include an assessment	
		on collective trade union rights, such as freedom of association,	
		the right to collective bargaining and the right to take industrial action.	
		Regarding the specific approach to the sector analyses (Chapter	
		4), we strongly believe that TSIA should include an impact	
		assessment on services in the public sector ("public services"),	
		such as education and healthcare. There are some concerns	
		that TTIP might, directly or indirectly, lead to liberalisation of	
		such services against the wish of the democratically responsible	
		institutions. Moreover, given the experience we had with the	
		Services Directive, as presented by the European Commission	
		in 2004 (including the "country-of-origin-principle"), there should	
		be an analysis of potential impacts on the EU and national	
		markets of services regarding rules on protection of workers in	
		European and national laws, regulations and collective	
		agreements, and on fundamental trade union rights.	
		Lastly, we would like to reiterate the need to include	
		occupational health and safety laws and standards in the social	
		impact assessment. Health and safety is only mentioned in	
		relation to consumers (page 58-59), but the health and safety at	
		work is also very important. These concerns have also been	
		expressed by stakeholders, especially in the construction and	
		personal services sectors. Moreover, the draft report mentions	
		(page 58) that "particular attention will be paid to the more	
		'intangible' impacts on health and consumer welfare that relate	
		to approximation of standards or regulation." Again, also health	
		and safety at work should be included as approximation of	
		regulations or standards (cf. the European standardisation	
		policy) have potential impact in this field.	
Marie	Comité	The European sugar industry has serious concerns because the	Unfortunately disaggregation on a MS
Christine	Européen des	Trade and Sustainability Impact Assessment "as it stands now"	level is not in the remit of this study.
Ribera	Fabricants de	does not explicitly address the differences between in and	Nevertheless we invite you to facilitate us
	Sucre	competitive disadvantages of internal market regimes. For sugar,	with any information that we will consider
		it is of central importance to analyse the internal market regimes	and could aid in more detailed analysis of
		in the EU and in the US in order to be able to fully assess the	the specific impacts of TTIP. If the
		impact of any free trade agreement for the respective sugar	subsector on sugar will be selected, this
		industries.	information could prove useful to the
			analysis.
Emilie	Association	Une libéralisation des importations de maïs doux en Europe	Merci pour l'information. Il sera vraiment
	-		•

Name	Organisation	Main Comment	Ecorys response
Lafauris	Europeene	entraînerait, selon ces estimations, des	important pour le prochaine etape de
	des	conséquences majeures en termes d'emplois. En effet, l'impact	l'etude.
	Transformateu	estimé sur le nombre d'emplois dans	
	rs de Mais	la filière maïs doux serait une diminution moyenne de 13% du	
	Doux	nombre d'emplois (directs et	
		indirects).	
Nicolai	Vienna	Studies which are taken as a basis for the SIA contain serious	In the instructions to the study we have
Soukup	Chamber of	flaws and do not provide a solid foundation for an assessment of	been asked to not only consider and
	Labour	potential impacts of the TTIP on sustainable development. See	review the CEPR study, but also other
		overview paper:	sources, that you will find in table 1.1. and
		(http://www.akeuropa.eu/_includes/mods/akeu/docs/main_report	throughout the study where appropriate.
		_en_325.pdf) Definition of non-tariff barriers (NTBs) or non-tariff	However, it should be noted the CEPR
		measures (NTMs) is in many studies very vague. The mentioned	work is the most comprehensive on TTIP
		economic studies on TTIP neglect the social costs which may	to date. Costs to specific NTBs or
		result from regulatory change. The economic studies on the	regulatory cooperation will be looked into
		effects of TTIP mostly ignore or downplay macroeconomic	in the in-depth sector analyses, which
		adjustment costs. Available experience with CGE models of	have been selected on the basis of
		trade negotiations suggests that the validity of their results	stakeholder input also.
		heavily depends on the availability of reliable and robust data	
		which is often not fulfilled. "the likelihood that standards on	Unfortunately the timing has also been
		employment protection legislation are lowered in a selection of	predetermined to the study, but the study
		EU Member States" (Ecorys 2014: 29). This research is	will feed the negotiations as they are still
		supposed to be carried out using interviews and desk research.	ongoing (and unlikely to finish at the end of
		However, it remains unclear as to how exactly this research will	the year).
		be pursued. Given the purpose of a Sustainability Impact	
		Assessment, it seems questionable whether the proposed	We are working hard to address such
		selection of sectors for detailed analysis of which the vast	imbalance. We also welcome the
		majority has been expected to benefit from TTIP will lead to	proactivity of all stakeholders which at
		unbiased results of sectoral impacts on sustainability.	times is more present in some rather than
		Sustainability Impact Assessment should have been produced	others. Our efforts are on-going to
		before the adoption of the EU's negotiation mandate.	incorporate a balanced stakeholder
		* the research process should be based on a truly balanced	environment and therefore welcome any
		consultation process which is key for ensuring democratic	recommendations on additional
		representativeness of the Trade SIA consultation process. Type	stakeholders to approach.
		of stakeholders is out of balance, most stakeholders lack	
		sufficient information of the negotiation topics as they do not	The study focuses on significant
		have access to the negotiation documents. * the short	incremental effects on TTIP in terms of
		reference to ISDS in the draft inception report is clearly	economic, social and environmental
		insufficient in order to meaningfully examine the effects of	effects, with a focus on particular sectors.
		investment protection provisions and ISDS for policy space in	
		order to regulate in the public interest and for public budgets.	Referring to the potential inclusion of a full-
		* The current draft inception report includes references to	fledged ISDS analysis in the study, it
		consumers in relation to expected impacts on price levels and in	should be noted that the scope of the
		the section on environmental impacts. However, the wide variety	study is too narrow to include a full
		of potential negative effects on consumer protection due to	analysis (and also very complex to due to
		regulatory convergence in TTIP needs to be addressed in a	the nature of the provision in the
		systematic way.	agreement). However, elements of it will
			be included in the environmental analysis
			(as mentioned in the inception report).
Sylvain	CEEV	Submitted a paper stating that: TTIP can therefore afford to	Thank you for your input and it has been

Name	Organisation	Main Comment	Ecorys response
Naulin	Central	contribute to the development of a mass market for quality wine, and to the wide dissemination of a culture of wine in a market traditionally more oriented towards other alcoholic beverages. TTIP can allow the development of these exports and contribute to expand the range of EU wines exported to the USA. Submitted a paper stating that: Energy and Energy Security	duly taken into consideration. In the end "agriculture & processed food – with a maximum of 6-7 subsectors therein" has been selected as a sector for which closer analysis will be conducted. In case the topics mentioned are covered by this focus, the input will be taken into consideration in the sector analysis also. Energy issues will form the background of
Przyborow	Europe Energy Partners	Analysis should have a greater focus. While energy issues impact is mentioned in practically all original methodology areas, such dispersed approach does not allow to properly reflect its role and currently growing importance for transatlantic trade and investment partnership. The suggested methodology approach may not give us a comprehensive enough view of possible impact of TTIP implementation on EU economies.	description of the environment and will also potentially play a role in the competitiveness analysis of certain sectors. In the focused sectors incremental effects caused directly by TTIP will be analysed, and thus the input might prove useful in (some) sector analyses.
Myriam Vander Stichele	SOMO	* avoid the flaws of researching particular services sectors in previous TSIAs. Not only trade and investment (mode 3) liberalization of a service sector should be looked at. Also the impact of the different rules/articles that are part of the trade agreement on services need to be taken into account.* fully take into account the impact of the 'regulatory cooperation framework', in general and in particular sectors, which are a substantial part of the negotiations. * ISDS mechanism, for instance its resulting legal uncertainty, regulatory chill, regulatory race to the bottom, and costs to the public purse following the outcome of the dispute settlements. * The ToR continues to have a major flaw which undermines the credibility of the recommendations resulting from the TSIA exercise: the study cannot suggest that certain sector liberalization, and certain rules or parts of the agreement to be abandoned altogether because of their negative impact. The study can only address the negative impacts through flanking measures and policy recommendations. * stakeholder representation is unbalanced.	The study focuses on significant incremental effects on TTIP in terms of economic, social and environmental effects, with a focus on particular sectors. Concerning ISDS, a full-fledged analysis on the likely effects is complex and warrants a study by itself. However, certain elements will be included as explained in the inception report. The study is unfortunately bound by the ToR. We are working hard to address the imbalance for stakeholders. Having said that, such balance also requires the proactivity of all stakeholders which at times is more present in some rather than others. Our efforts are on-going to incorporate a balances sector of the stakeholder environment and therefore welcome any recommendations on additional stakeholders to approach.
Vanya Vulperhors t	OCEANA	Submitted a paper stating that: TTIP should be as ambitious as possible, the TTIP should not be a race to the bottom; there should be no roll back on the European social or environment laws nor should social and environmental standards be lowered or weakened. * the EU and the United States to support the sustainable use of marine resources by improving compliance with the obligations of both domestic and international management programs and to improve fisheries management through the TTIP. * Consider fisheries as an economic activity as	Thank you for the information and raising the issues. The sector specific analysis will take into account significant effects due to TTIP on the agricultural and processed foods sector (6-7 subsectors max), while also considering the value chain. Such analysis and selection is still to be done, but if



Name	Organisation	Main Comment	Ecorys response
		well, and include it in your quantitative analysis of economic	fisheries do fall under such criteria, than
		impacts of the TTIP agreement. * Do fisheries products fall under	they will be considered. Some of the
		processed foods? If yes what kind of fisheries products and what	elements mentioned might fall under the
		definition for processed is used?	maritime transport sector analysis that has
			been selected.
Linda		Here's is the report commissioned by the GUE group	Thank you for the information and we will
Kauchner		I note that one of the 4 reports critiqued within it is that carried	duly take it into consideration.
		out by ECORYS	
		The costs that this report considers includes the unquantified,	
		but very real, costs to public welfare, as welll as quantified costs	
		e.g. in relation to employment displacement.	
		If you are taking existing work into account then logically that will	
		include these aspects of the report that I'm attaching.	

118



P.O. Box 4175 3006 AD Rotterdam The Netherlands

Watermanweg 44 3067 GG Rotterdam The Netherlands

T +31 (0)10 453 88 00 F +31 (0)10 453 07 68 E netherlands@ecorys.com

W www.ecorys.nl

Sound analysis, inspiring ideas